# HAZARDOUS MATERIALS SURVEY AND 2023 REASSESSMENT 104 HENDERSON AVENUE, OTTAWA, ON



Project No.: Z2021102HZ/ CCC-230252-00

Prepared for:

University of Ottawa

Prepared by:

McIntosh Perry Limited (MPL)

MPL Contact:

John Tufts, Project Manager

Hazardous Materials / Environmental Health & Safety

T: 613-836-2184 E: j.tufts@mcintoshperry.com

Date:

X date, 2023

# **TABLE OF CONTENTS**

REA	SSESSME	NT SURVEY 2023	l
EXE(	CUTIVE S	UMMARY	. II
1.0	INTRO	DUCTION	. 1
2.0		ERTY DESCRIPTION	
3.0		NGS & RECOMMENDATIONS	
		Substances	
3.	J	estos	
	3.1.1	Fireproofing	
	3.1.2	Mechanical Pipe Insulation	
	3.1.3	Flexible Duct Connector	
	3.1.4	Heat Shield or Heat Shield Insulation	
	3.1.5	Texture Finishes	
	3.1.6	Plaster	
	3.1.7	Grey Sheeting	. 5
	3.1.8	Drywall Joint Compound	
	3.1.9	Ceiling Tiles	. 6
	3.1.10	Vinyl Floor Tiles	. 6
	3.1.11	Vinyl Sheet Flooring	. 6
	3.1.12	Parquet Flooring	. 7
	3.1.13	Brick Mortar	. 7
	3.1.14	Concrete Block Mortar	. 7
	3.1.15	Ceramic Wall / Floor Tile Grout	. 7
	3.1.16	Transite (Asbestos Cement)	. 7
	3.1.17	Caulking	. 7
	3.1.18	Cementitious Coating	. 7
	3.1.19	Glazing	. 7
	3.1.20	Fire Doors	. 7
	3.1.21	Roofing Material	. 7

3.2	Lea	d	9
3.	2.1	Paint Finishes	9
3.	2.2	Battery Packs	10
3.3	Me	rcury	11
3.	3.1	Thermostat Switches	11
3.	3.2	Fluorescent Light Tubes	11
3.	3.3	Pressure Gauges and Float Switches	11
3.4	Silio	ca	11
Othe	er Hazo	ardous Materials	12
3.5	Pol	ychlorinated Biphenyls (PCBs)	12
3.	5.1	Light Ballasts	12
3.	5.2	Transformers	12
3.6	Ozo	one Depleting-Substances (ODSs) and Other Halocarbon	12
3.7	Rac	lioactive Materials	13
3.8	Und	derground and Above Ground Storage Tanks (USTs and ASTs)	13
3.9	Мо	uld	14
3.	9.1	Mould	14
3.	9.2	Water Damage	14
4.0	GENE	RAL CONSIDERATIONS AND LIMITATIONS	15

Appendix A – Regulatory Requirements

Appendix B – Survey Methodology & Background Information

Appendix C – Laboratory Certificate of Analysis

Appendix D—Site Photographs

Appendix E – Asbestos Containing Materials Checklist

Appendix F – Hazardous Materials Checklist

Appendix G – Site Sampling & Location Plans

# **REASSESSMENT SURVEY 2023**

This building is unoccupied and has been since the previous reassessment in 2022. There are no changes to the quantity, condition or location of any previously identified Hazardous Building Materials, including asbestos.

# **EXECUTIVE SUMMARY**

McIntosh Perry Limited **(MPL)** was retained by the University of Ottawa to complete a Hazardous Materials Survey for the residence building located at 104 Henderson Avenue, Ottawa, Ontario. The survey was conducted on August 24<sup>th</sup>, 2020. **The Reassessment Survey was conducted on x date, 2023.** 

The purpose of the survey was to determine the presence of building materials containing Designated Substances and other hazardous materials, as defined under the Ontario Occupational Health and Safety Act. Designated Substances are eleven chemical agents prescribed under Ontario Regulation 490/09. In addition, a visual assessment was conducted for the presence of polychlorinated biphenyls (PCBs), radioactive materials, ozone depleting-substances (ODSs), other halocarbons and mould.

Based on the assessment conducted by MPL, the following asbestos-containing materials (ACMs) were identified or suspected to be present in the building:

**Material Description** Friable? Location **Type of Asbestos Plaster** Friable Throughout Building Chrysotile Paper Duct Insulation Friable Specific Areas Only Chrysotile Ceramic Wall/ Floor Tile Grout **Throughout Building** Suspected **Roofing Materials** Roof Suspected

**Table A: Summary of Asbestos-Containing Materials Identified** 

Note: Please refer to the complete report for specific details and recommendations.

All repairs or removal of ACMs must be conducted according to Ontario Regulation 278/05, Regulation respecting Asbestos on Construction Projects and in Buildings and Repair Operations - made under the Occupational Health and Safety Act. Asbestos-containing waste must also be handled and disposed of according to Ontario Regulation 347/90 as amended – made under the Environmental Protection Act. Any suspect building materials encountered that were not assessed as part of this survey should be assumed to contain asbestos until proven otherwise by analytical testing;

Sub-trades working with or in close proximity to ACMs should be informed of their presence;

Given that ACMs have been identified and will likely remain in place, an Asbestos Management Plan is required, and an ACMs inventory must be kept on site. All ACMs must be routinely inspected to ensure no damage has occurred, and the inventory must be updated once in each 12-month period and as may be required based on expected changing site conditions, abatement and/or renovation activities.

Based on the assessment conducted by MPL, the following Designated Substances and Hazardous Materials were identified or suspected to be present in the building:

Table B: Summary of Designated Substances & Hazardous Materials Identified

Material Description	Location
Lead Paint	Throughout Building
Mercury Vapour	Specific Equipment
Silica	Throughout Building
PCBs	Specific Equipment
Ozone Depleting-substances	Specific Equipment
Radioactive Materials	Specific Equipment
Mould/Water Damaged Materials	Throughout Building

Note: Please refer to the complete report for specific details and recommendations.

Designated Substances area regulated under Ontario Regulation 490/09 — Designated Substances, made under the Ontario Health and Safety Act, which applies to controlling designated substances in the workplace.

In addition to Ontario Regulation 490/09, the following guidelines must also be adhered to when conducting work activities that involve disturbance of the materials mentioned above:

- Guideline: Lead on Construction Projects, issued April 2011 by the Occupational Health and Safety branch of the Ministry of Labour
- Guideline: Silica on Construction Projects issued April 2011 by the Occupational Health and Safety branch of the Ministry of Labour.
- Environmental Abatement Council of Canada (EACC) Lead Abatement Guidelines.

Prior to any renovations or demolition activities within the building, designated substances and hazardous materials must be decommissioned by a licensed contractor such that they are contained and not released to the environment during decommissioning as per O. Reg. 347/09- made under the Environmental Protection Act.

Any suspect building materials encountered that were not assessed as part of this survey should be assumed to contain designated substances until proven otherwise by analytical testing.

This report should be made available to contractors tendering on any renovation or demolition work. In turn, all contractors requesting tenders from subcontractors shall furnish this report to subcontractors.

This executive summary is not to be used alone. This report should be reviewed in its entirety.

McINTOSH PERRY iii

# McINTOSH PERRY

X date, 2023

**University of Ottawa** 

141 Louis-Pasteur Private Ottawa, Ontario K1N 1E3

Attention: Martine Bergeron, Senior Specialist, Occupational Health and Safety

Re: 104 Henderson Avenue, Ottawa, Ontario

Hazardous Materials Survey and 2023 Reassessment

McIntosh Perry Limited Reference No. Z2021102HZ/ CCC-230252-00

# 1.0 INTRODUCTION

In accordance with your instructions, McIntosh Perry Limited (MPL) carried out a Hazardous Materials Survey at the residence building located at 104 Henderson Avenue, Ottawa, Ontario. The site is situated on the east side of King Edward Avenue between Osgoode Street and Somerset Street East. The survey of the building was conducted on August 24<sup>th</sup>, 2020. **The Reassessment Survey was conducted on x date, 2023.** 

via email: martine.bergeron@uottawa.ca

The purpose of the survey was to determine the presence of building materials containing Designated Substances and other hazardous materials, as defined under the Ontario Occupational Health and Safety Act. Designated Substances are eleven chemical agents prescribed under Ontario Regulation 490/09. In addition, a visual assessment was conducted for the presence of polychlorinated biphenyls (PCBs), radioactive materials, ozone depleting-substances (ODSs), other halocarbons and mould.

MPL completed the following,

- Visual review of the building to identify materials which could contain Designated Substances and hazardous materials;
- Bulk sampling and analysis of building materials suspected of containing asbestos (if required);
- Bulk sampling and analysis of representative paints and finishes suspected of containing lead (if required);
- Review of previously completed Hazardous Materials Survey(s) and historical building record(s); and,
- Recommendations for appropriate action where required.

# 2.0 PROPERTY DESCRIPTION

The subject building is a three-storey residential building. The building was constructed in 1920 and covered approximately 2,206 square feet. The subject building was observed to be constructed with a poured concrete and stone masonry foundation, wood frame construction with brick cladding and asphalt shingle roof. The interior walls were plaster, ceramic tiles, drywall or brick. Throughout the subject building, ceilings were observed to be either plaster, drywall, or suspended ceiling tiles. The floors were generally a combination of hardwood, laminate, Vinyl Sheet Flooring, vinyl floor tiles or concrete.

# 3.0 FINDINGS & RECOMMENDATIONS

# **Designated Substances**

#### 3.1 Asbestos

#### **Findings**

A total of forty-six (46) bulk samples were collected during the survey and sent to an accredited laboratory for analysis. A summary of potential asbestos-containing samples collected along with the sample location, type and friability are presented in Table 1.

The Laboratory Certificates of Analysis for asbestos are included in Appendix C.

<u>Table 1:</u>
Asbestos Laboratory Results

Sample ID	Location	Material	Type and Content	Friability
DC 1 1	Room B4	VSF (Red, White, and Grey Mix)	None Detected	N/A
BS 1.1	KOOIII B4	Mastic (Tan)	None Detected	N/A
BS 1.2	Room B4	VSF (Red, White, and Grey Mix)	None Detected	N/A
D3 1.2	KOOIII 64	Mastic (Tan)	None Detected	N/A
BS 1.3	Room B4	VSF (Red, White, and Grey Mix)	None Detected	N/A
D3 1.3		Mastic (Tan)	None Detected	N/A
BS 2.1	Room B0 - Stairs	Skim Coat (White)	None Detected	N/A
	2.2 Room B0 - Stairs	Skim Coat (Grey/Beige)	None Detected	N/A
BS 2.2		Texture (White)	None Detected	N/A
		Caulk (White)	None Detected	N/A
BS 2.3	Room B0 - Stairs	Skim Coat (Grey/Beige)	None Detected	N/A
BS 3.1	Room B2	Skim Coat (White)	None Detected	N/A
BS 3.2	Room B2	Skim Coat (White)	None Detected	N/A
BS 3.3	Room B2	Skim Coat (White)	None Detected	N/A

Sample ID	Location	Material	Type and Content	Friability
DC // 1	Naterial   North   Naterial   Nater	None Detected	N/A	
BS 4.1	KOOIII BU	Mastic (Black)	None Detected	N/A
DC 4.2	VFT (12"x12"-Grey w/ Grey Marks)		None Detected	N/A
B3 4.2	Mastic (Black) None D		None Detected	N/A
DC 4.2	Daam DO	VFT (12"x12"-Grey w/ Grey Marks)	None Detected	N/A
BS 4.3 Room BO		Mastic (Black)	None Detected	N/A
BS 5.1	Room B3	Mortar (Brown/Tan)	None Detected	N/A
BS 5.2	Room B3	Mortar (Brown/Tan)	None Detected	N/A
BS 5.3	Room B3	Mortar (Brown/Tan)	None Detected	N/A
BS 6.1	Room 104		None Detected	N/A
		Mastic (Black)	None Detected	N/A
BS 6.2	Room 104		None Detected	N/A
		Mastic (Black)	None Detected	N/A
BS 6.3	Room 104		None Detected	N/A
		Mastic (Black) None Detected VFT (12"x12"-Grey w/ Grey Marks) None Detected Mastic (Black) None Detected VFT (12"x12"-Grey w/ Grey Marks) None Detected Mastic (Black) None Detected Mortar (Brown/Tan) None Detected WFT (12"x12"-Green w/ Green and White Marks) None Detected VFT (12"x12"-Green w/ Green and White Marks) None Detected VFT (12"x12"-Green w/ Green and White Marks) None Detected VFT (12"x12"-Green w/ Green and White Marks) None Detected VFT (12"x12"-Green w/ Green and White Marks) None Detected VFT (12"x12"-Grey w/ White and Brown Marks) None Detected Leveler (White) None Detected VFT (12"x12"-Grey w/ White and Brown Marks) None Detected Mastic (Black) None Detected VFT (12"x12"-Grey w/ White and Brown Marks) None Detected Plaster None Detected Plaster Stop Positive- Not Analyzed Plaster Stop Positive- Not Analyzed	N/A	
DC 7.1	Daam 101	VFT (12"x12"-Grey w/ White and Brown Marks)	None Detected	N/A
BS 7.1	K00m 101	Leveler (White)	None Detected	N/A
		VFT (12"x12"-Grey w/ White and Brown Marks)	None Detected	N/A
BS 7.2	Room 101	Leveler (White)	None Detected	N/A
		Room 101  Room 101  VFT (12"x12"-Grey w/ White and Brown Marks) No. Leveler (White) No.  VFT (12"x12"-Grey w/ White and Brown Marks) No.  Leveler (White) No.  Mastic (Black) No.	None Detected	N/A
BS 7.3	Room 101	VFT (12"x12"-Grey w/ White and Brown Marks)	None Detected	N/A
BS 8.1	Room 105	Plaster	None Detected	N/A
BS 8.2	Room 105	Plaster	2% Chrysotile	Friable
BS 8.3	Room 105	Plaster	•	Friable
BS 8.4	Room 204	Plaster	•	Friable
BS 8.5	Room 207	Plaster	•	Friable
BS 8.6	Room 201	Plaster	-	Friable
BS 8.7	Room 302	Plaster	Stop Positive- Not Analyzed	Friable
BS 9.1	Room 302	VSF (Brown and White)	None Detected	N/A

Sample Location		i   Location   Material		Friability
		Mastic (Tan)	None Detected	N/A
BS 9.2	Room 302	VSF (Brown and White)	None Detected	N/A
D3 9.2	ROOM 502	Mastic (Tan)	None Detected	N/A
BS 9.3	Room 302	VSF (Brown and White)	None Detected	N/A
63 3.3	KOOIII 302	Mastic (Tan)	None Detected	N/A
BS 10.1	Room 204	Wallpaper (Brown)	None Detected	N/A
BS 10.2	Room 204	Wallpaper (Brown)	None Detected	N/A
BS 10.3	Room 204	Wallpaper (Brown)	None Detected	N/A
BS 11.1	Room 301A	Wallpaper (Brown/White)	None Detected	N/A
BS 11.2	Room 301A	Wallpaper (Brown/White)	None Detected	N/A
BS 11.3	Room 301A	Wallpaper (Brown/White)	None Detected	N/A
BS 12.1	Room 103	Drywall Joint Compound	None Detected	N/A
BS 12.2	Room 101	Drywall Joint Compound	None Detected	N/A
BS 12.3	Room 101	Drywall Joint Compound	None Detected	N/A
BS 13.1 Room 104 SCT (2		SCT (2'x4' – Gray/White – Pinholes w/ Small Fissures)	None Detected	N/A
BS 13.2	Room 104	SCT (2'x4' – Gray/White – Pinholes w/ Small Fissures)	None Detected	N/A
BS 13.3	Room 104	SCT (2'x4' – Gray/White – Pinholes w/ Small Fissures)	None Detected	N/A
BS 14.1	Room 101A	SCT (2'x4' – Gray/White – Pinholes w/ Large Fissures)	None Detected	N/A
BS 14.2	SCT (2'x4' – Grav/White – Pinholes w/ Large		None Detected	N/A
BS 14.3	Room 101A	SCT (2'x4' – Gray/White – Pinholes w/ Large Fissures)	None Detected	N/A

N/A – Not Applicable;

Please refer to Appendix E – Asbestos-Containing Materials Checklist for material conditions, quantities (where applicable), and recommended actions.

The following building materials (if present) were investigated for asbestos content:

# 3.1.1 Fireproofing

No fireproofing was observed throughout the subject building.

VFT – Vinyl Floor Tiles;

VSF – Vinyl Sheet Flooring;

SCT- Suspended Ceiling Tiles;

Stop Positive – Material considered to be asbestos-containing as per O. Reg. 278/05.

#### 3.1.2 Mechanical Pipe Insulation

#### 3.1.2.1 Mechanical Pipe Straight Insulation

No mechanical pipe straight insulation was observed throughout the subject building.

#### 3.1.2.2 Mechanical Piping Elbows/Fittings Insulation

No mechanical pipe elbows/fittings insulation was observed throughout the subject building.

#### 3.1.2.3 Mechanical Piping Hangers Insulation

No mechanical pipe hanger insulation was observed throughout the subject building.

#### 3.1.2.4 HVAC Duct Insulation

Previously identified paper duct insulation was observed throughout the basement of the subject building. This material was found to **contain 40% Chrysotile asbestos**. This material is considered to be friable and observed to be in good condition.

#### 3.1.2.5 Other Mechanical Insulation

No other mechanical insulation was observed throughout the subject building.

#### 3.1.3 Flexible Duct Connector

No flexible duct connectors were observed throughout the subject building.

#### 3.1.4 Heat Shield or Heat Shield Insulation

No heat shield insulation was observed throughout the subject building.

#### 3.1.5 Texture Finishes

A skim coat was observed in the mechanical room and near the stairs throughout the basement of the subject building. The laboratory analytical results indicate that this material does not contain asbestos.

#### 3.1.6 Plaster

Ceiling/Wall plaster was observed throughout the building. The laboratory analytical results of plaster samples collected indicate that this material **contains 2% Chrysotile asbestos.** Since plaster is a homogeneous material, all areas must be treated as asbestos-containing unless additional bulk sampling and analysis until proven otherwise. This material is considered friable and was observed to be in good and poor condition.

#### 3.1.7 Grey Sheeting

No grey sheeting was observed throughout the subject building.

#### 3.1.8 Drywall Joint Compound

A drywall joint compound was observed throughout the subject building. The laboratory analytical results of the drywall joint compound samples collected indicate that this material does not contain asbestos.

# 3.1.9 Ceiling Tiles

Several different types of ceiling tiles were observed and sampled throughout the subject building as follows:

- Suspended ceiling tiles (2'x4' Gray/White Pinholes with Small Fissures) were observed throughout
  the living room on the 1<sup>st</sup> floor (Room 104) of the subject building. The laboratory analytical results of
  ceiling tile samples collected indicate that this material does not contain asbestos.
- Suspended ceiling tiles (2'x4' Gray/White Pinholes with Large Fissures) were observed throughout the hallway on the 1st floor (Room 101A) of the subject building. The laboratory analytical results of ceiling tile samples collected indicate that this material does not contain asbestos.

#### 3.1.10 Vinyl Floor Tiles

Several different types of vinyl floor tiles were observed and sampled throughout the subject building as follows:

- Vinyl floor tiles (12"x12"-Grey w/ Grey Marks) were observed throughout the basement hallway (Room B0) of the subject building. The laboratory analytical results of vinyl floor tile samples collected indicate that this material does not contain asbestos. The associated mastic (Black) does not contain asbestos.
- Vinyl floor tiles (12"x12"-Green w/ Green and White Marks) were observed throughout the living room on the 1st floor (Room 104) of the subject building. The laboratory analytical results of the vinyl floor tile samples collected indicate that this material does not contain asbestos. The associated mastic (Black) does not contain asbestos.
- Vinyl floor tiles (12"x12"-Grey w/ White and Brown Marks) were observed throughout the entrance on the 1<sup>st</sup> floor (Room 101) of the subject building. The laboratory analytical results of the vinyl floor tile samples collected indicate that this material does not contain asbestos. The associated mastic (Black) does not contain asbestos. The associated leveller (White) does not contain asbestos.

#### 3.1.11 Vinyl Sheet Flooring

Several different types of Vinyl Sheet Flooring were observed and sampled throughout the subject building as follows:

 Vinyl Sheet Flooring (Red, White and Gray Mix) were observed throughout the subject building's bathroom and basement (Room B4). The laboratory analytical results of the samples collected indicate that this material does not contain asbestos. The associated mastic (Tan) was also determined not to contain asbestos.

• Vinyl Sheet Flooring (Brown and White) was observed in Room B on the subject building's 3rd floor (Room 302). The laboratory analytical results of the samples collected indicate that this material does not contain asbestos. The associated mastic (Tan) was also determined not to contain asbestos.

#### 3.1.12 Parquet Flooring

No parquet flooring was observed throughout the subject building.

#### 3.1.13 Brick Mortar

Brick mortar was observed throughout the mechanical room throughout the basement of the subject building. The laboratory analytical results of the brick mortar samples collected indicate that this material does not contain asbestos.

#### 3.1.14 Concrete Block Mortar

No concrete block mortar was observed throughout the subject building.

#### 3.1.15 Ceramic Wall / Floor Tile Grout

To avoid damage and compromising the structure's integrity, no bulk samples of the ceramic wall/floor tile were collected. Prior to renovation/demolition, brick mortar should be examined and tested for asbestos content. Ceramic wall/floor tile grout should therefore be considered to contain asbestos until bulk samples and analysis until proven otherwise.

#### 3.1.16 Transite (Asbestos Cement)

No transite materials were observed throughout the subject building.

#### 3.1.17 Caulking

No caulking materials were observed throughout the subject building.

#### 3.1.18 Cementitious Coating

No cementitious coating finishes were observed throughout the subject building.

# 3.1.19 Glazing

No glazing materials suspected of containing asbestos were observed throughout the subject building.

#### 3.1.20 Fire Doors

No fire doors were observed throughout the subject building.

#### 3.1.21 Roofing Material

To avoid damage and compromising the integrity of the roofing material, no bulk samples of the roofing materials were collected. Prior to removal and/or replacement, roofing materials should be examined and

tested for asbestos content. Roofing materials should be considered to contain asbestos until bulk samples and analysis until proven otherwise.

#### **Recommendations**

- Asbestos-containing materials identified to be in poor condition must be repaired/removed immediately, following Type 1/2/3 asbestos abatement work procedures as detailed in O. Reg. 278/05 and disposed of as asbestos waste under O. Reg. 347;
- Materials identified to contain asbestos that are in good condition and do not pose a risk to workers or
  occupants can be managed in place. Prior to renovation/demolition activities that may disturb the
  ACMs, these materials must be removed following appropriate Type 1/2/3 asbestos abatement work
  procedures as detailed in O. Reg. 278/05 and disposed of as asbestos waste under O. Reg. 347;
- Please refer to Appendix E Asbestos-Containing Materials Checklist for material conditions, quantities (where applicable), and recommended actions;
- Prior to renovation/demolition of materials which are assumed to be asbestos-containing (suspect materials which were not sampled, i.e., roofing materials, ceramic wall/floor tile grout), these materials must either be tested for asbestos content or removed following appropriate asbestos abatement work procedures (Type 1/2/3) as detailed in O. Reg. 278/05 and disposed of as asbestos waste under O. Reg. 347;
- All repairs or removal of ACMs must be conducted according to Ontario Regulation 278/05, Regulation respecting Asbestos on Construction Projects and in Buildings and Repair Operations made under the Occupational Health and Safety Act. Asbestos-containing waste must also be handled and disposed of according to Ontario Regulation 347/90 as amended made under the Environmental Protection Act. Any suspect building materials encountered that were not assessed as part of this survey should be assumed to contain asbestos until proven otherwise by analytical testing;
- Sub-trades working with or in close proximity to ACMs should be informed of their presence; and
- Given that ACMs have been identified and will likely remain in place, an Asbestos Management Plan is
  required, and an inventory of ACMs must be kept on site. All ACMs must be routinely inspected to
  ensure no damage has occurred, and the inventory must be updated once in each 12-month period
  and as may be required based on expected changing site conditions, abatement and/or renovation
  activities.

# **3.2** Lead

# **Findings**

#### 3.2.1 Paint Finishes

A total of eight (8) paint samples from the subject building were collected and analyzed for lead content. Results of bulk sampling testing, including testing previously completed by others, are summarized in Table 2, and the Laboratory Certificate of Analysis can be found in Appendix C.

<u>Table 2:</u> Lead Sampling Locations and Laboratory Results

Sample I.D.	Location	Material	Colour	Lead Concentration Weight by Conc. (%)	
PB1	Room 302	Floor Paint	Maroon	0.049	
PB2	Room 205	Wall Paint	White	1.1	
PB3	Room 207	Wall Paint	Beige	0.013	
PB4	Room 101	Door Paint	Green	4.0	
PB5	Room 303	Floor Paint	Light Grey	<0.0081	
PB6	Room 303	Wall Paint	Brown	0.019	
PB7	Room 201 - Stairs	Stair Paint	Grey	0.19	
PB8	Room B0	Stair Paint	Purple	0.14	
	Previousl	y Identified Lead Pair	nt Finishes		
115-1-LBP-	1 <sup>st</sup> Floor	Wall Paint	White	0.09	
043007-01	1 FIUUI	vvali Fallit	vviiite	0.03	
115-2-LBP-	Computer Poom	Wall Paint	Yellow	<0.01	
043007-02	Computer Room	vvali Fallit	TEHOW	<b>\0.01</b>	

The paint finishes highlighted in blue in the above table was determined to contain low concentrations of lead, less than or equal to 0.1%. These paint finishes were observed to be in good condition, except for select areas that were observed in poor condition.

The paint finishes highlighted in pink in the above table are considered lead-containing paints or surface coatings with concentrations greater than 0.1% lead by weight. These paint finishes were observed to be in good condition, except for select areas, which were observed in poor condition.

All remaining paints tested were below the laboratory limit of detection for lead. However, all other paints throughout the subject building that are not mentioned in this report must be considered to be lead-containing unless sampling and analysis until proven otherwise.

The Laboratory Certificate of Analysis for the paint sample is also included in Appendix C.

#### 3.2.2 Battery Packs

No battery packs were identified throughout the subject building.

Lead may also be present in the following materials in the building:

- Solder used on copper domestic water lines;
- Solder used in bell fittings for cast iron pipes;
- Solder used in electrical equipment;
- Ceramic tile glaze; and
- Concrete and mortar products, etc.

#### **Recommendations**

Paints identified to contain lead that is in poor condition must be immediately repaired and/or stabilized following a minimum Type 1/2 lead abatement procedures as per OMOL "Lead on Construction Project" dated April 2011.

Paints identified to contain lead that are in good condition and do not pose a risk to workers or occupants can be managed in place.

Detailed worker protection protocols are outlined in the OMOL Guideline "Lead on Construction Projects" dated April 2011. Generally, removing the lead-based paint using a chemical gel or paste or a power tool equipped with a HEPA filter is considered a Type 1 operation. Removing lead-based paint by scraping or sanding using non-powered hand tools is considered a Type 2 operation. Removing lead-based paint using abrasive blasting or power tools without a HEPA filter is considered a Type 3 operation and requires the most stringent worker protection protocols (similar to asbestos). Furthermore, high temperature cutting or welding would also require Type 3 Operations under the Guideline for Lead on Construction Projects. If this type of work is required, it may be prudent to chemically remove the lead paint in selected locations prior to performing any high temperature cutting or welding.

All removed lead materials must follow the Ministry of Labour and Environmental Abatement Council of Canada Lead Guidelines.

Please refer to Appendix F —Hazardous Materials Checklist for equipment conditions, quantities (where applicable), and recommended actions.

Precautions should be taken as required during major renovations and demolition projects to ensure that workers' exposure levels to airborne lead do not exceed 0.05 mg/m3. This can be achieved by:

- providing workers with proper training;
- o providing the workers with respiratory protection;
- o wetting the surface of the materials to prevent dust emissions; and,
- o providing workers with hygiene facilities to properly wash prior to exiting the work area.

Sub-trades working with or in close proximity to lead-based paint should be informed of its presence.

All waste material must be handled and disposed of according to the Revised Regulation of Ontario 347/90 as amended – made under the Environmental Protection Act. Lead waste generated may also be subject to the Leachate Criteria (Schedule 4) of this regulation.

# 3.3 Mercury

#### **Findings**

#### 3.3.1 Thermostat Switches

No thermostats containing liquid mercury were observed throughout the subject building.

#### 3.3.2 Fluorescent Light Tubes

MPL identified fluorescent light fixtures throughout the surveyed area containing 2 to 4 tubes per fixture. Mercury is likely to be present in vapour form in fluorescent light tubes.

# 3.3.3 Pressure Gauges and Float Switches

MPL did not identify pressure gauges containing liquid mercury throughout the subject building.

#### **Recommendations**

Please refer to Appendix F – Hazardous Materials Checklist for equipment conditions, quantities (where applicable), and recommended actions.

Precautions must be taken to prevent mercury liquid/vapours from becoming airborne during building demolition. Mercury exposure is regulated under Ontario Regulation 490/09, Designated Substances - made under the Occupational Health and Safety Act." Prior to renovations to the building, all mercury-containing fluorescent light tubes must be removed and stored in a safe, secure location and/or properly disposed of under R.R.O. 1990, Regulation 347 General – Waste Management, made under the Environmental Protection Act.

#### 3.4 Silica

#### **Findings**

Silica is expected to be present in building materials such as concrete, brick, mortar and ceramic tiles throughout the structures. Free crystalline silica ( $\alpha$ -Quartz) may be a component in ceiling tiles and gypsum board. Silica (including free crystalline silica) may also be a component of concrete and brick surfaces noted in the building.

#### Recommendations

Please refer to Appendix F –Hazardous Materials Checklist for equipment conditions, quantities (where applicable), and recommended actions.

Precautions should be taken as required during major renovations and demolition projects on concrete (i.e. coring through concrete slabs, masonry demolition, etc.) to ensure that workers' exposure levels to airborne silica do not exceed  $0.05 \text{ mg/m}^3$ .

This can be achieved by:

- o providing workers with proper training;
- o providing the workers with respiratory protection;
- o wetting the surface of the materials to prevent dust emissions; and,
- o providing workers with facilities to properly wash prior to exiting the work area.

Demolition work that is likely to impact silica-containing materials should be carried out in accordance with the requirement detailed in the Ontario Ministry of Labour document entitled "Guideline: Silica on Construction Projects," dated April 2011.

#### **Other Hazardous Materials**

# 3.5 Polychlorinated Biphenyls (PCBs)

#### **Findings**

#### 3.5.1 Light Ballasts

The subject building is illuminated by fluorescent lights. At the time of the site visit, MPL could not safely assess the light ballasts. As such, PCB-containing ballasts may be present throughout the building.

# 3.5.2 Transformers

No PCBs containing electrical transformers were observed throughout the subject building.

#### **Recommendations**

Please refer to Appendix F – Hazardous Materials Checklist for equipment conditions, quantities (where applicable), and recommended actions.

Prior to any renovations, all light ballasts containing or suspected of containing PCBs will be affected by the work, must be decommissioned by a licensed contractor such that PCBs are contained and not released to the environment during decommissioning and properly disposed of.

#### 3.6 Ozone Depleting-Substances (ODSs) and Other Halocarbon

**Findings** 

A visual assessment for equipment potentially containing ODSs and other halocarbons was conducted. Equipment such as refrigerators which contain or are suspected of containing ODSs or other halocarbons were observed throughout the subject building.

#### **Recommendations**

Please refer to Appendix F – Hazardous Materials Checklist for equipment conditions, approximate quantities (where applicable), and recommended actions.

Under the management of a licensed contractor, equipment containing R-134a does not represent a significant threat to human health or the environment; however, a licensed contractor must decommission equipment such that CFCs are contained and not released to the environment during servicing or operation.

#### 3.7 Radioactive Materials

# **Findings**

A visual assessment of the subject building was conducted to determine if any electrical components containing radioactive materials were present. Smoke detectors were observed throughout the subject building, which contain small quantities of radioactive material.

#### **Recommendations**

Please refer to Appendix F – Hazardous Materials Checklist for equipment conditions, quantities (where applicable), and recommended actions.

The radioactive sources in smoke alarms are sealed and contained within a metal case inside the smoke detector and must not be damaged or tampered with. These materials do not pose a hazard as long as they remain contained and properly disposed of at the time of removal or replacement.

Prior to any renovations or demolition of the building, all equipment containing radioactive materials must be decommissioned by a licensed contractor such that radioactive materials are contained and not released to the environment during decommissioning as per O.Reg. 347/09.

# 3.8 Underground and Above Ground Storage Tanks (USTs and ASTs)

### **Findings**

A visual survey of the subject building was conducted to determine if any USTs and ASTs were present. No USTs and ASTs were present throughout the surveyed area.

#### **Recommendations**

Since no underground and/or above-ground storage tanks (USTs and ASTs) were observed or suspected to be present during the site survey, no further action is required.

# 3.9 Mould

# **Findings**

#### 3.9.1 Mould

A visual survey of the subject building was conducted to determine if any mould was present. No mould growth was identified in any areas throughout the subject site.

### 3.9.2 Water Damage

A visual survey of the subject building was conducted to determine if water damage was present. MPL identified select areas throughout the subject building where materials were affected by water damage.

#### **Recommendations**

Please refer to Appendix F – Hazardous Materials Checklist for equipment conditions, quantities (where applicable), and recommended actions.

Water-stained/damaged ceiling tiles observed throughout the subject building should be replaced as part of regular maintenance, and the underlying cause of the water leakage should be identified and repaired;

Water-stained/damaged plaster also determined to contain asbestos must be replaced following appropriate asbestos abatement procedures as outlined in O.Reg. 278/05.

This report should be made available to contractors tendering on any renovation or demolition work. In turn, all contractors requesting tenders from subcontractors shall furnish this report to subcontractors.

# 4.0 GENERAL CONSIDERATIONS AND LIMITATIONS

The information presented in this report is based on information provided by others, direct visual observation made by personnel with **McIntosh Perry Limited (MPL)**, and the results of laboratory testing as identified herein.

It should be noted that there might be designated substances in locations not visible during our investigation. In the event such material is encountered during demolition operations in the building, this material should be tested and dealt with accordingly.

The findings detailed in this report are based upon the information available at the time of preparation of the report. No investigative method eliminates the possibility of obtaining imprecise or incomplete information. Professional judgement was exercised in gathering and analyzing the information obtained and in the formulation of our conclusions and recommendations.

MPL does not certify or warrant the environmental status of the property nor the building on the property.

Please note that the passage of time affects the information provided in the report. Environmental conditions of a site can change. Opinions relating to the site conditions are based upon information that existed at the time that the conclusions were formulated.

The client expressly agrees that it has entered into this agreement with MPL, both on its own behalf and as agent on behalf of its employees and principals.

The client expressly agrees that MPL's employees and principals shall have no personal liability to the client in respect of a claim, whether in contract, tort and/or any other cause of action in law. Accordingly, the client expressly agrees that it will bring no proceedings and take no action in any court of law against any of MPL's employees or principals in their personal capacity.

We trust that we have detailed our findings clearly and that we have satisfactorily addressed the scope of work you require at this time. In the event you wish us to review our findings with you, or require our services further in this regard, please do not hesitate to contact our office.

Yours truly,

#### **MCINTOSH PERRY LIMITED**

John Tufts, B.Sc.
Project Manager
Hazardous Materials/ Environmental Health & Safety

Mario Morana, A.Sc.T.

Manager

Hazardous Materials/ Environmental Health & Safety

# **APPENDIX A**

**Regulatory Requirements** 

# REGULATORY REQUIREMENTS

In Ontario, there is a total of eleven Designated Substances. These substances have been regulated under Ontario Regulation 490/09 — *Designated Substances*, made under the Ontario Health and Safety Act, which applies to controlling designated substances in the workplace.

In addition to the Ontario Regulation 490/09 noted above, the following were observed for this survey:

<u>Guideline: Lead on Construction Projects</u>, issued April 2011 by the Occupational Health and Safety branch of the Ministry of Labour

<u>Guideline: Silica on Construction Projects</u> issued on April 2011 by the Occupational Health and Safety branch of the Ministry of Labour.

<u>The Occupational Health and Safety Act</u> (OHSA), R.S.O. 1990, c.O.1, s.30 (1) specifies that: "Before beginning a project, the owner shall determine whether any Designated Substances are present at the project site and shall prepare a list of all Designated Substances that are present at the site.

Section 30 of <u>The Act</u> requires that the list of Designated Substances be provided to prospective contractors and subcontractors who may do work on a site and come into contact at the site with Designated Substances.

The Ministry of Labour has designated the following substances:

Acrylonitrile

Arsenic

Asbestos

Benzene

Coke Oven Emissions

• Ethylene Oxide

Isocyanates

Lead

Mercury

Silica

Vinyl Chloride

Ontario Regulation 278/05 (O. Reg. 278/05), the Regulation respecting Asbestos on Construction Projects and in Buildings and Repair Operations, made under the <u>Occupational Health and Safety Act (OHSA)</u>, requires owners of a building to identify asbestos-containing materials (ACMs) prior to potential disturbance of the materials.

In addition, an owner of a building is required to have an Asbestos Management Plan if ACMs (friable or non-friable) are present in the building and are to remain in place. An inventory of ACMs must be kept on site. All ACMs must be routinely inspected to ensure no damage has occurred, and the inventory must be updated once in each 12-month period and as may be required based on expected changing site conditions, abatement and/or renovation activities. Removal of all ACMs is required prior to building demolition.

In addition to the Designated Substances, the building was also surveyed for the presence of other hazardous materials such as polychlorinated biphenyls (PCBs), radioactive materials, ozone-depleting substances (ODSs), other halocarbons, and mould.

We understand that this survey has been conducted to comply with the regulatory requirements of Ontario Regulation 278/05.

# **APPENDIX B**

**Survey Methodology & Background Information** 

# **SURVEY METHODOLOGY**

For the purpose of this survey, not all Designated Substances or suspect hazardous materials were sampled. Selective sampling was carried out only for substances that were suspected to be present or those deemed to have a likely source of origin in the survey areas.

Materials that were homogeneous in nature and/or similar in appearance to other materials tested were considered to be of similar composition. The likelihood of ACMs being present in inaccessible areas, such as above gypsum board ceilings or behind gypsum wallboards, was determined by assessing the presence of asbestos-containing systems in adjacent areas. Equipment such as boilers, motors, blowers, electrical panels, fire doors, etc., must be de-energized or disassembled to examine internal components or materials. These items should be considered to contain hazardous materials until proven otherwise.

During the survey, representative samples of suspect building materials were collected and sent to CALA accredited independent laboratory for analysis. The Laboratory Certificate of Analysis is attached in Appendix C.

Other potential hazardous materials were identified by visual observation and/or by reviewing Material Safety Data Sheets (MSDS) and/or safety labels where available.

# **Investigated Areas**

The survey included all accessible areas and ceiling space within 104 Henderson Avenue as required under our scope of work. No destructive investigations were performed as part of this survey. Photographs of the areas investigated can be found in Appendix D.

The assessment was directed at the interior structure and finishes of the building. It did not consider current or past owner or occupant articles throughout the building (i.e. contents, furniture, etc.) and did not report on possible contaminants in the soil under and surrounding the building or contents of vessels, drums, etc., that may be concealed.

# **Sampling and Assessment Methodologies**

Sampling was conducted as part of this assessment. Results for asbestos and lead samples can be found in the Findings & Recommendation Section 3.0.

A historical review of previous designated substance survey reports and abatement reports were examined as part of this survey. The reports are listed as follows,

Designated Substance Report by CM3 Environmental (dated October 2017, reference # TLW 1561);

#### **Asbestos**

#### **Background Information on Asbestos**

Asbestos is a generic name that has been given to a group of naturally occurring fibrous minerals. In the past, asbestos was commonly used as a component in building materials such as insulation, fireproofing and acoustic

or decorative panels. Although there are many types of asbestos, Ontario's three main forms of commercial importance are chrysotile, amosite and crocidolite.

An ACM is defined by O. Reg. 278/05 as a material that contains 0.5% or more asbestos by dry weight. ACMs are placed into two general classes, "friable" and "non-friable" ACMs. Friable ACMs are dry materials that can be crumbled, pulverized and reduced to powder by hand pressure. Typical friable ACMs include acoustical or decorative texture coats, fireproofing and thermal insulation. Non-friable ACMs are much more durable as they are held together by a binder such as cement, vinyl or asphalt. Typical non-friable ACMs include floor tiles, fire blankets, roofing materials and cementitious products such as wallboards, pipes or siding.

It has been recognized that hazardous situations may exist in buildings where ACMs are found. This is especially true where asbestos fibres may become airborne due to material ageing, physical damage, water damage or air movement.

In contrast, there is little reason for concern if the asbestos is in good condition, has not been damaged and is not in a location where it is likely to be disturbed.

# Asbestos Survey Methodology

The asbestos survey included identifying potential friable and non-friable asbestos-containing materials throughout the surveyed areas of the subject building.

The likelihood of ACMs being present in inaccessible areas, such as above gypsum wallboard ceilings and walls, was determined by assessing the presence of asbestos-containing materials in adjacent areas.

Fibreglass insulation was not submitted for analysis as it can be identified visually as non-asbestos material.

Building materials suspected of containing asbestos were identified, and representative sampling and laboratory testing of these materials was conducted. The number of bulk material samples collected from a homogeneous area was in accordance with Table 1. O. Reg. 278/05 s. 3 (3) below. Building materials suspected of containing asbestos were collected using wetting techniques and hand-sampling tools.

Table 1 - O. Reg. 278/05 s. 3(3): Minimum Asbestos Bulk Material Sample Requirements

Item	Type of material	Size of the area of homogeneous material	Minimum number of bulk material samples to be collected
	Surfacing material, including, without limitation, material	Less than 90 square metres	3
1.	that is applied to surfaces by spraying, troweling or otherwise, such as acoustical plaster on ceilings and	90 or more square metres but less than 450 square metres	5
	fireproofing materials on structural members	450 or more square metres	7
2.	Thermal insulation, except as described in item 3	any size	3

3.	Thermal insulation patch	Less than 2 linear metres or 0.5 square metres	1
4.	Other material	Any size	3

Preliminary identification of the samples was made using polarized light microscopy (PLM), confirming the presence and type of asbestos made by dispersion staining optical microscopy. This analytical procedure follows the U.S. Environmental Protection Agency Test Method EPA/600/R-93/116 Method for the Determination of Asbestos in Bulk Building Materials, June 1993.

EMSL Canada Inc. (EMSL), an independent laboratory, analyzed all bulk samples for asbestos content. EMSL is an independent laboratory accredited by the National Institute of Standards and Technology/National Voluntary Laboratory Accreditation (NIST/NVLAP) (Lab Code #200877-0).

Vinyl floor tiles were analyzed using the phase light microscopy (PLM) analysis method. However, given the composition of vinyl floor products, the PLM analysis method may be prone to yield false negative analytical results. Therefore, prior to removal or replacement, vinyl floor products previously identified to be negative should undergo additional analysis by Transmission Electron Microscopy (TEM) to confirm asbestos content, if any.

Materials identified to contain asbestos were assessed on the relative possibility of fibre release into the air due to a combination of their condition and accessibility.

#### **Evaluation of ACMs Based on Condition**

In evaluating an ACM's condition, the following criteria were applied:

- **Good** Material shows no signs of damage and/or is encapsulated. ACM could remain in place until eventual building demolition or major renovation.
- Fair Material shows signs of minor damage (<5% damage) or otherwise near the end of useful life. This includes minor shrinking, cracking, delamination and/ or other damage. The material should be monitored closely and scheduled to be repaired, encapsulated or removed.
- **Poor** Damage is greater than 5% to any ACM material and is highly recommended to be removed, repaired or encapsulated.

Note: The above evaluation criteria were also applied to other hazardous materials. Please refer to the Asbestos and Hazardous Materials Checklist in Appendix E & F for further details.

#### Lead

# Background Information on Lead

Lead was a common additive in exterior and hard-wearing paint applications. Lead was used to prolong the paint's shelf life and increase its flexibility and durability to wear and weather. Acute exposure to lead by inhalation or ingestion may cause headaches, fatigue, nausea, abdominal cramps and joint pain. Chronic exposures can cause reduced hemoglobin production and reduced lifespan. It has also been known to impact

the body's central and peripheral nervous systems and brain function and has been linked to learning disabilities in children.

Currently, no regulatory limit in Ontario determines what lead concentration constitutes a "lead-containing material." On October 21, 2010, Health Canada, under the *Hazardous Products Act*, stated that the lead content in surface-coating materials, furniture, toys and other articles for children should not exceed 90 mg/kg (0.009%, 90 ppm). However, this is intended for the importation or sale of products within Canada. Therefore, this is not to be misconstrued as a limit established to define a lead-containing material or a limit with respect to lead on construction projects.

The Environmental Abatement Council of Canada (EACC) has also developed the "Lead Guideline for Construction, Renovation, Maintenance or Repair" dated October 2014, which discusses the classification, handling, disturbance and removal of lead-containing materials. For the purpose of this guideline, paints or surface coatings containing less than or equal to 0.1% lead by weight (1000 mg/kg or 1000 ppm) are considered low-level lead paints or surface coatings. If these materials (and their respective surfaces) are disturbed in a non-aggressive manner and performed using adequate dust control procedures, then worker protection from the inhalation of lead is not required.

Furthermore, paints or surface coatings containing greater than 0.1% lead by weight are considered lead-containing paints or surface coatings. If these materials (and their respective surfaces) are disturbed, appropriate lead abatement procedures must always be followed.

Exposure to lead-containing materials is regulated under Ontario Regulation 490/09, *Designated Substances* made under the Occupational Health and Safety Act. Care must be taken to prevent lead-containing particles from becoming airborne during the disturbance of lead-containing surfaces (i.e., during renovation or demolition projects). All lead abatement work must follow procedures outlined in the <u>Guideline Lead on Construction Projects</u>, issued in September 2004 (amended in April 2011) by the Occupational Health and Safety branch of the Ministry of Labour (Type 1-3). Similarly, the lead abatement work procedures outlined in the <u>EACC Lead Guideline for Construction, Renovation, Maintenance or Repair</u> (October 2014) may also be implemented (Class 1-3).

Lead has been used in solder on copper plumbing fixtures, lead conduit pipes, lead-calcium battery plates, ammunition, and nuclear and X-ray shielding devices. However, these materials were not sampled during this investigation but were noted where applicable.

Representative bulk samples of paint and finishes suspected of containing lead were collected to verify lead content in paints. Bulk samples were scraped down to the building base structure, with all possible layers present, placed in sealed plastic bags and labelled, and then submitted to an independent laboratory for analysis. Samples were treated with a dilute nitric acid sample digestion prior to filtration. The analysis utilized for lead detection in filtered samples was inductively coupled plasma optical emission spectrometry (ICP-OES).

# Mercury

#### **Background Information on Mercury**

Mercury is known to cause poisoning in humans through inhaling vapours, ingesting contaminated materials or skin absorption through direct contact with the liquid.

Precautions must be taken to prevent mercury vapours from becoming airborne during renovations or building demolition. Exposure to airborne mercury is regulated under the Revised O. Reg. 490/09 as amended – Regulation respecting Mercury – made under the Occupational Health and Safety Act; and under O. Reg. 558, which amended O. Reg. 347/90 (General - Waste Management), mercury is classified as a Schedule 2(b) Hazardous Waste Chemical. Its hazardous waste number is U151.

Mercury is found in thermostats, temperature and pressure gauges, fluorescent lamps and batteries. Mercury in products can be released to the environment through breakage or disposal at the end of a useful life. Improper disposal of these mercury products poses a health and environmental risk to everyone. In addition, the disposal of mercury-containing products can create wastes that are often classified as hazardous. Wastes that leach mercury in concentrations exceeding Ontario Regulation 347/90 (General - Waste Management) limits are also considered hazardous.

The mercury in thermostats switch contains approximately 3-4 grams of mercury in a glass ampoule, typically attached to a metal coil. Mercury-containing switches have been used in thermostats for over 40 years.

Mercury is an essential component in fluorescent lamps and HID lamps. The mercury is in a vapour form, and the phosphor coating is on the lamp tube. Estimates of the mercury content contained in compact, 4-foot, and 8-foot lamps are 10 mg, 23 mg, and 46 mg, respectively.

Most fluorescent lamps qualify as hazardous waste when removed from service and are prohibited from disposal in the solid waste stream. Fluorescent lamps would be classified as 146T on your facility Generator Registration Report under O. Reg. 347/90 - General Waste Management, as amended by O. Reg. 558/00. Under this regulation, if the leachate results exceed 0.1 milligrams of mercury per litre for a given waste, the facility must treat the waste as hazardous. Most fluorescent and HID lamps will exceed the leachate toxicity limit; therefore, these wastes must be registered and treated as hazardous waste or sent for recycling.

# **Silica**

# **Background Information on Silica**

Silica is expected to be present in building materials such as concrete, brick, mortar and ceramic tiles throughout the structures. Free crystalline silica (②-Quartz) may be a component in ceiling tiles and gypsum board. Silica (including free crystalline silica) may also be a component of concrete and brick surfaces noted in the building.

Exposure to airborne silica is regulated under Ontario Regulation 490/09, *Designated Substances* - made under the Occupational Health and Safety Act.

# **Polychlorinated Biphenyls (PCBs)**

# **Background Information on PCBs**

Polychlorinated Biphenyls (PCBs) were commonly used as a dielectric insulating fluid in electrical equipment such as transformers, capacitors, and fluorescent and HID lamp ballasts. The production of PCBs in North America started in 1929 and was banned at the beginning of 1979. After 1981, no manufacturers produced fluorescent and HID lamps with PCB-containing ballasts.

PCBs are not designated substances under the Occupational Health and Safety Act.

#### PCB Regulations (SOR/2008-273)

The PCB Regulations (the Regulations) set specific deadlines for ending the use of PCBs in concentrations at or above 50 mg/kg, eliminating all PCBs and equipment containing PCBs currently in storage and limiting the time PCBs can be stored before being destroyed. The Regulations also establish sound practices for the better management of the remaining PCBs in use (i.e. those with a content of less than 50 mg/kg) until their eventual elimination to prevent contamination of dielectric fluids and dispersion of PCBs in small quantities into other liquids.

# **Ozone Depleting Substances (ODSs) and Other Halocarbons**

#### **Background Information on ODSs**

Within Ontario, the general use of ozone-depleting substances (ODSs) and other halocarbons is controlled through Regulation 463/10 of the <u>Environmental Protection Act</u>. The production of ODSs in hydrochlorofluorocarbons (HCFCs) and chlorofluorocarbons (CFCs) ceased in Canada in 1993 due to their ozone-depleting characteristics. The importation of CFCs into Canada ceased in 1997, and a total ban was placed on their use in 2010. The use of these materials is still permitted in existing equipment, but equipment must be serviced by a licensed contractor such that CFCs are contained and not released to the environment during servicing or operation.

#### **Radioactive Materials**

Two types of smoke detectors are common in buildings (residential, institutional, commercial, industrial, etc). Photoelectric-type smoke detectors detect smoke using an optical sensor, whereas ionization-type smoke detectors use an ionization chamber containing radioactive material. The ionization type is cheaper and is particularly common in older buildings. A typical modern detector contains about 1.0 microcurie of the radioactive element americium, a decrease from 3 microcurie in 1978. The use of sealed radioactive material sources in fire detection systems is still permitted and regulated by the Canadian Nuclear Safety Commission and the Canadian Nuclear Safety Act. The radioactive sources in smoke alarms are sealed and contained within a metal case inside the smoke detector and must not be damaged or tampered with.

# **Mould & Water Damage**

Mould growth inside buildings is due to excess moisture caused by leakages, condensation or capillary movement of water into the building. Toxic moulds such as *Stachybotrys chartarum* and some species of *Aspergillus* spp. are greenish-black, wet and slimy moulds that grow on soaking, wet cellulose-based materials. They are often found near water leaks or where drying is very slow and can form after flooding if insufficient cleanup and drying occur. They will generally not occur if materials are kept dry.

MPL conducted a general visual assessment for any apparent signs of visible mould and/or water damage. Based on our visual observations, the following guidelines were used in providing our recommendations for remedial action where required:

- Institute of Inspection Cleaning and Restoration Certification (IICRC) S520 Standard and Reference for Professional Mould Remediation,
- The Canadian Construction Association (CCA) Mould Guidelines for the Canadian construction industry (CCA document 82-2004)
- Environmental Abatement Council of Canada (EACC) Mould Abatement Guidelines.

# **Other Designated Substances**

Select Designated Substances (acrylonitrile, arsenic, coke oven emissions, ethylene oxide, isocyanates, benzene, or vinyl chloride) are not expected to be present in the building in the matrix or sufficient quantities to cause an exceedance of Ministry of Labour exposure guidelines. As such, no sampling was conducted for these materials.

# **Vinyl Chloride**

Vinyl chloride (monomer) is likely to be present in stable form within poly vinyl-chloride (PVC) piping and conduits and as a component of interior finishes. Such building materials are not considered hazardous in their current matrix/composition.

# **Acrylonitrile**

Acrylonitrile or ACN (vinyl cyanide) is an explosive, flammable liquid used to manufacture acrylic fibres, rubber-like materials and pesticide fumigants. Acrylonitrile was not noted and would not be expected to be present in the project-specific area/surveyed area/subject building.

#### Arsenic

Arsenic is used in metallurgy for hardening copper, lead and alloys, in pigment production, in the manufacture of certain types of glass, in insecticides, fungicides and rodenticides, as a by-product in the smelting of copper ores, and as a dopant material in semiconductor manufacturing. Arsenic or arsenic compounds were not noted nor expected to be present in the project-specific area/surveyed area/subject building.

#### Benzene

Benzene or benzol is a colourless liquid. It is used as an intermediate in producing styrene, phenol, cyclohexane, and other organic chemicals and in manufacturing detergents, pesticides, solvents, and paint removers. It is also found in gasoline. Benzene may be present in stable form in roofing materials, paints and adhesives located throughout the subject building. Such building materials are not considered hazardous in their current matrix/composition.

#### **Coke Oven Emissions**

Coke oven emission is a benzene-soluble fraction of the total particulate matter of the substances emitted into the atmosphere from metallurgical coke ovens.

# **Ethylene Oxides**

Ethylene oxide is a colourless gas liquefying below 12°C. It is generally used as a fumigant and sterilizing agent for medical equipment. It is generally used as a fumigant and sterilizing agent for medical equipment.

# **Isocyanates**

Isocyanate compounds may be present to stabilize paint finishes, varnishes, polyurethane plastics, synthetic rubbers, foams and adhesives. Such building materials are not considered hazardous in their current matrix/composition.

To reduce the potential for exposure to workers or occupants, any suspect hazardous building material(s) not detailed within this survey due to inaccessibility and/or discovered during renovation/demolition activities must be appropriately assessed and/or tested prior to their disturbance.

# **APPENDIX C**

**Laboratory Analytical Reports** 



Client Sample ID:

Client Sample ID:

# EMSL Canada Inc.

22 Antares Drive Suite 102 Ottawa, ON K2E 7Z6 Phone/Fax: (343) 882-6076 / (343) 882-6077 http://www.EMSL.com / ottawalab@EMSL.com

EMSL Canada Order 672001440 55CTCS25B Customer ID: 0Z2-021101 Customer PO: Ottawa DSS Project ID:

Lab Sample ID:

Lab Sample ID:

672001440-0002

672001440-0003

Attn: Stefan Holik

McIntosh Perry Consulting Engineers Ltd

115 Walgreen Rd RR 3 Carp, ON K0A 1L0

1.2-VSF

1.3-VSF

Phone:

(613) 836-2184

Fax:

Collected: 8/11/2020 Received: 8/25/2020

Analyzed:

9/01/2020

Proj: University of Ottawa 0Z2-021101 (104 Henderson) (Ottawa DSS)

# Test Report: Asbestos Analysis of Bulk Materials for Ontario Regulation 278/05 via EPA600/R-93/116 Method

Lab Sample ID: 672001440-0001 1.1-VSF Client Sample ID:

Sample Description: 104 Henderson/VSF - red, white and grey mix - basement bathroom

Analyzed Non-Asbestos **TEST** Date Color Fibrous Non-Fibrous Asbestos Comment PLM 9/01/2020 100.0% Various 0.0% None Detected Lab Sample ID: 672001440-0001A Client Sample ID: 1.1-Mastic

Sample Description: 104 Henderson/VSF - red, white and grey mix - basement bathroom

Analyzed Non-Asbestos **TEST** Date Color Fibrous Non-Fibrous Asbestos Comment PLM 9/01/2020 Tan 0.0% 100.0% None Detected

Sample Description: 104 Henderson/VSF - red, white and grey mix - basement bathroom

Analyzed Non-Asbestos **TEST** Date Fibrous Non-Fibrous Color Asbestos Comment PLM 9/01/2020 Various 0.0% 100.0% None Detected Client Sample ID: 1.2-Mastic Lab Sample ID: 672001440-0002A

Sample Description: 104 Henderson/VSF - red, white and grey mix - basement bathroom

Analyzed Non-Asbestos **TEST** Date Color **Fibrous** Non-Fibrous Asbestos Comment PLM 9/01/2020 0.0% 100.0% None Detected Tan

Sample Description: 104 Henderson/VSF - red, white and grey mix - basement bathroom

Non-Asbestos Analyzed **TEST** Date Fibrous Non-Fibrous Color Asbestos Comment PLM 9/01/2020 Various 0.0% 100.0% None Detected Lab Sample ID: 672001440-0003A Client Sample ID: 1.3-Mastic

Sample Description: 104 Henderson/VSF - red, white and grey mix - basement bathroom

Analyzed Non-Asbestos **TEST** Date Color **Fibrous** Non-Fibrous **Asbestos** Comment PLM 9/01/2020 Tan 0.0% 100.0% None Detected 672001440-0004 Lab Sample ID: Client Sample ID:

Sample Description: 104 Henderson/White skim coat - basement stairs

Non-Asbestos Analyzed **TEST** Fibrous Non-Fibrous Comment Date Color **Asbestos** PLM 9/01/2020 White 0.0% 100.0% None Detected



# **EMSL Canada Inc.**

22 Antares Drive Suite 102 Ottawa, ON K2E 7Z6 Phone/Fax: (343) 882-6076 / (343) 882-6077 http://www.EMSL.com / ottawalab@EMSL.com EMSL Canada Order 672001440
Customer ID: 55CTCS25B
Customer PO: 0Z2-021101
Project ID: Ottawa DSS

# Test Report: Asbestos Analysis of Bulk Materials for Ontario Regulation 278/05 via EPA600/R-93/116 Method

		-	.FA000/N=33/110 Weth	ou		
Client Sample ID:	2.2-Skim Coat				Lab Sample ID:	672001440-0005
Sample Description:	104 Henderson/White skin	n coat - basement s	tairs			
	Analyzed		Non-Asbestos			
TEST	Date	Color	Fibrous Non-Fibrous	Asbestos	Comment	
PLM	9/01/2020	Gray/Beige	0.0% 100.0%	None Detected		
Client Sample ID:	2.2-Texture				Lab Sample ID:	672001440-0005A
Sample Description:	104 Henderson/White skin	n coat - basement s	tairs		•	
<b>TEOT</b>	Analyzed		Non-Asbestos		0	
TEST PLM	9/01/2020	Color White	Fibrous Non-Fibrous  0.0% 100.0%	Asbestos  None Detected	Comment	
		vviile	0.0 % 100.0 %	None Detected		
Client Sample ID:	2.2-Caulk				Lab Sample ID:	672001440-0005B
Sample Description:	104 Henderson/White skin	n coat - basement s	tairs			
	Analyzed		Non-Asbestos			
TEST	Date	Color	Fibrous Non-Fibrous	Asbestos	Comment	
PLM	9/01/2020	White	0.0% 100.0%	None Detected		
Client Sample ID:	2.3				Lab Sample ID:	672001440-0006
Sample Description:	104 Henderson/White skin	n coat - basement s	tairs			
	Analyzed		Non-Asbestos			
TEST	Date	Color	Fibrous Non-Fibrous	Asbestos	Comment	
PLM	9/01/2020	Gray/Beige	0.0% 100.0%	None Detected		
Client Sample ID:	3.1				Lab Sample ID:	672001440-0007
Sample Description:	104 Henderson/White skin	n coat - mechanical	room			
	104 Henderson/White skin	r coat - mechanicar	100111			
	Analyzed		Non-Asbestos			
TEST	Date	Color	Fibrous Non-Fibrous	Asbestos	Comment	
PLM	9/01/2020	White	0.0% 100.0%	None Detected		
Client Sample ID:	3.2				Lab Sample ID:	672001440-0008
Sample Description:	104 Henderson/White skin	n coat - mechanical	room			
	Analyzed		Non-Asbestos			
TEST	Date	Color	Fibrous Non-Fibrous	Asbestos	Comment	
PLM	9/01/2020	White	0.0% 100.0%	None Detected		
Client Sample ID:	3.3				Lab Sample ID:	672001440-0009
Sample Description:	104 Henderson/White skin	n coat - mechanical	room			
	Analyzed		Non-Asbestos			
TEST	Date	Color	Fibrous Non-Fibrous	Asbestos	Comment	
PLM	9/01/2020	White	0.0% 100.0%	None Detected		
Client Sample ID:	4.1-VFT				Lab Sample ID:	672001440-0010
Sample Description:	104 Henderson/VFT - grey	with grey marks - b	pasement hallway			
TEST	Analyzed	Calan	Non-Asbestos	A-h4	Comment	
TEST	Date	Color	Fibrous Non-Fibrous	Asbestos	Comment	

9/01/2020

Gray

0.0%

100.0%

None Detected

PLM



22 Antares Drive Suite 102 Ottawa, ON K2E 7Z6 Phone/Fax: (343) 882-6076 / (343) 882-6077 http://www.EMSL.com / ottawalab@EMSL.com EMSL Canada Order 672001440
Customer ID: 55CTCS25B
Customer PO: 0Z2-021101
Project ID: Ottawa DSS

# Test Report: Asbestos Analysis of Bulk Materials for Ontario Regulation 278/05 via EPA600/R-93/116 Method

Client Sample ID:	4.1-Mastic				Lab Sample ID:	672001440-0010A
Sample Description:	104 Henderson/VFT - grey	with grey marks - b	pasement hallway			
	Analyzed		Non-Asbestos			
TEST	Date	Color	Fibrous Non-Fibrous	Asbestos	Comment	
PLM	9/01/2020	Black	0.0% 100.0%	None Detected		
Client Sample ID:	4.2-VFT				Lab Sample ID:	672001440-0011
Sample Description:	104 Henderson/VFT - grey	with grey marks - b	pasement hallway			
	Analyzed		Non-Asbestos			
TEST	Date	Color	Fibrous Non-Fibrous	Asbestos	Comment	
PLM	9/01/2020	Gray	0.0% 100.0%	None Detected		
Client Sample ID:	4.2-Mastic				Lab Sample ID:	672001440-0011A
Sample Description:	104 Henderson/VFT - grey	with grey marks - b	pasement hallway			
	Analyzed		Non-Asbestos			
TEST	Date	Color	Fibrous Non-Fibrous	Asbestos	Comment	
PLM	9/01/2020	Black	0.0% 100.0%	None Detected		
Client Sample ID:	4.3-VFT				Lab Sample ID:	672001440-0012
Sample Description:	104 Henderson/VFT - grey	with grev marks - h	pasement hallway		-	
		9 ,	,			
	Analyzed		Non-Asbestos			
TEST	Date	Color	Fibrous Non-Fibrous	Asbestos	Comment	
PLM 	9/01/2020	Gray	0.0% 100.0%	None Detected		
Client Sample ID:	4.3-Mastic				Lab Sample ID:	672001440-0012A
Client Sample ID: Sample Description:	4.3-Mastic 104 Henderson/VFT - grey	with grey marks - b	pasement hallway		Lab Sample ID:	672001440-0012A
•		with grey marks - b	pasement hallway  Non-Asbestos		Lab Sample ID:	672001440-0012A
·	104 Henderson/VFT - grey	with grey marks - b Color	·	Asbestos	Lab Sample ID:  Comment	672001440-0012A
Sample Description:	104 Henderson/VFT - grey  Analyzed	- '	Non-Asbestos	Asbestos None Detected	·	672001440-0012A
Sample Description:	104 Henderson/VFT - grey Analyzed Date	Color	Non-Asbestos Fibrous Non-Fibrous		·	672001440-0012A 672001440-0013
TEST PLM Client Sample ID:	104 Henderson/VFT - grey  Analyzed  Date  9/01/2020	<b>Color</b> Black	Non-Asbestos Fibrous Non-Fibrous		Comment	
TEST PLM Client Sample ID:	Analyzed Date 9/01/2020	<b>Color</b> Black	Non-Asbestos Fibrous Non-Fibrous		Comment	
TEST PLM Client Sample ID: Sample Description:	Analyzed Date 9/01/2020  5.1 104 Henderson/Mortar - me	Color Black echanical room	Non-Asbestos Fibrous Non-Fibrous  0.0% 100.0%  Non-Asbestos	None Detected	Comment  Lab Sample ID:	
TEST PLM Client Sample ID: Sample Description:	Analyzed Date 9/01/2020 5.1 104 Henderson/Mortar - me Analyzed Date	Color Black echanical room Color	Non-Asbestos Fibrous Non-Fibrous  0.0% 100.0%  Non-Asbestos Fibrous Non-Fibrous	None Detected  Asbestos	Comment	
TEST PLM Client Sample ID: Sample Description:	Analyzed Date 9/01/2020  5.1 104 Henderson/Mortar - me Analyzed Date 9/01/2020	Color Black echanical room	Non-Asbestos Fibrous Non-Fibrous  0.0% 100.0%  Non-Asbestos	None Detected	Comment  Lab Sample ID:  Comment	672001440-0013
TEST PLM Client Sample ID: Sample Description: TEST PLM	Analyzed Date 9/01/2020 5.1 104 Henderson/Mortar - me Analyzed Date	Color Black echanical room Color	Non-Asbestos Fibrous Non-Fibrous  0.0% 100.0%  Non-Asbestos Fibrous Non-Fibrous	None Detected  Asbestos	Comment  Lab Sample ID:	
TEST  Client Sample ID:  TEST  TEST  TEST  Client Sample ID:  TEST  Client Sample ID:	Analyzed Date 9/01/2020  5.1 104 Henderson/Mortar - me Analyzed Date 9/01/2020	Color Black echanical room Color Brown/Tan	Non-Asbestos Fibrous Non-Fibrous  0.0% 100.0%  Non-Asbestos Fibrous Non-Fibrous	None Detected  Asbestos	Comment  Lab Sample ID:  Comment	672001440-0013
TEST  PLM  Client Sample ID:  Sample Description:  TEST  PLM  Client Sample ID:  Sample Description:	Analyzed Date 9/01/2020 5.1 104 Henderson/Mortar - me Analyzed Date 9/01/2020 5.2 104 Henderson/Mortar - me Analyzed Analyzed	Color Black echanical room  Color Brown/Tan echanical room	Non-Asbestos Fibrous Non-Fibrous  0.0% 100.0%  Non-Asbestos Fibrous Non-Fibrous  0.0% 100.0%	Asbestos None Detected	Comment  Lab Sample ID:  Comment  Lab Sample ID:	672001440-0013
TEST  PLM  Client Sample ID: Sample Description:  TEST  PLM  Client Sample ID: Sample Description:	Analyzed Date 9/01/2020  5.1 104 Henderson/Mortar - me Analyzed Date 9/01/2020  5.2 104 Henderson/Mortar - me Analyzed Date 9/01/2020	Color  Black  echanical room  Color  Brown/Tan  echanical room  Color	Non-Asbestos Fibrous Non-Fibrous  0.0% 100.0%  Non-Asbestos Fibrous Non-Fibrous  0.0% 100.0%  Non-Asbestos Fibrous Non-Fibrous	Asbestos Asbestos Asbestos	Comment  Lab Sample ID:  Comment	672001440-0013
TEST  PLM  Client Sample ID: Sample Description:  TEST  PLM  Client Sample ID: Sample Description:	Analyzed Date 9/01/2020 5.1 104 Henderson/Mortar - me Analyzed Date 9/01/2020 5.2 104 Henderson/Mortar - me Analyzed Analyzed	Color Black echanical room  Color Brown/Tan echanical room	Non-Asbestos Fibrous Non-Fibrous  0.0% 100.0%  Non-Asbestos Fibrous Non-Fibrous  0.0% 100.0%	Asbestos None Detected	Comment  Lab Sample ID:  Comment  Lab Sample ID:	672001440-0013
TEST  PLM  Client Sample ID: Sample Description:  TEST  PLM  Client Sample ID: Sample Description:  TEST  PLM  Client Sample ID: Sample Description:	Analyzed Date 9/01/2020  5.1 104 Henderson/Mortar - me Analyzed Date 9/01/2020  5.2 104 Henderson/Mortar - me Analyzed Date 9/01/2020	Color  Black  echanical room  Color  Brown/Tan  echanical room  Color	Non-Asbestos Fibrous Non-Fibrous  0.0% 100.0%  Non-Asbestos Fibrous Non-Fibrous  0.0% 100.0%  Non-Asbestos Fibrous Non-Fibrous	Asbestos Asbestos Asbestos	Comment  Lab Sample ID:  Comment  Lab Sample ID:	672001440-0013
TEST  PLM  Client Sample ID: Sample Description:  TEST  PLM  Client Sample ID: Sample Description:  TEST  PLM  Client Sample ID: Client Sample ID: Client Sample ID:	Analyzed Date 9/01/2020 5.1 104 Henderson/Mortar - me Analyzed Date 9/01/2020 5.2 104 Henderson/Mortar - me Analyzed Date 9/01/2020	Color Black  Color Brown/Tan  Color Brown/Tan  Color Brown/Tan	Non-Asbestos Fibrous Non-Fibrous  0.0% 100.0%  Non-Asbestos Fibrous Non-Fibrous  0.0% 100.0%  Non-Asbestos Fibrous Non-Fibrous	Asbestos Asbestos Asbestos	Comment  Lab Sample ID:  Comment  Lab Sample ID:  Comment	672001440-0013 672001440-0014
TEST PLM Client Sample ID: Sample Description:  TEST PLM Client Sample ID: Sample Description:	Analyzed Date 9/01/2020  5.1 104 Henderson/Mortar - me Analyzed Date 9/01/2020  5.2 104 Henderson/Mortar - me Analyzed Date 9/01/2020  5.2 5.2 104 Henderson/Mortar - me Analyzed Date 9/01/2020	Color Black  Color Brown/Tan  Color Brown/Tan  Color Brown/Tan	Non-Asbestos Fibrous Non-Fibrous  0.0% 100.0%  Non-Asbestos Fibrous Non-Fibrous  0.0% 100.0%  Non-Asbestos Fibrous Non-Fibrous	Asbestos Asbestos Asbestos	Comment  Lab Sample ID:  Comment  Lab Sample ID:  Comment	672001440-0013 672001440-0014

9/01/2020

Brown/Tan

0.0%

100.0%

None Detected

PLM



22 Antares Drive Suite 102 Ottawa, ON K2E 7Z6 Phone/Fax: (343) 882-6076 / (343) 882-6077 http://www.EMSL.com / ottawalab@EMSL.com EMSL Canada Order 672001440
Customer ID: 55CTCS25B
Customer PO: 0Z2-021101
Project ID: Ottawa DSS

# Test Report: Asbestos Analysis of Bulk Materials for Ontario Regulation 278/05 via EPA600/R-93/116 Method

			2A600/R-93/116 Weth	ioa		
Client Sample ID:	6.1-VFT				Lab Sample ID:	672001440-0016
Sample Description:	104 Henderson/VFT - gr	een with green and whi	te marks - living room			
	Analyzed		Non-Asbestos			
TEST	Date	Color	Fibrous Non-Fibrous	Asbestos	Comment	
PLM	9/01/2020	Green	0.0% 100.0%	None Detected		
Client Sample ID:	6.1-Mastic				Lab Sample ID:	672001440-0016A
Sample Description:	104 Henderson/VFT - gr	een with green and whi	te marks - living room			
	Analyzed		Non-Asbestos			
TEST	Date	Color	Fibrous Non-Fibrous	Asbestos	Comment	
PLM	9/01/2020	Black	0.0% 100.0%	None Detected		
Client Sample ID:	6.2-VFT				Lab Sample ID:	672001440-0017
Sample Description:	104 Henderson/VFT - gr	een with green and whi	te marks - living room			
	Analyzed		Non-Asbestos			
TEST	Date	Color	Fibrous Non-Fibrous	Asbestos	Comment	
PLM	9/01/2020	Green	0.0% 100.0%	None Detected		
Client Sample ID:	6.2-Mastic				Lab Sample ID:	672001440-0017A
Sample Description:	104 Henderson/VFT - gr	een with green and whi	te marks - living room			
	Analyzed		Non-Asbestos			
TEST	Date	Color	Fibrous Non-Fibrous	Asbestos	Comment	
PLM	9/01/2020	Black	0.0% 100.0%	None Detected		
Client Sample ID:	6.3-VFT				Lab Sample ID:	672001440-0018
Sample Description:	104 Henderson/VFT - gr	een with green and whi	te marks - living room			
	Analyzed		Non-Asbestos			
TEST	Date	Color	Fibrous Non-Fibrous	Asbestos	Comment	
PLM	9/01/2020	Green	0.0% 100.0%	None Detected		
Client Sample ID:	6.3-Mastic				Lab Sample ID:	672001440-0018A
Sample Description:	104 Henderson/VFT - gr	een with green and whi	te marks - living room		·	
	Analyzed		Non-Asbestos			
TEST	Date	Color	Fibrous Non-Fibrous	Asbestos	Comment	
PLM	9/01/2020	Black	0.0% 100.0%	None Detected		
Client Sample ID:	7.1-VFT				Lab Sample ID:	672001440-0019
Sample Description:	104 Henderson/VFT - gr	ev with white and brown	n marks - entrance		•	
,		ey with white and brown				
TEAT	Analyzed	0.1	Non-Asbestos		0	
TEST	Date	Color Brown/Croy/Mhito	Fibrous Non-Fibrous	Asbestos	Comment	
PLM 	9/01/2020	Brown/Gray/White	0.0% 100.0%	None Detected		
Client Sample ID:	7.1-Leveler				Lab Sample ID:	672001440-0019A
Sample Description:	104 Henderson/VFT - gr	ey with white and browi	n marks - entrance			
Sample Description:	104 Henderson/VFT - gr	ey with white and browi	n marks - entrance  Non-Asbestos			

9/01/2020

PLM

White

0.0%

100.0%

None Detected



22 Antares Drive Suite 102 Ottawa, ON K2E 7Z6 Phone/Fax: (343) 882-6076 / (343) 882-6077 http://www.EMSL.com / ottawalab@EMSL.com EMSL Canada Order 672001440
Customer ID: 55CTCS25B
Customer PO: 0Z2-021101
Project ID: Ottawa DSS

# Test Report: Asbestos Analysis of Bulk Materials for Ontario Regulation 278/05 via EPA600/R-93/116 Method

			PA600/R-93/116 Met	noa		
Client Sample ID:	7.2-VFT				Lab Sample ID:	672001440-0020
Sample Description:	104 Henderson/VFT - gre	ey with white and browr	n marks - entrance			
	Analyzed		Non-Asbestos			
TEST	Date	Color	Fibrous Non-Fibrous	Asbestos	Comment	
PLM	9/01/2020	Brown/Gray/White	0.0% 100.0%	None Detected		
Client Sample ID:	7.2-Leveler				Lab Sample ID:	672001440-0020A
Sample Description:	104 Henderson/VFT - gre	ey with white and browr	n marks - entrance			
	Analyzed		Non-Asbestos			
TEST	Date	Color	Fibrous Non-Fibrous	Asbestos	Comment	
PLM	9/01/2020	White	0.0% 100.0%	None Detected		
Client Sample ID:	7.2-Mastic				Lab Sample ID:	672001440-0020B
Sample Description:	104 Henderson/VFT - gre	ey with white and browr	n marks - entrance			
	Analyzed		Non-Asbestos			
TEST	Date	Color	Fibrous Non-Fibrous	Asbestos	Comment	
PLM	9/01/2020	Black	5.0% 95.0%	None Detected	Result includes a inseparable attach	
Client Sample ID:	7.3				Lab Sample ID:	672001440-0021
Sample Description:	104 Henderson/VFT - gre	ey with white and browr	n marks - entrance			
TEOT	Analyzed	0.1	Non-Asbestos		0	
TEST	Date	Color	Fibrous Non-Fibrous	Asbestos	Comment	
PLM	9/01/2020	Brown/Gray/White	0.0% 100.0%	None Detected		
Client Sample ID:	8.1				Lab Sample ID:	672001440-0022
Sample Description:	104 Henderson/Plaster					
	Analyzed		Non-Asbestos			
TEST	Date	Color	Fibrous Non-Fibrous	Asbestos	Comment	
PLM	9/01/2020	Brown/Gray/White	8.0% 92.0%	None Detected	Sample is drywall	and joint compound.
Client Sample ID:	8.2				Lab Sample ID:	672001440-0023
Sample Description:	104 Henderson/Plaster					
	Analyzed		Non-Asbestos			
TEST	Date	Color	Fibrous Non-Fibrous	Asbestos	Comment	
PLM	9/01/2020	3rown/White/Beige	5.0% 93.0%	2% Chrysotile	Result includes a inseparable attach compound.	small amount of ned drywall and joint
Client Sample ID:	8.3				Lab Sample ID:	672001440-0024
Sample Description:	104 Henderson/Plaster					
	Analyzed		Non-Asbestos			
TEST	Date	Color	Fibrous Non-Fibrous	Asbestos	Comment	
PLM	9/01/2020		Positi	ve Stop (Not Analyzed)		
Client Sample ID:	8.4				Lab Sample ID:	672001440-0025
Sample Description:	104 Henderson/Plaster					
	Analyzed		Non-Asbestos			
TECT	D-4-	0-1	Fiberes New Fiberes	Ashastas	C	

Fibrous Non-Fibrous

Date

9/01/2020

Color

**TEST** 

PLM

Comment

**Asbestos** 

Positive Stop (Not Analyzed)



22 Antares Drive Suite 102 Ottawa, ON K2E 7Z6 Phone/Fax: (343) 882-6076 / (343) 882-6077 http://www.EMSL.com / ottawalab@EMSL.com EMSL Canada Order 672001440
Customer ID: 55CTCS25B
Customer PO: 0Z2-021101
Project ID: Ottawa DSS

# Test Report: Asbestos Analysis of Bulk Materials for Ontario Regulation 278/05 via EPA600/R-93/116 Method

			T AUUU/IX	-93/110 WEUI	<del>ou</del>		
Client Sample ID:	8.5	Lab Sample ID:	672001440-0026				
ample Description:	104 Henderson/Plaster						
TEOT	Analyzed	0.1		Asbestos	A - In 4	C	
TEST PLM	9/01/2020	Color	Fibrous	Non-Fibrous	Asbestos	Comment	
LIVI				POSITIVE	Stop (Not Analyzed)		
Client Sample ID:	8.6					Lab Sample ID:	672001440-0027
Sample Description:	104 Henderson/Plaster						
	Amalumad		Nam	Ashastas			
TEST	Analyzed Date	Color		Asbestos Non-Fibrous	Asbestos	Comment	
PLM	9/01/2020		1 151 040		Stop (Not Analyzed)		
						Lab Sample ID:	672001440-0028
Client Sample ID:	8.7					Lab Sample ID.	072001440-0028
Sample Description:	104 Henderson/Plaster						
	Analyzed		Non-	Asbestos			
TEST	Date	Color		Non-Fibrous	Asbestos	Comment	
PLM	9/01/2020			Positive	Stop (Not Analyzed)		
Client Sample ID:	9.1-VSF					Lab Sample ID:	672001440-0029
Sample Description:	104 Henderson/VSF - brow	vn and white - Roon	n B - 3rd floor			,	
, ,	TO THOMASICOM VOI	Trana Willo Ttoon	1 B GIG HOOF				
	Analyzed		Non-	Asbestos			
TEST	Date	Color	Fibrous	Non-Fibrous	Asbestos	Comment	
PLM	9/01/2020	Brown/Black	30.0%	70.0%	None Detected		
Client Sample ID:	9.1-Mastic					Lab Sample ID:	672001440-0029A
Sample Description:	104 Henderson/VSF - brow	vn and white - Roon	n B - 3rd floor				
	Analyzed			Asbestos			
TEST	Date	Color		Non-Fibrous	Asbestos	Comment	
PLM 	9/01/2020	Tan	0.0%	100.0%	None Detected		
Client Sample ID:	9.2-VSF					Lab Sample ID:	672001440-0030
Sample Description:	104 Henderson/VSF - brow	vn and white - Roon	n B - 3rd floor				
TECT	Analyzed	C-1		Asbestos	A a b a - 4	Comment	
TEST PLM	9/01/2020	Color Brown/Black	30.0%	Non-Fibrous 70.0%	Asbestos  None Detected	Comment	
		DIOWII/DIACK	30.0 /0	7 0.0 70	None Detected		070004446 2222
Client Sample ID:	9.2-Mastic					Lab Sample ID:	672001440-0030A
Sample Description:	104 Henderson/VSF - brow						
	Analyzed		Man	Asbestos			
TEST	•			Asbestos	Comment		
PLM	9/01/2020	Tan	0.0%	100.0%	None Detected		
						Lab Sample ID:	672001440-0031
Client Sample ID:						Las Sample ID.	0.2001 <del>11</del> 0-0031
Sample Description:	104 Henderson/VSF - brow	vn and wnite - Roon	i B - 3rd floor				
	Analyzed		Non-	Asbestos			
	Analyzou		14511	Non-Fibrous			

9/01/2020

Brown/Black

30.0%

70.0%

None Detected

PLM



Client Sample ID:

#### EMSL Canada Inc.

22 Antares Drive Suite 102 Ottawa, ON K2E 7Z6 Phone/Fax: (343) 882-6076 / (343) 882-6077 http://www.EMSL.com / ottawalab@EMSL.com EMSL Canada Order 672001440
Customer ID: 55CTCS25B
Customer PO: 0Z2-021101
Project ID: Ottawa DSS

Lab Sample ID:

672001440-0032

# Test Report: Asbestos Analysis of Bulk Materials for Ontario Regulation 278/05 via EPA600/R-93/116 Method

Client Sample ID:9.3-Mastic672001440-0031ASample Description:104 Henderson/VSF - brown and white - Room B - 3rd floor

Analyzed Non-Asbestos
TEST Date Color Fibrous Non-Fibrous Asbestos Comment

PLM 9/01/2020 Tan 0.0% 100.0% None Detected

Sample Description: 104 Henderson/Brown wallpaper - 3rd floor - Room A

 Analyzed
 Non-Asbestos

 TEST
 Date
 Color
 Fibrous
 Non-Fibrous
 Asbestos
 Comment

 PLM
 9/01/2020
 Brown/White
 85.0%
 15.0%
 None Detected

Client Sample ID: 10.2 Lab Sample ID: 672001440-0033

Sample Description: 104 Henderson/Brown wallpaper - 3rd floor - Room A

10.1

Analyzed Non-Asbestos **TEST** Date Fibrous Non-Fibrous Comment Color Ashestos PLM 9/01/2020 Brown 85.0% 15.0% None Detected 10.3 Lab Sample ID: 672001440-0034 Client Sample ID:

Sample Description: 104 Henderson/Brown wallpaper - 3rd floor - Room A

 Analyzed
 Non-Asbestos

 TEST
 Date
 Color
 Fibrous
 Non-Fibrous
 Asbestos
 Comment

 PLM
 9/01/2020
 Brown
 85.0%
 15.0%
 None Detected

Client Sample ID: 11.1 Lab Sample ID: 672001440-0035

Sample Description: 104 Henderson/Wallpaper - Room A - 2nd floor

Analyzed Non-Asbestos TEST Date Fibrous Non-Fibrous Comment Color Asbestos PLM 9/01/2020 Brown/White 95.0% 5.0% None Detected Lab Sample ID: 672001440-0036 Client Sample ID:

Sample Description: 104 Henderson/Wallpaper - Room A - 2nd floor

 Analyzed
 Non-Asbestos

 TEST
 Date
 Color
 Fibrous
 Non-Fibrous
 Asbestos
 Comment

 PLM
 9/01/2020
 Brown/White
 95.0%
 5.0%
 None Detected

Client Sample ID: 11.3 Lab Sample ID: 672001440-0037

Sample Description: 104 Henderson/Wallpaper - Room A - 2nd floor

Analyzed Non-Asbestos
TEST Date Color Fibrous Non-Fibrous Asbestos Comment

PLM 9/01/2020 Brown/White 95.0% 5.0% None Detected

Client Sample ID: 12.1 Lab Sample ID: 672001440-0038

Sample Description: 104 Henderson/DJC

Analyzed Non-Asbestos **TEST** Date Color **Fibrous** Non-Fibrous Asbestos Comment PLM Tan/White Result includes a small amount of 9/01/2020 0.0% 100.0% None Detected inseparable attached paint.



22 Antares Drive Suite 102 Ottawa, ON K2E 7Z6 Phone/Fax: (343) 882-6076 / (343) 882-6077 http://www.EMSL.com / ottawalab@EMSL.com EMSL Canada Order 672001440
Customer ID: 55CTCS25B
Customer PO: 0Z2-021101
Project ID: Ottawa DSS

# Test Report: Asbestos Analysis of Bulk Materials for Ontario Regulation 278/05 via EPA600/R-93/116 Method

		t	:PA600/R-93/116 Meth	noa		
Client Sample ID:	12.2				Lab Sample ID:	672001440-0039
Sample Description:	104 Henderson/DJC					
	Analyzed		Non-Asbestos			
TEST	Date	Color	Fibrous Non-Fibrous	Asbestos	Comment	
PLM	9/01/2020	White	0.0% 100.0%	None Detected		
Client Sample ID:	12.3				Lab Sample ID:	672001440-0040
Sample Description:	104 Henderson/DJC					
TEST	Analyzed Date	Color	Non-Asbestos Fibrous Non-Fibrous	Asbestos	Comment	
PLM	9/01/2020	White	0.0% 100.0%	None Detected	Comment	
		Wille	0.070 100.070	None Detected		070004440 0044
Client Sample ID:	13.1				Lab Sample ID:	672001440-0041
Sample Description:	104 Henderson/CT - pinho	oles with small fissu	res - living room			
	Analyzod		Non-Asbestos			
TEST	Analyzed Date	Color	Fibrous Non-Fibrous	Asbestos	Comment	
PLM	9/01/2020	Gray/White	75.0% 25.0%	None Detected		
Client Sample ID:	13.2				Lab Sample ID:	672001440-0042
Sample Description:		les with small fissu	noo living noom		Lub Gample 15.	072001440 0042
oampie Description.	104 Henderson/CT - pinho	oles with small lissu	res - living room			
	Analyzed		Non-Asbestos			
TEST	Date	Color	Fibrous Non-Fibrous	Asbestos	Comment	
PLM	9/01/2020	Gray/White	75.0% 25.0%	None Detected		
Client Sample ID:	13.3				Lab Sample ID:	672001440-0043
Sample Description:	104 Henderson/CT - pinho	oles with small fissu	res - living room		•	
	F					
	Analyzed		Non-Asbestos			
TEST	Date	Color	Fibrous Non-Fibrous	Asbestos	Comment	
PLM	9/01/2020	Gray/White	75.0% 25.0%	None Detected		
Client Sample ID:	14.1				Lab Sample ID:	672001440-0044
Sample Description:	104 Henderson/CT - pinho	les with large fissur	es - hallway - 1st floor			
	Analyzed		Non-Asbestos			
TEST	Date	Color	Fibrous Non-Fibrous	Asbestos	Comment	
PLM	9/01/2020	Gray/White	75.0% 25.0%	None Detected		
Client Sample ID:	14.2				Lab Sample ID:	672001440-0045
Sample Description:	104 Henderson/CT - pinho	oles with large fissur	es - hallway - 1st floor			
TEAT	Analyzed	0.1	Non-Asbestos		0	
PLM	9/01/2020	Color Gray/White	Fibrous Non-Fibrous 75.0% 25.0%	Asbestos  None Detected	Comment	
		Gray/Wille	13.0 /0 Z3.070	None Detected		
Client Sample ID:					Lab Sample ID:	672001440-0046
Sample Description:	104 Henderson/CT - pinho	oles with large fissur	res - hallway - 1st floor			
	A		Nam Astrodos			
TEST	Analyzed Date	Color	Non-Asbestos Fibrous Non-Fibrous	Asbestos	Comment	
11.01	Date	50101	ribious Moll-Fiblious	Manearoa	Comment	

9/01/2020

Gray/White

75.0%

25.0%

None Detected

PLM



22 Antares Drive Suite 102 Ottawa, ON K2E 7Z6 Phone/Fax: (343) 882-6076 / (343) 882-6077 http://www.EMSL.com / ottawalab@EMSL.com EMSL Canada Order 672001440
Customer ID: 55CTCS25B
Customer PO: 0Z2-021101
Project ID: Ottawa DSS

Test Report: Asbestos Analysis of Bulk Materials for Ontario Regulation 278/05 via EPA600/R-93/116 Method

Analyst(s):	
Jose Sanchez PLM (58)	
Reviewed and approved by:	SomBall

Simon Parent, Laboratory Manager or Other Approved Signatory

None Detected = <0.1%. EMSL maintains liability limited to cost of analysis. This report relates only to the samples reported above and may not be reproduced, except in full, without written approval by EMSL. EMSL bears no responsibility for sample collection activities or analytical method limitations. Interpretation and use of test results are the responsibility of the client. Samples received in good condition unless otherwise noted. This report must not be used to claim product endorsement by NVLAP of any agency or the U.S. Government

Samples analyzed by EMSL Analytical, Inc. Rochester, NY

Initial report from: 09/01/202015:59:37



115 Walgreen Rd RR 3

Carp, ON K0A 1L0

#### **EMSL Canada Inc.**

2756 Slough Street, Mississauga, ON L4T 1G3

Phone/Fax: (289) 997-4602 / (289) 997-4607

http://www.EMSL.com torontolab@emsl.com

Attn: Stefan Holik
McIntosh Perry Consulting Engineers Ltd

Phone: (613) 836-2184

Fax:

Received: 8/26/2020 11:08 AM

EMSL Canada Or

CustomerID:

CustomerPO:

ProjectID:

552010428

55CTCS25B

0Z2-021101

Ottawa DSS

Collected:

Project: University of Ottawa 0Z2-021101 "Ottawa DSS - 104 Henderson

### Test Report: Lead in Paint Chips by Flame AAS (SW 846 3050B/7000B)\*

Client SampleDescription	Collected Analyzed	Weight	RDL	Lead Concentration
PB1 552010428-0001	8/27/2020 Site: 104 Henderson - maroon floor - 3rd floor	0.2425 g	0.0082 % wt	0.049 % wt
PB2 552010428-0002	8/27/2020 Site: 104 Henderson - white wall - kitchen	0.2482 g	0.040 % wt	1.1 % wt
PB3 552010428-0003	8/27/2020 Site: 104 Henderson - beige wall - porch room	0.2426 g	0.0082 % wt	0.013 % wt
PB4 552010428-0004	8/27/2020 Site: 104 Henderson - green door - front door	0.2422 g	0.17 % wt	4.0 % wt
PB5 552010428-0005	8/27/2020 Site: 104 Henderson - light grey floor - 3rd floor	0.2456 g	0.0081 % wt	<0.0081 % wt
PB6 552010428-0006	8/27/2020 Site: 104 Henderson - brown wall - 3rd floor	0.2432 g	0.0082 % wt	0.019 % wt
PB7 552010428-0007	8/27/2020 Site: 104 Henderson - grey stairs - second floor stairs	0.2429 g	0.0082 % wt	0.19 % wt
PB8 552010428-0008	8/27/2020 Site: 104 Henderson - purple stairs - basement stairs	0.2497 g	0.0080 % wt	0.14 % wt

Rowena Fanto, Lead Supervisor or other approved signatory

EMSL maintains liability limited to cost of analysis. Interpretation and use of test results are the responsibility of the client. This report relates only to the samples reported above, and may not be reproduced, except in full, without written approval by EMSL. EMSL bears no responsibility for sample collection activities or analytical method limitations. The report reflects the samples as received. Results are generated from the field sampling data (sampling volumes and areas, locations, etc.) provided by the client on the Chain of Custody. Samples are within quality control criteria and met method specifications unless otherwise noted.

Analysis following Lead in Paint by EMSL SOP/Determination of Environmental Lead by FLAA. Reporting limit is 0.008% wt based on the minimum sample weight per our SOP. "<" (less than) result signifies the analyte was not detected at or above the reporting limit. Measurement of uncertainty is available upon request. Definitions of modifications are available upon request.

Samples analyzed by EMSL Canada Inc. Mississauga, ON AIHA-LAP, LLC - ELLAP #196142

### **APPENDIX D**

**Site Photographs** 



Photo 1: View of typical finishes observed at the building located at 104 Henderson Avenue.



Photo 2: View of typical finishes observed at the building located at 104 Henderson Avenue.



the building located at 104 Henderson Avenue.



4: View of asbestoscontaining ceiling
plaster observed to
be in fair condition in
Room B on the 1<sup>st</sup>
floor of the subject
building.



Photo 5: View of asbestoscontaining ceiling plaster observed in poor condition in the hallway on the 2<sup>nd</sup> floor of the subject building



View of leadcontaining beige paint observed to be in fair condition in Room A on the 2<sup>nd</sup> floor of the subject building.



Photo 7: View of leadcontaining maroon
paint observed to be
in poor condition in
Room B on the 3<sup>rd</sup>
floor of the subject

building.



Photo 8: View of waterdamaged ceiling tile observed in the living room on the 1<sup>st</sup> floor of the subject building,



**Photo 9:** Typical view of smoke detectors containing radioactive materials.

McINTOSH PERRY 3

### **APPENDIX E**

**Asbestos-Containing Materials Checklists** 

Floor/Level	Room	Type of ACM	Description	Asbestos Confirmed/ Suspected	Friable/Non-Friable	Damaged/ Deteriorated	Accessibility	Level of Work Near Material	Approx. Quantity	Unit	Recommended Action	Estimated Abatement Cost	Comments
0	Throughout the Subject Floor	Paper Duct Insulation	-	Confirmed	Friable	Good Condition	Moderate	Low	25	SF	Manage in Place		
0	Throughout the Subject Floor	Wall & Ceiling Plaster	Brown/White/Beige	Confirmed	Friable	Good Condition	Easy	Low	-	-	Manage in Place		
1	101	Ceiling Plaster	White	Suspected	Friable	Fair Condition	Easy	Low	5	SF	Monitor Condition of Material. Consider Removal or Repair.		
1	101B	Wall Plaster	White	Suspected	Friable	Poor Condition	Easy	Low	1	SF	Remove Following Type 2 Abatement Procedures	\$600.00	
1	102	Ceiling Plaster	White	Suspected	Friable	Fair Condition	Easy	Low	5	SF	Monitor Condition of Material. Consider Removal or Repair.		
1	Throughout the Subject Floor	Wall & Ceiling Plaster	Brown/White/Beige	Confirmed	Friable	Good Condition	Easy	Low	-	ı	Manage in Place		
2	207	Wall Plaster	Beige	Confirmed	Friable	Poor Condition	Easy	Low	3	SF	Remove Following Type 2 Abatement Procedures	\$600.00	
2	204	Wall Plaster	Beige	Confirmed	Friable	Poor Condition	Easy	Low	1	SF	Remove Following Type 2 Abatement Procedures	\$600.00	
2	200	Ceiling Plaster	Beige	Confirmed	Friable	Poor Condition	Easy	Low	2	LF	Remove Following Type 2 Abatement Procedures	\$600.00	
2	201	Ceiling Plaster	Beige	Confirmed	Friable	Poor Condition	Easy	Low	2	LF	Remove Following Type 2 Abatement Procedures	\$600.00	
2	Throughout the Subject Floor	Wall & Ceiling Plaster	Brown/White/Beige	Confirmed	Friable	Good Condition	Easy	Low	-	-	Manage in Place		
3	303	Wall Plaster	Grey	Confirmed	Friable	Poor Condition	Easy	Low	4	SF	Remove Following Type 2 Abatement Procedures	\$600.00	
3	302	Wall Plaster	White	Confirmed	Friable	Poor Condition	Easy	Low	5	SF	Remove Following Type 2 Abatement Procedures	\$600.00	

1

Floor/Level	Room	Type of ACM	Description	Asbestos Confirmed/ Suspected	Friable/Non-Friable	Damaged/ Deteriorated	Accessibility	Level of Work Near Material	Approx. Quantity	Unit	Recommended Action	Estimated Abatement Cost	Comments
3	302	Ceiling Plaster	Beige	Confirmed	Friable	Poor Condition	Easy	Low	6	SF	Remove Following Type 2 Abatement Procedures	\$600.00	
3	Throughout the Subject Floor	Wall & Ceiling Plaster	Brown/White/Beige	Confirmed	Friable	Good Condition	Easy	Low	-	-	Manage in Place		
3	Throughout the Subject Floor	Wall & Ceiling Plaster	Brown/White/Beige	Confirmed	Friable	Poor Condition	Easy	Low	6	SF	Remove Following Type 3 Abatement Procedures	\$1,500.00	
3	Exterior	Roofing Materials	N/A	Suspected	-	Good Condition	Difficult	Low			Manage in Place		
All	Throughout Subject Building	Ceramic Floor Tile Grout	Grey	Suspected	-	Good Condition	Easy	Low	-	-	Manage in Place		
All	Throughout Subject Building	Ceramic Wall Tile Grout	Grey	Suspected	-	Good Condition	Easy	Low	-	-	Manage in Place		



### **APPENDIX F**

**Hazardous Containing Materials Checklists** 

Floor/Level	Location	DS Type	Component	Colour	Condition	Manufacturer	Ouantity #	Unit	Suspected/ Confirmed	Recommended Action	Estimated Abatement Cost	Comments
0	ВО	Lead	Hand Railing Paint	Purple	Good Condition	-	-	1	Confirmed	Manage in Place		
1	Front Door	Lead	Door Paint	Green	Good Condition	-	-	-	Confirmed	Manage in Place		
1	104	Water Damage	Ceiling Tiles	White	Poor Condition	-	1	С	Confirmed	Should be replaced as part of regular maintenance.		
1	Throughout	Lead	Wall Paint	White	Good Condition	-	-		Confirmed	Manage in Place		
1	105	Ozone Depleting Substances (ODS)	Refrigerator	N/A	Good Condition	Camco	-	-	Confirmed	Manage in Place		Refrigerant R112
2	207	Lead	Wall Paint	Beige	Poor Condition	-	50	SF	Confirmed	Paint must be removed and/or stabilized following Class 1/2 or Type 1/2 lead Procedures as per MOL and EACC Guidelines.	\$1,200.00	
2	201	Lead	Hand Railing Paint	Grey	Good Condition	-	-	-	Confirmed	Manage in Place		
2	204	Lead	Wall Paint	Beige	Poor Condition	-	3	SF	Confirmed	Paint must be removed and/or stabilized following Class 1/2 or Type 1/2 lead Procedures as per MOL and EACC Guidelines.	\$600.00	
2	204	Lead	Window Frame Paint	Beige	Fair Condition	-	1	SF	Confirmed	Manage in Place. If affected by renovation/demolition, must be removed and disposed of as per EACC Guidelines.		



Floor/Level	Location	DS Type	Component	Colour	Condition	Manufacturer	Quantity #	Unit	Suspected/ Confirmed	Recommended Action	Estimated Abatement Cost	Comments
2	205	Lead	Wall Paint	White	Good Condition	-	-	1	Confirmed	Manage in Place		
2	205	Ozone Depleting Substances (ODS)	Refrigerator	N/A	Good Condition	Camco	•	ı	Confirmed	Manage in Place		Refrigerant R134a
3	303	Lead	Ceiling Paint	White	Poor Condition	-	2	SF	Confirmed	Paint must be removed and/or stabilized following Class 1/2 or Type 1/2 lead Procedures as per MOL and EACC Guidelines.	\$600.00	
3	303	Lead	Ceiling Paint	White	Poor Condition	-	2	LF	Confirmed	Paint must be removed and/or stabilized following Class 1/2 or Type 1/2 lead Procedures as per MOL and EACC Guidelines.	\$600.00	
3	303	Lead	Ceiling Paint	Grey	Poor Condition	-	4	SF	Confirmed	Paint must be removed and/or stabilized following Class 1/2 or Type 1/2 lead Procedures as per MOL and EACC Guidelines.	\$600.00	
3	302	Lead	Floor Paint	Maroon	Fair Condition	ı	4	SF	Confirmed	Monitor Condition of Material. Consider Removal or Repair.		
3	302	Lead	Window Frame Paint	White	Fair Condition	-	2	SF	Confirmed	Monitor Condition of Material. Consider Removal or Repair.		
3	301A	Lead	Ceiling Paint	White	Poor Condition	-	2	SF	Confirmed	Paint must be removed and/or stabilized following Class 1/2 or Type 1/2 lead Procedures as per MOL and EACC Guidelines.	\$600.00	

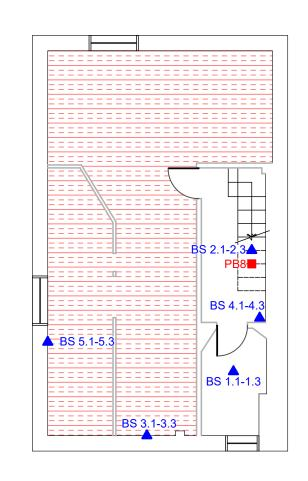


Floor/Level	Location	DS Type	Component	Colour	Condition	Manufacturer	Quantity #	Unit	Suspected/ Confirmed	Recommended Action	Estimated Abatement Cost	Comments
3	301	Lead	Wall Paint	White	Poor Condition	-	5	LF	Confirmed	Paint must be removed and/or stabilized following Class 1/2 or Type 1/2 lead Procedures as per MOL and EACC Guidelines.	\$600.00	
3	301	Lead	Wall Paint	White	Fair Condition	-	3	SF	Confirmed	Monitor Condition of Material. Consider Removal or Repair.		
3	Throughout	Lead	Wall Paint	Brown	Good Condition	-	-	-	Confirmed	Manage in Place		
3	Throughout	Lead	Floor Paint	Maroon	Good Condition	-	-	-	Confirmed	Manage in Place		
3	301A	Water Damage	Drywall	White	Poor Condition	-	2	SF	Confirmed	Must be removed following Level I mould remediation procedures, as per EACC Guidelines	\$600.00	
All	Throughout Subject Building	Radioactive Material	Smoke Detector	N/A	Good Condition	N/A	-	-	Confirmed	Manage in Place		
All	Throughout Subject Building	Polychlorinated Biphenyls (PCBs)	Light Ballast	N/A	Good Condition	N/A	-	-	Suspected	Manage in Place		
All	Throughout Subject Building	Silica	Concrete, Mortar, Etc.	N/A	Good Condition	N/A	-	-	Confirmed	Manage in Place		
All	Throughout Subject Building	Mercury	Fluorescent Light Tubes	N/A	Good Condition	N/A	-	-	Confirmed	Manage in Place		



### **APPENDIX G**

**Site Sampling & Location Plans** 



6240 HIGHWAY 7 SUITE 200 WOODBRIDGE ON L4H 4G3 Tel: 905.856.5200 Fax: 905.695.0221 Toll Free: 1.888.348.8991 www.mcintoshperry.com

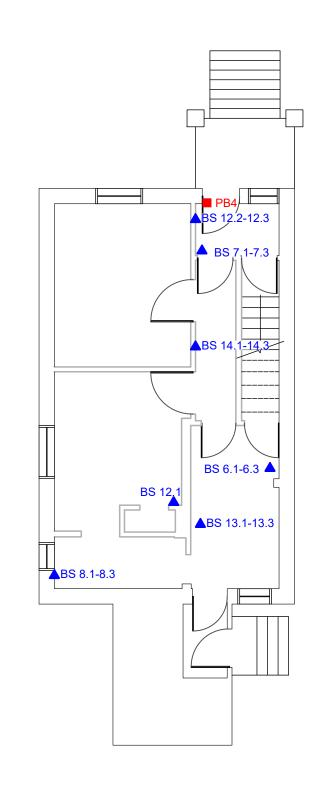
THE CONTRACTOR SHALL CHECK AND VERIFY ALL DIMENSIONS, REPORT ALL ERRORS AND OMISSIONS TO THE CONSULTANTS, PRIOR TO PROCEEDING WITH ANY WORKS.

#### Legend:

▲Asbestos Bulk Sample □Lead Paint Sample <LOD ■Lead Paint Sample >LOD ACM Mechanical Insulation

**NOTES:** ACM wall and ceiling plaster is present throughout the building.

CLIENT:	UNIVERSITY OF OTTAWA	SAMPLE LOCATIONS BASEMENT							
PROJECT: 104 HENDERSON DESIGNATED SUBSTANCE SURVEY	SCALE:	1:100	DATE: JANUARY 14, 2021	REV. NO.	DESCRIPTION	DATE	BY	APPE	
	DRAWN:	K.B.	CHECKED: J.T.	DRAWIN NUMBE	NG R: A0		RE'	V.:	



### McINTOSH PERRY

6240 HIGHWAY 7 SUITE 200 WOODBRIDGE ON L4H 4G3 Tel: 905.856.5200 Fax: 905.695.0221 Toll Free: 1.888.348.8991 www.mcintoshperry.com

THE CONTRACTOR SHALL CHECK AND VERIFY ALL DIMENSIONS, REPORT ALL ERRORS AND OMISSIONS TO THE CONSULTANTS, PRIOR TO PROCEEDING WITH ANY WORKS.

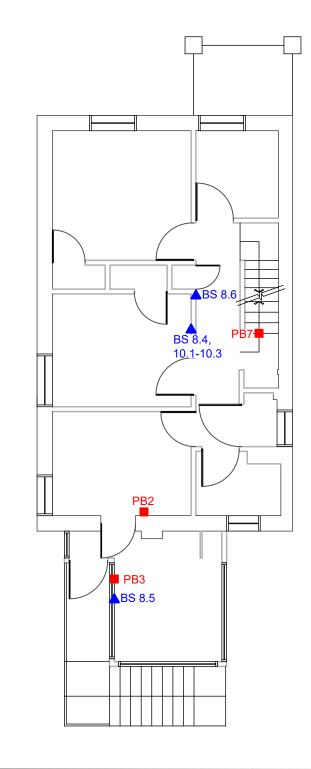
#### Legend:

▲Asbestos Bulk Sample

□Lead Paint Sample <LOD ■Lead Paint Sample >LOD

**NOTES:** ACM wall and ceiling plaster is present throughout the building.

UNIVERSITY OF OTTAWA	SAMPLE LOCATIONS GROUND FLOOR					
PROJECT: 104 HENDERSON DESIGNATED SUBSTANCE SURVEY	SCALE: I:100	DATE: JANARY 14, 2021				
	1.100	OANAINT 14, EULT	REV. NO.	DESCRIPTION	DATE	В
	DRAWN: K.B.	CHECKED: J.T.	DRAWING NUMBER: AI			



6240 HIGHWAY 7 SUITE 200 WOODBRIDGE ON L4H 4G3
Tel: 905.856.5200 Fax: 905.695.0221
Toll Free: 1.888.348.8991 www.mcintoshperry.com

THE CONTRACTOR SHALL CHECK AND VERIFY ALL DIMENSIONS, REPORT ALL ERRORS AND OMISSIONS TO THE CONSULTANTS, PRIOR TO PROCEEDING WITH ANY WORKS.

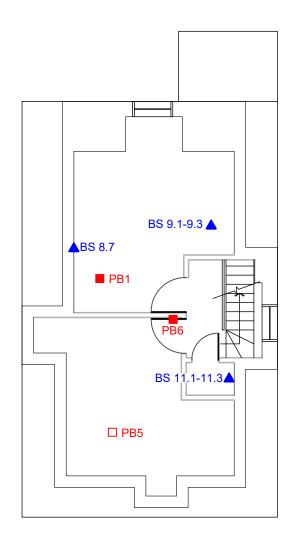
### Legend:

▲Asbestos Bulk Sample
□Lead Paint Sample <LOD

■Lead Paint Sample <LOD
■Lead Paint Sample >LOD

**NOTES:** ACM wall and ceiling plaster is present throughout the building.

UNIVERSITY OF OTTAWA	SAMPLE LOCATIONS SECOND FLOOR						
PROJECT: 104 HENDERSON DESIGNATED SUBSTANCE SURVEY	SCALE: I:100	DATE: JANUARY 14, 2021	REV. NO.	DESCRIPTION	DATE	BY	APPD.
	DRAWN: K.B.	CHECKED: J.T.	DRAWIN NUMBER	NG R: A2	•	REV	<i>i</i> .:



6240 HIGHWAY 7 SUITE 200 WOODBRIDGE ON L4H 4G3
Tel: 905.856.5200 Fax: 905.695.0221
Toll Free: 1.888.348.8991 www.mcintoshperry.com

THE CONTRACTOR SHALL CHECK AND VERIFY ALL DIMENSIONS, REPORT ALL ERRORS AND OMISSIONS TO THE CONSULTANTS, PRIOR TO PROCEEDING WITH ANY WORKS.

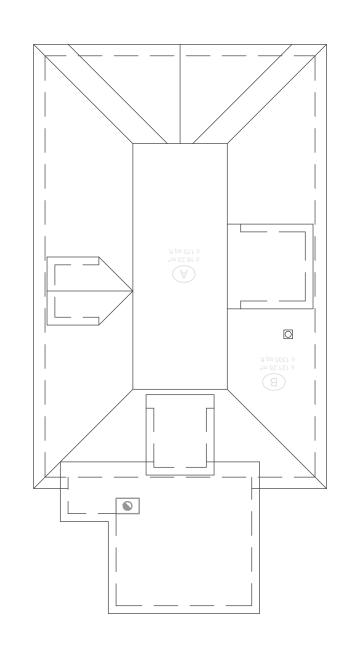
#### Legend:

▲Asbestos Bulk Sample
□Lead Paint Sample <LOD

■Lead Paint Sample <LOD
■Lead Paint Sample >LOD

**NOTES:** ACM wall and ceiling plaster is present throughout the building.

UNIVERSITY OF OTTAWA	SAMPLE LOCATIONS THIRD FLOOR							
PROJECT: 104 HENDERSON DESIGNATED SUBSTANCE SURVEY	SCALE:	1:100	DATE: JANUARY 14, 2021	REV. NO.	DESCRIPTION	DATE	BY	APPD.
	DRAWN:	K.B.	CHECKED: J.T.	DRAWIN	IG ^ 3	DAIL	REV	



6240 HIGHWAY 7 SUITE 200 WOODBRIDGE ON L4H 4G3 Tel: 905.856.5200 Fax: 905.695.0221 Toll Free: 1.888.348.8991 www.mcintoshperry.com

THE CONTRACTOR SHALL CHECK AND VERIFY ALL DIMENSIONS, REPORT ALL ERRORS AND OMISSIONS TO THE CONSULTANTS, PRIOR TO PROCEEDING WITH ANY WORKS.

▲Asbestos Bulk Sample

□Lead Paint Sample <LOD ■Lead Paint Sample >LOD

**NOTES:** ACM wall and ceiling plaster is present throughout the building.

CLIENT:	UNIVERSITY	OF	OTTAWA	

104 HENDERSON

DESIGNATED SUBSTANCE SURVEY

PROJECT:

### SAMPLE LOCATIONS FOURTH FLOOR

J.T.

SCALE:

DRAWN:

K.B.

DATE: 1:100 JANUARY 14, 2021 DESCRIPTION CHECKED:

DRAWING A4