HAZARDOUS MATERIALS SURVEY AND 2023 REASSESSMENT 74 TEMPLETON STREET, OTTAWA, ON



Project No.: Z2021101HZ/ CCC-230252-00

Prepared for:

University of Ottawa

Prepared by:

McIntosh Perry Limited (MPL)

MPL Contact:

John Tufts, Project Manager

Hazardous Materials / Environmental Health & Safety

T: 613-836-2184 E: j.tufts@mcintoshperry.com

Date:

X date, 2023

TABLE OF CONTENTS

REASSESS	MENT SURVEY 2023	I
EXECUTIV	'E SUMMARY	.II
1.0 IN	TRODUCTION	. 1
2.0 PR	OPERTY DESCRIPTION	. 2
3.0 FIN	IDINGS & RECOMMENDATIONS	. 2
Designa	ted Substances	. 2
3.1 A	Asbestos	. 2
3.1.1	Fireproofing	. 4
3.1.2	Mechanical Pipe Insulation	. 4
3.1.3	Flexible Duct Connector	. 5
3.1.4	Heat Shield or Heat Shield Insulation	. 5
3.1.5	Texture Finishes	. 5
3.1.6	Plaster	. 5
3.1.7	Drywall Joint Compound	. 5
3.1.8	Ceiling Tiles	. 5
3.1.9	Vinyl Floor Tiles	. 6
3.1.10	Vinyl Sheet Flooring	. 6
3.1.1	L Parquet Flooring	. 6
3.1.17	2 Brick Mortar	. 6
3.1.13	3 Concrete Block Mortar	. 7
3.1.14	1 Ceramic Wall / Floor Tile Grout	. 7
3.1.1	5 Transite (Asbestos Cement)	. 7
3.1.10	5 Caulking	. 7
3.1.1	7 Cementitious Coating	. 7
3.1.18	3 Fire Doors	. 7
3.1.19	Roofing Material	. 7
3.2	ead	. 8
3.2.1	Paint Finishes	. 8

3.2.	2	Battery Packs	9
3.3	Mei	cury	10
3.3.	1	Thermostat Switches	10
3.3.	2	Fluorescent Light Tubes	10
3.3.	.3	Pressure Gauges and Float Switches	11
3.4	Silic	α	11
Other	Haza	rdous Materials	12
3.5	Poly	rchlorinated Biphenyls (PCBs)	12
3.5.	1	Light Ballasts	12
3.5.	2	Transformers	12
3.6	Ozo	ne Depleting Substances (ODSs) and Other Halocarbon	12
3.7	Rad	ioactive Materials	12
3.8	Und	lerground and Above Ground Storage Tanks (USTs and ASTs)	13
3.9	Мо	ıld	13
3.9.	1	Mould	13
3.9.	2	Water Damage	13
4.0	SENE	RAL CONSIDERATIONS AND LIMITATIONS	15

Appendix A – Regulatory Requirements

Appendix B – Survey Methodology & Background Information

Appendix C – Laboratory Certificate of Analysis

Appendix D—Site Photographs

Appendix E – ACMs Checklist

Appendix F – Hazardous Materials Checklist

Appendix G – Site Sampling & Location Plans

REASSESSMENT SURVEY 2023

This building is unoccupied and has been since the previous reassessment in 2022. There are no changes to the quantity, condition or location of any previously identified Hazardous Building Materials, including asbestos.

EXECUTIVE SUMMARY

McIntosh Perry Limited (MPL) was retained by the University of Ottawa to complete a Hazardous Materials Survey for the building located at 74 Templeton Street, Ottawa, Ontario. The survey was conducted on August 19th, 2020. The Reassessment Survey was conducted on x date, 2023.

The purpose of the survey was to determine the presence of building materials containing Designated Substances and other hazardous materials, as defined under the Ontario Occupational Health and Safety Act. Designated Substances are eleven chemical agents prescribed under Ontario Regulation 490/09. In addition, a visual assessment was conducted for the presence of polychlorinated biphenyls (PCBs), radioactive materials, ozone-depleting substances (ODSs), other halocarbons and mould.

Based on the assessment conducted by MPL, the following asbestos-containing materials (ACMs) were identified or suspected to be present in the building:

Material Description Friable? Location Type of Asbestos Drywall **Throughout Building** Chrysotile **Vinyl Floor Tiles** Non-Friable **Throughout Building** Chrysotile Plaster Friable **Throughout Building** Chrysotile Ceiling Texture Coat Friable **Throughout Building** Chrysotile **Brick/ Stone Mortar Throughout Building** Suspected Concrete Block Mortar **Throughout Building** Suspected Ceramic Wall/ Floor Tile Grout **Throughout Building** Suspected **Roofing Materials** Suspected

Table A: Summary of Asbestos-Containing Materials Identified

Note: Please refer to the complete report for specific details and recommendations.

All repairs or removal of ACMs must be conducted according to Ontario Regulation 278/05, Regulation respecting Asbestos on Construction Projects and in Buildings and Repair Operations - made under the Occupational Health and Safety Act. Asbestos-containing waste must also be handled and disposed of according to Ontario Regulation 347/90 as amended – made under the Environmental Protection Act. Any suspect building materials encountered that were not assessed as part of this survey should be assumed to contain asbestos until proven otherwise by analytical testing;

Sub-trades working with or in close proximity to ACMs should be informed of their presence;

Given that ACMs have been identified and will likely remain in place, an Asbestos Management Plan is required, and an ACMs inventory must be kept on site. All ACMs must be routinely inspected to ensure no damage has occurred, and the inventory must be updated once in each 12-month period and as may be required based on expected changing site conditions, abatement and/or renovation activities.

Based on the assessment conducted by MPL, the following Designated Substances and Hazardous Materials were identified or suspected to be present in the building:

Table B: Summary of Designated Substances & Hazardous Materials Identified

Material Description	Location
Lead Paint	Throughout Building
Mercury Vapour	Specific Equipment
Silica	Throughout Building
PCBs	Specific Equipment
Ozone Depleting Substances	Specific Equipment
Radioactive Materials	Specific Equipment
Mould/Water Damaged Materials	Throughout Building

Note: Please refer to the complete report for specific details and recommendations.

Designated Substances area regulated under Ontario Regulation 490/09 — Designated Substances, made under the Ontario Health and Safety Act, which applies to controlling designated substances in the workplace.

In addition to Ontario Regulation 490/09, the following guidelines must also be adhered to when conducting work activities that involve disturbance of the materials mentioned above:

- Guideline: Lead on Construction Projects, issued April 2011 by the Occupational Health and Safety branch of the Ministry of Labour
- Guideline: Silica on Construction Projects issued April 2011 by the Occupational Health and Safety branch of the Ministry of Labour.
- Environmental Abatement Council of Canada (EACC) Lead Abatement Guidelines.

Prior to any renovations or demolition activities throughout the building, designated substances and hazardous materials must be decommissioned by a licensed contractor such that they are contained and not released to the environment during decommissioning as per O. Reg. 347/09- made under the Environmental Protection Act.

Any suspect building materials encountered not assessed as part of this survey should be assumed to contain designated substances until proven otherwise by analytical testing.

This report should be made available to contractors tendering on any renovation or demolition work. In turn, all contractors requesting tenders from subcontractors shall furnish this report to subcontractors.

This executive summary is not to be used alone. This report should be reviewed in its entirety.

McINTOSH PERRY iii

McINTOSH PERRY

X date, 2023

University of Ottawa

141 Louis-Pasteur Private Ottawa, Ontario K1N 1E3

Attention: Martine Bergeron, Senior Specialist, Occupational Health and Safety

Re: 74 Templeton Street, Ottawa, Ontario

Hazardous Materials Survey and 2023 Reassessment

McIntosh Perry Limited Reference No. Z2021101HZ/ CCC-230252-00

1.0 INTRODUCTION

In accordance with your instructions, McIntosh Perry Limited (MPL) carried out a Hazardous Materials Survey and 2023 Reassessment at the former commercial building located at 74 Templeton Street, Ottawa, Ontario. The site is situated on the east side of King Edward Avenue between Nelson Street and Sweetland Avenue. The survey of the building was conducted on August 20, 2020. **The Reassessment Survey was conducted on x date, 2023.**

via email: martine.bergeron@uottawa.ca

The purpose of the survey was to determine the presence of building materials containing Designated Substances and other hazardous materials, as defined under the Ontario Occupational Health and Safety Act. Designated Substances are eleven chemical agents prescribed under Ontario Regulation 490/09. In addition, a visual assessment was conducted for the presence of PCBs, radioactive materials, ODSs, other halocarbons and mould.

MPL completed the following,

- Visual review of the building to identify materials which could contain Designated Substances and hazardous materials;
- Bulk sampling and analysis of building materials suspected of containing asbestos (if required);
- Bulk sampling and analysis of representative paints and finishes suspected of containing lead (if required);
- Review of previously completed Hazardous Materials Survey(s) and historical building record(s); and,
- Recommendations for appropriate action where required.

2.0 PROPERTY DESCRIPTION

The subject building is a two-storey residential building. The building was constructed in 1944 and covers approximately 2,368 square feet. The subject building was observed to be constructed with a concrete block foundation, wood frame construction with brick cladding and asphalt shingle roof. The interior walls were plaster or drywall. Throughout the subject building, ceilings were observed to be either plaster, drywall or suspended ceiling tiles. The floors were generally a combination of vinyl floor tiles or parquet flooring.

3.0 FINDINGS & RECOMMENDATIONS

Designated Substances

3.1 Asbestos

Findings

A total of forty-two (42) bulk samples were collected during the survey and sent to an accredited laboratory for analysis. A summary of potential asbestos-containing samples collected along with the sample location, type and friability are presented in Table 1.

The Laboratory Certificates of Analysis for asbestos are included in Appendix C.

<u>Table 1:</u>
Asbestos Laboratory Results

Sample ID	Location	Material	Type and Content	Friability
BS 1.1	Room 103	Texture Coat (Ceiling)	None Detected	N/A
BS 1.2	Room 103	Texture Coat (Ceiling)	None Detected	N/A
BS 1.3	Room 103	Texture Coat (Ceiling)	None Detected	N/A
BS 2.1	Poom 102	VFT (12"x12"- Grey w/White Markings)	None Detected	N/A
D3 2.1	Room 103	Mastic (Yellow)	None Detected	IN/A
DC 2 2	Room 103	VFT (12"x12"- Grey w/White Markings)	None Detected	N1 / A
BS 2.2		KOOIII 103	Mastic (Yellow)	None Detected
DC 2 2	Room 103	VFT (12"x12"- Grey w/White Markings)	None Detected	NI/A
BS 2.3		Mastic (Yellow)	None Detected	N/A
BS 3.1	Room 103	VFT (12"x12"- White w/ Grey Markings)	None Detected	N/A
BS 3.1		Mastic (Yellow)	None Detected	IN/A
BS 3.2	Room 103	VFT (12"x12"- White w/ Grey Markings)	None Detected	N1 / A
B3 3.2		Mastic (Yellow)	None Detected	N/A
BS 3.3	Room 103	VFT (12"x12"- White w/ Grey Markings)	None Detected	NI/A
3.3 כמ		Mastic (Yellow)	None Detected	N/A

Sample ID	Location	Material	Type and Content	Friability	
BS 4.1	Room 002	SCT (2'x4'- Pinholes with Small Fissures)	None Detected	N/A	
BS 4.2	Room 002	SCT (2'x4'- Pinholes with Small Fissures)	None Detected	N/A	
BS 4.3	Room 002	SCT (2'x4'- Pinholes with Small Fissures)	None Detected	N/A	
BS 6.1	Room 00	VFT (12"x12"- Beige w/Design)	2% Chrysotile	Non- Friable	
D3 0.1	ROOM OU	Mastic (Yellow)	None Detected	Non- Friable	
		VFT (12"x12"- Beige w/Design)	Stop Positive-		
BS 6.2	Room 00	VF1 (12 X12 - Beige W/Design)	Not Analyzed	Non- Friable	
		Mastic (Yellow)	None Detected		
		VET (12"×12" Poigo v/Posign)	Stop Positive-		
BS 6.3	Room 00	VFT (12"x12"- Beige w/Design)	Not Analyzed	Non- Friable	
		Mastic (Yellow)	None Detected		
BS 7.1	Room 101	VFT (12"x12"- Grey w/Light and Dark Spots)	None Detected	N/A	
DC 7.2	Room 101	VFT (12"x12"- Grey w/Light and Dark Spots)	None Detected	NI/A	
BS 7.2	KOOM 101	Mastic (Clear)	None Detected	N/A	
BS 7.3	Room 101	VFT (12"x12"- Grey w/Light and Dark Spots)	None Detected	N/A	
BS 8.1	Room 04	SCT (2'x4'- Pinholes w/ Shallow Fissures)	None Detected	N/A	
BS 8.2	Room 04	SCT (2'x4'- Pinholes w/ Shallow Fissures)	None Detected	N/A	
BS 8.3	Room 04	SCT (2'x4'- Pinholes w/ Shallow Fissures)	None Detected	N/A	
DC 0 1	Room 106	Parque Flooring	None Detected	NI/A	
BS 9.1		Mastic (Beige)	None Detected	N/A	
DC 0 2	Room 106	Parque Flooring	None Detected	21/2	
BS 9.2		Mastic (Beige)	None Detected	N/A	
DC 0 3	Room 107	Parque Flooring	None Detected	N1/A	
BS 9.3		Mastic (Beige)	None Detected	N/A	
BS 10.1	Room 00	Drywall Joint Compound	None Detected	N/A	
BS 10.2	Room 00	Drywall Joint Compound	None Detected	N/A	
BS 10.3	Room 105	Drywall Joint Compound	2% Chrysotile	-	
DC 40 4	D = 105	Donard Haint Command	Stop Positive-		
BS 10.4	Room 105	Drywall Joint Compound	Not Analyzed	-	
DC 40 F	D = = = 405	Donas III Iniah Common d	Stop Positive-		
BS 10.5	Room 105	Drywall Joint Compound	Not Analyzed	-	
BC 10.6	Poom 1004	Drawell laint Company	Stop Positive-		
D3 10.6	Room 100A	Drywall Joint Compound	Not Analyzed	-	
DC 10 7	Poors 101	Drawall laint Commound	Stop Positive-		
BS 10.7	Room 101	Drywall Joint Compound	Not Analyzed	-	
DC 11 1	Room 101	Plaster (Skim Coat)	None Detected	NI / A	
BS 11.1	KOOIII 101	Plaster (Base Coat)	None Detected	N/A	

Sample ID	Location	Material	Type and Content	Friability	
BS 11.2	Room 103	Plaster (Skim Coat)	None Detected	N/A	
D3 11.2	ROOM 103	Plaster (Base Coat)	None Detected	N/A	
BS 11.3	Room 201	Plaster (Skim Coat)	None Detected	N/A	
D3 11.3	KOOIII 201	Plaster (Base Coat)	None Detected	N/A	
DC 11 /	Room 103	Plaster (Skim Coat)	None Detected	NI/A	
BS 11.4		Plaster (Base Coat)	None Detected	N/A	
DC 11 F	Doom 2004	Plaster (Skim Coat)	3% Chrysotile	Friable	
D3 11.5	Room 200A	Plaster (Base Coat)	None Detected	Friable	
		Plaster (Skim Coat)	Stop Positive-		
BS 11.6	Room 202A	Plaster (Skilli Coat)	Not Analyzed	Friable	
		Plaster (Base Coat)	None Detected		
		Plaster (Skim Coat)	Stop Positive-		
BS 11.7	Room 102	riastei (Skiili Coat)	Not Analyzed	Friable	
		Plaster (Base Coat)	None Detected		

N/A – Not Applicable

Stop Positive – Material considered asbestos-containing per O. Reg. 278/05.

Please refer to Appendix E – Asbestos-Containing Materials Checklist for material conditions, quantities (where applicable), and recommended actions.

The following building materials (if present) were investigated for asbestos content:

3.1.1 Fireproofing

No fireproofing was observed throughout the subject building.

3.1.2 Mechanical Pipe Insulation

3.1.2.1 Mechanical Pipe Straight Insulation

No mechanical pipe straight insulation was observed throughout the subject building.

3.1.2.2 Mechanical Piping Elbows/Fittings Insulation

No mechanical pipe elbows/fittings insulation was observed throughout the subject building.

3.1.2.3 Mechanical Piping Hangers Insulation

No mechanical pipe hanger insulation was observed throughout the subject building.

VFT – Vinyl Floor Tiles

SCT- Suspended Ceiling Tiles

3.1.2.4 HVAC Duct Insulation

No HVAC duct insulation was observed throughout the subject building.

3.1.2.5 Other Mechanical Insulation

No other mechanical insulation was observed throughout the subject building.

3.1.3 Flexible Duct Connector

No flexible duct connectors were observed throughout the subject building.

3.1.4 Heat Shield or Heat Shield Insulation

No potential asbestos-containing heat shield insulation was observed throughout the subject building.

3.1.5 Texture Finishes

Previously identified ceiling texture coat was observed throughout the subject building. This material was found to **contain 2% Chrysotile asbestos**. This material is considered friable and observed to be in good condition.

A visually homogeneous texture coat on the ceiling was observed in Room 103. The laboratory analytical results indicate that this material does not contain asbestos.

As the previous sampling found the texture coat to be asbestos-containing and the current sampling did not, the texture coat should be assumed to contain asbestos as the material is visually homogeneous.

3.1.6 Plaster

Ceiling/Wall plaster was observed throughout the building. The laboratory analytical results of plaster samples collected indicate that this material **contains 3% Chrysotile asbestos.** Since plaster is a homogeneous material, all areas must be treated as asbestos-containing unless additional bulk sampling and analysis until proven otherwise. This material is considered to be friable and was observed to be in good condition.

3.1.7 Drywall Joint Compound

A drywall joint compound was observed throughout the subject building. The laboratory analytical results of drywall joint compound samples collected indicate that this material **contains 2% Chrysotile asbestos**. Since drywall joint compound is a homogeneous material, all areas must be treated as asbestos-containing unless additional bulk sampling and analysis until proven otherwise. This material was observed to be in good and poor condition.

3.1.8 Ceiling Tiles

Several different types of ceiling tiles were observed and sampled throughout the subject building as follows:

• Suspended ceiling tiles (2'x4' - Pinholes with Small Fissures) were observed in Room 002. The laboratory analytical results of ceiling tile samples collected indicate that this material does not contain asbestos.

 Suspended ceiling tiles (2'x4' - Pinholes with Shallow Fissures) were observed in Room 04. The laboratory analytical results of ceiling tile samples collected indicate that this material does not contain asbestos.

3.1.9 Vinyl Floor Tiles

Several different types of vinyl floor tiles were observed and sampled throughout the subject building as follows:

- Vinyl floor tiles (12"x12" Beige with Design) were observed throughout the subject building. The laboratory analytical results of vinyl floor tile samples collected indicate that this material contains 2.0% Chrysotile asbestos. The associated mastic (yellow) does not contain asbestos. This material is considered to be non-friable and was observed to be in good condition.
- Vinyl floor tiles (12"x12" Grey w/ White Markings) were observed in Room 103. The laboratory analytical results of the vinyl floor tile samples collected indicate that this material does not contain asbestos. The associated mastic (yellow) does not contain asbestos.
- Vinyl floor tiles (12"x12" White w/ Grey Markings) were observed in Room 103. The laboratory analytical results of the vinyl floor tile samples collected indicate that this material does not contain asbestos. The associated mastic (yellow) does not contain asbestos.
- Vinyl floor tiles (12"x12" Grey w/Light and Dark Spots) were observed in Room 101. The laboratory
 analytical results of the vinyl floor tile samples collected indicate that this material does not contain
 asbestos. The associated mastic (clear) does not contain asbestos.

3.1.10 Vinyl Sheet Flooring

No vinyl sheet flooring was observed throughout the subject building.

3.1.11 Parquet Flooring

Parquet flooring was observed throughout the subject building. The laboratory analytical results of the parquet flooring samples collected indicate that this material does not contain asbestos. The associated mastic (beige) does not contain asbestos.

3.1.12 Brick Mortar

No bulk samples of the brick mortar were collected to avoid damage and compromising the structure's integrity. Prior to renovation/demolition, brick mortar should be examined and tested for asbestos content. Brick mortar should therefore be considered to contain asbestos until bulk samples and analysis until proven otherwise.

3.1.13 Concrete Block Mortar

To avoid damage and compromising the structure's integrity, no bulk samples of the concrete mortar were collected. Prior to renovation/demolition, brick mortar should be examined and tested for asbestos content. Concrete block mortar should therefore be considered to contain asbestos until bulk samples and analysis until proven otherwise.

3.1.14 Ceramic Wall / Floor Tile Grout

To avoid damage and compromising the structure's integrity, no bulk samples of the ceramic wall/floor tile were collected. Prior to renovation/demolition, brick mortar should be examined and tested for asbestos content. Ceramic wall/floor tile grout should therefore be considered to contain asbestos until bulk samples and analysis until proven otherwise.

3.1.15 Transite (Asbestos Cement)

No transite materials were observed throughout the subject building.

3.1.16 Caulking

No caulking materials were observed throughout the subject building.

3.1.17 Cementitious Coating

No cementitious coating finishes were observed throughout the subject building.

3.1.18 Fire Doors

No fire doors were observed throughout the subject building.

3.1.19 Roofing Material

No bulk samples of the roofing materials were collected to avoid damage and compromising the integrity of the roofing material. Prior to removal and/or replacement, roofing materials should be examined and tested for asbestos content. Roofing materials should be considered to contain asbestos until bulk samples and analysis until proven otherwise.

Recommendations

- Asbestos-containing materials identified to be in poor condition must be repaired/removed immediately, following Type 1/2/3 asbestos abatement work procedures as detailed in O. Reg. 278/05 and disposed of as asbestos waste under O. Reg. 347;
- Materials identified to contain asbestos in good condition and not pose a risk to workers or occupants
 can be managed in place. Prior to renovation/demolition activities that may disturb the ACMs, these
 materials must be removed following appropriate Type 1/2/3 asbestos abatement work procedures as
 detailed in O. Reg. 278/05 and disposed of as asbestos waste under O. Reg. 347;

- Please refer to Appendix E Asbestos-Containing Materials Checklist for material conditions, quantities (where applicable), and recommended actions;
- Prior to renovation/demolition of materials which are assumed to be asbestos-containing (suspect
 materials which were not sampled, i.e., roofing materials, brick mortar, concrete block mortar, ceramic
 wall/floor tile grout), these materials must either be tested for asbestos content or removed following
 appropriate asbestos abatement work procedures (Type 1/2/3) as detailed in O. Reg. 278/05 and
 disposed of as asbestos waste under O. Reg. 347;
- All repairs or removal of asbestos-containing materials must be conducted according to Ontario Regulation 278/05, Regulation respecting Asbestos on Construction Projects and in Buildings and Repair Operations - made under the Occupational Health and Safety Act. Asbestos-containing waste must also be handled and disposed of according to Ontario Regulation 347/90 as amended – made under the Environmental Protection Act. Any suspect building materials encountered that were not assessed as part of this survey should be assumed to contain asbestos until proven otherwise by analytical testing;
- Sub-trades working with or in close proximity to asbestos-containing material should be informed of its presence; and
- Given that ACMs have been identified and will likely remain in place, an Asbestos Management Plan is
 therefore required, and an inventory of ACMs must be kept on site. All ACMs must be routinely
 inspected to ensure no damage has occurred, and the inventory must be updated once in each 12month period and as may be required based on expected changing site conditions, abatement and/or
 renovation activities.

3.2 Lead

Findings

3.2.1 Paint Finishes

A total of three (3) paint samples from the subject building were collected and analyzed for lead content. Results of bulk sampling testing, including testing previously completed by others, are summarized in Table 2, and the Laboratory Certificate of Analysis can be found in Appendix C.

<u>Table 2:</u> Lead Sampling Locations and Laboratory Results

Sample I.D.	Location	Material	Colour	Lead Concentration Weight by Conc. (%)
PB1	Room 202	Window and Wall	Beige	<0.0080
PB2	Room 01	Floor	Grey	<0.0081

Sample I.D.	Location	Material	Colour	Lead Concentration Weight by Conc. (%)
PB3	Room 101	Door Frame	White	0.14
	Previou	sly Identified Lead Pa	int Finishes	
E-LBP-051007-01	Building Exterior	Hand Railing and Foundation	White	0.10
E-LBP-051007-02	Building Exterior	Front Porch	Grey	2.0
E-LBP-051007-03	Building Exterior	Front Door	Brown	0.01
G- LBP-051007-04	Room 103	Door, Framing, Trim, Wall and Ceiling	White	0.03
2-LBP-051007-05	Room 200	Framing and Trim	Beige	<0.02
B-LBP-051007-06	Room 00C	Door	Brown	3.8
B-LBP-051007-07	Room 05	Floor	Grey	<0.01
B-LBP-051007-08	Room 06	Wall	White	0.13

The paint finishes highlighted in blue in the above table was determined to contain low concentrations of lead, which are less than or equal to 0.1%. These paint finishes were observed to be in good condition, except for select areas that were observed in poor condition.

The paint finishes highlighted in pink in the above table are considered lead-containing paints or surface coatings with concentrations greater than 0.1% lead by weight. These paint finishes were observed to be in good condition except for the porch, which was observed in poor condition.

All remaining paints tested were below the laboratory limit of detection for lead. However, all other paints throughout the subject building that are not mentioned in this report must be considered to be lead-containing unless sampling and analysis until proven otherwise.

The Laboratory Certificate of Analysis for the paint sample is also included in Appendix C.

3.2.2 Battery Packs

No battery packs were identified throughout the subject building.

Lead may also be present in the following materials in the building:

- Solder used on copper domestic water lines;
- Solder used in bell fittings for cast iron pipes;
- Solder used in electrical equipment;
- Ceramic tile glaze; and
- Concrete and mortar products, etc.

Recommendations

Paints identified to contain lead that are in good condition and do not pose a risk to workers or occupants can be managed in place.

Detailed worker protection protocols are outlined in the OMOL Guideline "Lead on Construction Projects" dated April 2011. Generally, removing the lead-based paint using a chemical gel or paste or a power tool equipped with a HEPA filter is considered a Type 1 operation. Removing lead-based paint by scraping or sanding using non-powered hand tools is considered a Type 2 operation. Removing lead-based paint using abrasive blasting or power tools without a HEPA filter is considered a Type 3 operation and requires the most stringent worker protection protocols (similar to asbestos). Furthermore, high temperature cutting or welding would also require Type 3 Operations under the Guideline for Lead on Construction Projects. If this type of work is required, it may be prudent to chemically remove the lead paint in selected locations prior to performing any high temperature cutting or welding.

All removed lead materials must follow the Ministry of Labour and Environmental Abatement Council of Canada Lead Guidelines.

Please refer to Appendix F –Hazardous Materials Checklist for equipment conditions, quantities (where applicable), and recommended actions.

Precautions should be taken as required during major renovations and demolition projects to ensure that workers' exposure levels to airborne lead do not exceed 0.05 mg/m3. This can be achieved by:

- providing workers with proper training;
- o providing the workers with respiratory protection;
- o wetting the surface of the materials to prevent dust emissions; and,
- o providing workers with hygiene facilities to properly wash prior to exiting the work area.

Sub-trades working with or in close proximity to lead-based paint should be informed of its presence.

All waste material must be handled and disposed of according to the Revised Regulation of Ontario 347/90 as amended – made under the Environmental Protection Act. Lead waste generated may also be subject to the Leachate Criteria (Schedule 4) of this regulation.

3.3 Mercury

Findings

3.3.1 Thermostat Switches

No thermostats containing liquid mercury were observed throughout the subject building.

3.3.2 Fluorescent Light Tubes

Fluorescent light fixtures were identified throughout the surveyed area containing 2 to 4 fluorescent light tubes per fixture. Mercury is likely to be present in vapour form in fluorescent light tubes.

3.3.3 Pressure Gauges and Float Switches

No pressure gauges containing liquid mercury were identified throughout the subject building.

Recommendations

Please refer to Appendix F – Hazardous Materials Checklist for equipment conditions, quantities (where applicable), and recommended actions.

Precautions must be taken to prevent mercury liquid/vapours from becoming airborne during building demolition. Mercury exposure is regulated under Ontario Regulation 490/09, Designated Substances - made under the Occupational Health and Safety Act." Prior to renovations to the building, all mercury-containing fluorescent light tubes must be removed and stored in a safe, secure location and/or properly disposed of under R.R.O. 1990, Regulation 347 General – Waste Management, made under the Environmental Protection Act.

3.4 Silica

Findings

Silica is expected to be present in building materials such as concrete, brick, mortar and ceramic tiles throughout the structures. Free crystalline silica (α -Quartz) may be a component in ceiling tiles and gypsum board. Silica (including free crystalline silica) may also be a component of concrete and brick surfaces noted in the building.

Recommendations

Please refer to Appendix F —Hazardous Materials Checklist for equipment conditions, quantities (where applicable), and recommended actions.

Precautions should be taken as required during major renovations and demolition projects on concrete (i.e. coring through concrete slabs, masonry demolition, etc.) to ensure that workers' exposure levels to airborne silica do not exceed 0.05 mg/m³.

This can be achieved by:

- providing workers with proper training;
- providing the workers with respiratory protection;
- o wetting the surface of the materials to prevent dust emissions; and,
- o providing workers with facilities to properly wash prior to exiting the work area.

Demolition work likely to impact silica-containing materials should be carried out per the requirement detailed in the Ontario Ministry of Labour document entitled "Guideline: Silica on Construction Projects," dated April 2011.

Other Hazardous Materials

3.5 Polychlorinated Biphenyls (PCBs)

Findings

3.5.1 Light Ballasts

The subject building is illuminated by LED and fluorescent lights. At the time of the site visit, MPL could not safely assess the light ballasts. As such, PCB-containing ballasts may be present throughout the building.

3.5.2 Transformers

No PCBs containing electrical transformers were observed throughout the subject building.

Recommendations

Please refer to Appendix F – Hazardous Materials Checklist for equipment conditions, quantities (where applicable), and recommended actions.

Prior to any renovations, all light ballasts and HID lamps containing or suspected of containing PCBs will be affected by the work, must be decommissioned by a licensed contractor such that PCBs are contained and not released to the environment during decommissioning and properly disposed of.

3.6 Ozone Depleting Substances (ODSs) and Other Halocarbon

Findings

A visual assessment for equipment potentially containing ODSs and other halocarbons was conducted. Equipment containing ODSs or other halocarbons was observed throughout the subject building.

Recommendations

Please refer to Appendix F – Hazardous Materials Checklist for equipment conditions, approximate quantities (where applicable), and recommended actions.

Under the management of a licensed contractor, equipment containing R-134a does not represent a significant threat to human health or the environment; however, a licensed contractor must decommission equipment such that CFCs are contained and not released to the environment during servicing or operation.

3.7 Radioactive Materials

Findings

A visual assessment of the subject building was conducted to determine if any electrical components containing radioactive materials were present. Smoke detectors were observed throughout the subject building containing small quantities of radioactive material.

Recommendations

Please refer to Appendix F – Hazardous Materials Checklist for equipment conditions, quantities (where applicable), and recommended actions.

The radioactive sources in smoke alarms are sealed and contained within a metal case inside the smoke detector and must not be damaged or tampered with. These materials do not pose a hazard as long as they remain contained and properly disposed of at the time of removal or replacement.

Prior to any renovations or demolition of the building, all equipment containing radioactive materials must be decommissioned by a licensed contractor such that radioactive materials are contained and not released to the environment during decommissioning as per O.Reg. 347/09.

3.8 Underground and Above Ground Storage Tanks (USTs and ASTs)

Findings

A visual survey of the subject building was conducted to determine if any USTs and ASTs were present. No USTs and ASTs were present throughout the surveyed area.

Recommendations

Since no underground and/or above-ground storage tanks (USTs and ASTs) were observed or suspected to be present during the site survey, no further action is required.

3.9 Mould

Findings

3.9.1 Mould

A visual survey of the subject building was conducted to determine if any mould was present. MPL identified select areas throughout the subject building where materials were affected by mould growth.

3.9.2 Water Damage

A visual survey of the subject building was conducted to determine if water damage was present. MPL identified select areas throughout the subject building where materials were affected by water damage.

Recommendations

Please refer to Appendix F – Hazardous Materials Checklist for equipment conditions, quantities (where applicable), and recommended actions.

Water-stained/damaged ceiling tiles observed throughout the subject building should be replaced as part of regular maintenance, and the underlying cause of the water leakage should be identified and repaired;

Water-stained/damaged drywall also determined to contain asbestos must be replaced following appropriate asbestos abatement procedures outlined in O.Reg. 278/05.

This report should be made available to contractors tendering on any renovation or demolition work. In turn, all contractors requesting tenders from subcontractors shall furnish this report to subcontractors.

4.0 GENERAL CONSIDERATIONS AND LIMITATIONS

The information presented in this report is based on information provided by others, direct visual observation made by personnel with **McIntosh Perry Limited (MPL)**, and laboratory testing results as identified herein.

It should be noted that designated substances might be in locations not visible during our investigation. In the event such material is encountered during demolition operations in the building, this material should be tested and dealt with accordingly.

The findings detailed in this report are based upon the information available at the time of preparation of the report. No investigative method eliminates the possibility of obtaining imprecise or incomplete information. Professional judgement was exercised in gathering and analyzing the information obtained and in the formulation of our conclusions and recommendations.

MPL does not certify or warrant the environmental status of the property nor the building on the property.

Please note that the passage of time affects the information provided in the report. Environmental conditions of a site can change. Opinions relating to the site conditions are based upon information that existed at the time that the conclusions were formulated.

The client expressly agrees that it has entered into this agreement with MPL, both on its own behalf and as agent on behalf of its employees and principals.

The client expressly agrees that MPL's employees and principals shall have no personal liability to the client in respect of a claim, whether in contract, tort and/or any other cause of action in law. Accordingly, the client expressly agrees that it will bring no proceedings and take no action in any court of law against any of MPL's employees or principals in their personal capacity.

We trust that we have detailed our findings clearly and that we have satisfactorily addressed the scope of work you require at this time. In the event you wish us to review our findings with you, or require our services further in this regard, please do not hesitate to contact our office.

Yours truly,

MCINTOSH PERRY LIMITED

Jane Zhang, M.Sc.
Hazardous Materials, EH&S Technician
Hazardous Materials/ Environmental Health & Safety

John Tufts, B.Sc.
Project Manager
Hazardous Materials/ Environmental Health & Safety

APPENDIX A

Regulatory Requirements

REGULATORY REQUIREMENTS

In Ontario, there is a total of eleven Designated Substances. These substances have been regulated under Ontario Regulation 490/09 — *Designated Substances*, made under the Ontario Health and Safety Act, which applies to controlling designated substances in the workplace.

In addition to the Ontario Regulation 490/09 noted above, the following were observed for this survey:

<u>Guideline: Lead on Construction Projects</u>, issued April 2011 by the Occupational Health and Safety branch of the Ministry of Labour

<u>Guideline: Silica on Construction Projects</u> issued on April 2011 by the Occupational Health and Safety branch of the Ministry of Labour.

<u>The Occupational Health and Safety Act</u> (OHSA), R.S.O. 1990, c.O.1, s.30 (1) specifies that: "Before beginning a project, the owner shall determine whether any Designated Substances are present at the project site and shall prepare a list of all Designated Substances that are present at the site.

Section 30 of <u>The Act</u> requires that the list of Designated Substances be provided to prospective contractors and subcontractors who may do work on a site and come into contact at the site with Designated Substances.

The Ministry of Labour has designated the following substances:

Acrylonitrile

Arsenic

Asbestos

Benzene

Coke Oven Emissions

• Ethylene Oxide

Isocyanates

Lead

Mercury

Silica

Vinyl Chloride

Ontario Regulation 278/05 (O. Reg. 278/05), the Regulation respecting Asbestos on Construction Projects and in Buildings and Repair Operations, made under the <u>Occupational Health and Safety Act (OHSA)</u>, requires owners of a building to identify asbestos-containing materials (ACMs) prior to potential disturbance of the materials.

In addition, an owner of a building is required to have an Asbestos Management Plan if ACMs (friable or non-friable) are present in the building and are to remain in place. An inventory of ACMs must be kept on site. All ACMs must be routinely inspected to ensure no damage has occurred, and the inventory must be updated once in each 12-month period and as may be required based on expected changing site conditions, abatement and/or renovation activities. Removal of all ACMs is required prior to building demolition.

In addition to the Designated Substances, the building was also surveyed for the presence of other hazardous materials such as polychlorinated biphenyls (PCBs), radioactive materials, ozone-depleting substances (ODSs), other halocarbons, and mould.

We understand that this survey has been conducted to comply with the regulatory requirements of Ontario Regulation 278/05.

APPENDIX B

Survey Methodology & Background Information

SURVEY METHODOLOGY

For the purpose of this survey, not all Designated Substances or suspect hazardous materials were sampled. Selective sampling was carried out only for substances that were suspected to be present or those deemed to have a likely source of origin in the survey areas.

Materials that were homogeneous in nature and/or similar in appearance to other materials tested were considered to be of similar composition. The likelihood of ACMs being present in inaccessible areas, such as above gypsum board ceilings or behind gypsum wallboards, was determined by assessing the presence of asbestos-containing systems in adjacent areas. Equipment such as boilers, motors, blowers, electrical panels, fire doors, etc., must be de-energized or disassembled to examine internal components or materials. These items should be considered to contain hazardous materials until proven otherwise.

During the survey, representative samples of suspect building materials were collected and sent to CALA accredited independent laboratory for analysis. The Laboratory Certificate of Analysis is attached in Appendix C.

Other potential hazardous materials were identified by visual observation and/or by reviewing Material Safety Data Sheets (MSDS) and/or safety labels where available.

Investigated Areas

The survey included all accessible areas and ceiling space within 74 Templeton Street, as required under our scope of work. No destructive investigations were performed as part of this survey. Photographs of the areas investigated can be found in Appendix D.

The assessment was directed at the interior structure and finishes of the building. It did not consider current or past owner or occupant articles throughout the building (i.e. contents, furniture, etc.) and did not report on possible contaminants in the soil under and surrounding the building or contents of vessels, drums, etc., that may be concealed.

Sampling and Assessment Methodologies

Sampling was conducted as part of this assessment. Results for asbestos and lead samples can be found in the Findings & Recommendation Section 3.0.

A historical review of previous designated substance survey reports and abatement reports were examined as part of this survey. The reports are listed as follows,

Designated Substance Report by CM3 Environmental (dated October 2017, reference # TLW 1561);

Asbestos

Background Information on Asbestos

Asbestos is a generic name that has been given to a group of naturally occurring fibrous minerals. In the past, asbestos was commonly used as a component in building materials such as insulation, fireproofing and acoustic

or decorative panels. Although there are many types of asbestos, Ontario's three main forms of commercial importance are chrysotile, amosite and crocidolite.

An ACM is defined by O. Reg. 278/05 as a material that contains 0.5% or more asbestos by dry weight. ACMs are placed into two general classes, "friable" and "non-friable" ACMs. Friable ACMs are dry materials that can be crumbled, pulverized and reduced to powder by hand pressure. Typical friable ACMs include acoustical or decorative texture coats, fireproofing and thermal insulation. Non-friable ACMs are much more durable as they are held together by a binder such as cement, vinyl or asphalt. Typical non-friable ACMs include floor tiles, fire blankets, roofing materials and cementitious products such as wallboards, pipes or siding.

It has been recognized that hazardous situations may exist in buildings where ACMs are found. This is especially true where asbestos fibres may become airborne due to material ageing, physical damage, water damage or air movement.

In contrast, there is little reason for concern if the asbestos is in good condition, has not been damaged and is not in a location where it is likely to be disturbed.

Asbestos Survey Methodology

The asbestos survey included identifying potential friable and non-friable asbestos-containing materials throughout the surveyed areas of the subject building.

The likelihood of ACMs being present in inaccessible areas, such as above gypsum wallboard ceilings and walls, was determined by assessing the presence of asbestos-containing materials in adjacent areas.

Fibreglass insulation was not submitted for analysis as it can be identified visually as non-asbestos material.

Building materials suspected of containing asbestos were identified, and representative sampling and laboratory testing of these materials was conducted. The number of bulk material samples collected from a homogeneous area was in accordance with Table 1. O. Reg. 278/05 s. 3 (3) below. Building materials suspected of containing asbestos were collected using wetting techniques and hand-sampling tools.

Table 1 - O. Reg. 278/05 s. 3(3): Minimum Asbestos Bulk Material Sample Requirements

Item	Type of material	Size of the area of homogeneous material	Minimum number of bulk material samples to be collected
	Surfacing material, including, without limitation, material	Less than 90 square metres	3
1.	that is applied to surfaces by spraying, troweling or otherwise, such as acoustical plaster on ceilings and	90 or more square metres but less than 450 square metres	5
	fireproofing materials on structural members	450 or more square metres	7
2.	Thermal insulation, except as described in item 3	any size	3

3.	Thermal insulation patch	Less than 2 linear metres or 0.5 square metres	1
4.	Other material	Any size	3

Preliminary identification of the samples was made using polarized light microscopy (PLM), confirming the presence and type of asbestos made by dispersion staining optical microscopy. This analytical procedure follows the U.S. Environmental Protection Agency Test Method EPA/600/R-93/116 Method for the Determination of Asbestos in Bulk Building Materials, June 1993.

EMSL Canada Inc. (EMSL), an independent laboratory, analyzed all bulk samples for asbestos content. EMSL is an independent laboratory accredited by the National Institute of Standards and Technology/National Voluntary Laboratory Accreditation (NIST/NVLAP) (Lab Code #200877-0).

Vinyl floor tiles were analyzed using the phase light microscopy (PLM) analysis method. However, given the composition of vinyl floor products, the PLM analysis method may be prone to yield false negative analytical results. Therefore, prior to removal or replacement, vinyl floor products previously identified to be negative should undergo additional analysis by Transmission Electron Microscopy (TEM) to confirm asbestos content, if any.

Materials identified to contain asbestos were assessed on the relative possibility of fibre release into the air due to a combination of their condition and accessibility.

Evaluation of ACMs Based on Condition

In evaluating an ACM's condition, the following criteria were applied:

- **Good** Material shows no signs of damage and/or is encapsulated. ACM could remain in place until eventual building demolition or major renovation.
- **Fair** Material shows signs of minor damage (<5% damage) or otherwise near the end of useful life. This includes minor shrinking, cracking, delamination and/ or other damage. The material should be monitored closely and scheduled to be repaired, encapsulated or removed.
- **Poor** Damage is greater than 5% to any ACM material and is highly recommended to be removed, repaired or encapsulated.

Note: The above evaluation criteria were also applied to other hazardous materials. Please refer to the Asbestos and Hazardous Materials Checklist in Appendix E & F for further details.

Lead

Background Information on Lead

Lead was a common additive in exterior and hard-wearing paint applications. Lead was used to prolong the paint's shelf life and increase its flexibility and durability to wear and weather. Acute exposure to lead by inhalation or ingestion may cause headaches, fatigue, nausea, abdominal cramps and joint pain. Chronic exposures can cause reduced hemoglobin production and reduced lifespan. It has also been known to impact

the body's central and peripheral nervous systems and brain function and has been linked to learning disabilities in children.

Currently, no regulatory limit in Ontario determines what lead concentration constitutes a "lead-containing material." On October 21, 2010, Health Canada, under the *Hazardous Products Act*, stated that the lead content in surface-coating materials, furniture, toys and other articles for children should not exceed 90 mg/kg (0.009%, 90 ppm). However, this is intended for the importation or sale of products within Canada. Therefore, this is not to be misconstrued as a limit established to define a lead-containing material or a limit with respect to lead on construction projects.

The Environmental Abatement Council of Canada (EACC) has also developed the "Lead Guideline for Construction, Renovation, Maintenance or Repair" dated October 2014, which discusses the classification, handling, disturbance and removal of lead-containing materials. For the purpose of this guideline, paints or surface coatings containing less than or equal to 0.1% lead by weight (1000 mg/kg or 1000 ppm) are considered low-level lead paints or surface coatings. If these materials (and their respective surfaces) are disturbed in a non-aggressive manner and performed using adequate dust control procedures, then worker protection from the inhalation of lead is not required.

Furthermore, paints or surface coatings containing greater than 0.1% lead by weight are considered lead-containing paints or surface coatings. If these materials (and their respective surfaces) are disturbed, appropriate lead abatement procedures must always be followed.

Exposure to lead-containing materials is regulated under Ontario Regulation 490/09, *Designated Substances* made under the Occupational Health and Safety Act. Care must be taken to prevent lead-containing particles from becoming airborne during the disturbance of lead-containing surfaces (i.e., during renovation or demolition projects). All lead abatement work must follow procedures outlined in the <u>Guideline Lead on Construction Projects</u>, issued in September 2004 (amended in April 2011) by the Occupational Health and Safety branch of the Ministry of Labour (Type 1-3). Similarly, the lead abatement work procedures outlined in the <u>EACC Lead Guideline for Construction, Renovation, Maintenance or Repair</u> (October 2014) may also be implemented (Class 1-3).

Lead has been used in solder on copper plumbing fixtures, lead conduit pipes, lead-calcium battery plates, ammunition, and nuclear and X-ray shielding devices. However, these materials were not sampled during this investigation but were noted where applicable.

Representative bulk samples of paint and finishes suspected of containing lead were collected to verify lead content in paints. Bulk samples were scraped down to the building base structure, with all possible layers present, placed in sealed plastic bags and labelled, and then submitted to an independent laboratory for analysis. Samples were treated with a dilute nitric acid sample digestion prior to filtration. The analysis utilized for lead detection in filtered samples was inductively coupled plasma optical emission spectrometry (ICP-OES).

Mercury

Background Information on Mercury

Mercury is known to cause poisoning in humans through inhaling vapours, ingesting contaminated materials or skin absorption through direct contact with the liquid.

Precautions must be taken to prevent mercury vapours from becoming airborne during renovations or building demolition. Exposure to airborne mercury is regulated under the Revised O. Reg. 490/09 as amended – Regulation respecting Mercury – made under the Occupational Health and Safety Act; and under O. Reg. 558, which amended O. Reg. 347/90 (General - Waste Management), mercury is classified as a Schedule 2(b) Hazardous Waste Chemical. Its hazardous waste number is U151.

Mercury is found in thermostats, temperature and pressure gauges, fluorescent lamps and batteries. Mercury in products can be released to the environment through breakage or disposal at the end of a useful life. Improper disposal of these mercury products poses a health and environmental risk to everyone. In addition, the disposal of mercury-containing products can create wastes that are often classified as hazardous. Wastes that leach mercury in concentrations exceeding Ontario Regulation 347/90 (General - Waste Management) limits are also considered hazardous.

The mercury in thermostats switch contains approximately 3-4 grams of mercury in a glass ampoule, typically attached to a metal coil. Mercury-containing switches have been used in thermostats for over 40 years.

Mercury is an essential component in fluorescent lamps and HID lamps. The mercury is in a vapour form, and the phosphor coating is on the lamp tube. Estimates of the mercury content contained in compact, 4-foot, and 8-foot lamps are 10 mg, 23 mg, and 46 mg, respectively.

Most fluorescent lamps qualify as hazardous waste when removed from service and are prohibited from disposal in the solid waste stream. Fluorescent lamps would be classified as 146T on your facility Generator Registration Report under O. Reg. 347/90 - General Waste Management, as amended by O. Reg. 558/00. Under this regulation, if the leachate results exceed 0.1 milligrams of mercury per litre for a given waste, the facility must treat the waste as hazardous. Most fluorescent and HID lamps will exceed the leachate toxicity limit; therefore, these wastes must be registered and treated as hazardous waste or sent for recycling.

Silica

Background Information on Silica

Silica is expected to be present in building materials such as concrete, brick, mortar and ceramic tiles throughout the structures. Free crystalline silica (②-Quartz) may be a component in ceiling tiles and gypsum board. Silica (including free crystalline silica) may also be a component of concrete and brick surfaces noted in the building.

Exposure to airborne silica is regulated under Ontario Regulation 490/09, *Designated Substances* - made under the Occupational Health and Safety Act.

Polychlorinated Biphenyls (PCBs)

Background Information on PCBs

Polychlorinated Biphenyls (PCBs) were commonly used as a dielectric insulating fluid in electrical equipment such as transformers, capacitors, and fluorescent and HID lamp ballasts. The production of PCBs in North America started in 1929 and was banned at the beginning of 1979. After 1981, no manufacturers produced fluorescent and HID lamps with PCB-containing ballasts.

PCBs are not designated substances under the Occupational Health and Safety Act.

PCB Regulations (SOR/2008-273)

The PCB Regulations (the Regulations) set specific deadlines for ending the use of PCBs in concentrations at or above 50 mg/kg, eliminating all PCBs and equipment containing PCBs currently in storage and limiting the time PCBs can be stored before being destroyed. The Regulations also establish sound practices for the better management of the remaining PCBs in use (i.e. those with a content of less than 50 mg/kg) until their eventual elimination to prevent contamination of dielectric fluids and dispersion of PCBs in small quantities into other liquids.

Ozone Depleting Substances (ODSs) and Other Halocarbons

Background Information on ODSs

Within Ontario, the general use of ozone-depleting substances (ODSs) and other halocarbons is controlled through Regulation 463/10 of the <u>Environmental Protection Act</u>. The production of ODSs in hydrochlorofluorocarbons (HCFCs) and chlorofluorocarbons (CFCs) ceased in Canada in 1993 due to their ozone-depleting characteristics. The importation of CFCs into Canada ceased in 1997, and a total ban was placed on their use in 2010. The use of these materials is still permitted in existing equipment, but equipment must be serviced by a licensed contractor such that CFCs are contained and not released to the environment during servicing or operation.

Radioactive Materials

Two types of smoke detectors are common in buildings (residential, institutional, commercial, industrial, etc). Photoelectric-type smoke detectors detect smoke using an optical sensor, whereas ionization-type smoke detectors use an ionization chamber containing radioactive material. The ionization type is cheaper and is particularly common in older buildings. A typical modern detector contains about 1.0 microcurie of the radioactive element americium, a decrease from 3 microcurie in 1978. The use of sealed radioactive material sources in fire detection systems is still permitted and regulated by the Canadian Nuclear Safety Commission and the Canadian Nuclear Safety Act. The radioactive sources in smoke alarms are sealed and contained within a metal case inside the smoke detector and must not be damaged or tampered with.

Mould & Water Damage

Mould growth inside buildings is due to excess moisture caused by leakages, condensation or capillary movement of water into the building. Toxic moulds such as *Stachybotrys chartarum* and some species of *Aspergillus* spp. are greenish-black, wet and slimy moulds that grow on soaking, wet cellulose-based materials. They are often found near water leaks or where drying is very slow and can form after flooding if insufficient cleanup and drying occur. They will generally not occur if materials are kept dry.

MPL conducted a general visual assessment for any apparent signs of visible mould and/or water damage. Based on our visual observations, the following guidelines were used in providing our recommendations for remedial action where required:

- Institute of Inspection Cleaning and Restoration Certification (IICRC) S520 Standard and Reference for Professional Mould Remediation,
- The Canadian Construction Association (CCA) Mould Guidelines for the Canadian construction industry (CCA document 82-2004)
- Environmental Abatement Council of Canada (EACC) Mould Abatement Guidelines.

Other Designated Substances

Select Designated Substances (acrylonitrile, arsenic, coke oven emissions, ethylene oxide, isocyanates, benzene, or vinyl chloride) are not expected to be present in the building in the matrix or sufficient quantities to cause an exceedance of Ministry of Labour exposure guidelines. As such, no sampling was conducted for these materials.

Vinyl Chloride

Vinyl chloride (monomer) is likely to be present in stable form within poly vinyl-chloride (PVC) piping and conduits and as a component of interior finishes. Such building materials are not considered hazardous in their current matrix/composition.

Acrylonitrile

Acrylonitrile or ACN (vinyl cyanide) is an explosive, flammable liquid used to manufacture acrylic fibres, rubber-like materials and pesticide fumigants. Acrylonitrile was not noted and would not be expected to be present in the project-specific area/surveyed area/subject building.

Arsenic

Arsenic is used in metallurgy for hardening copper, lead and alloys, in pigment production, in the manufacture of certain types of glass, in insecticides, fungicides and rodenticides, as a by-product in the smelting of copper ores, and as a dopant material in semiconductor manufacturing. Arsenic or arsenic compounds were not noted nor expected to be present in the project-specific area/surveyed area/subject building.

Benzene

Benzene or benzol is a colourless liquid. It is used as an intermediate in producing styrene, phenol, cyclohexane, and other organic chemicals and in manufacturing detergents, pesticides, solvents, and paint removers. It is also found in gasoline. Benzene may be present in stable form in roofing materials, paints and adhesives located throughout the subject building. Such building materials are not considered hazardous in their current matrix/composition.

Coke Oven Emissions

Coke oven emission is a benzene-soluble fraction of the total particulate matter of the substances emitted into the atmosphere from metallurgical coke ovens.

Ethylene Oxides

Ethylene oxide is a colourless gas liquefying below 12°C. It is generally used as a fumigant and sterilizing agent for medical equipment. It is generally used as a fumigant and sterilizing agent for medical equipment.

Isocyanates

Isocyanate compounds may be present to stabilize paint finishes, varnishes, polyurethane plastics, synthetic rubbers, foams and adhesives. Such building materials are not considered hazardous in their current matrix/composition.

To reduce the potential for exposure to workers or occupants, any suspect hazardous building material(s) not detailed within this survey due to inaccessibility and/or discovered during renovation/demolition activities must be appropriately assessed and/or tested prior to their disturbance.

APPENDIX C

Laboratory Analytical Reports



Client Sample ID:

Client Sample ID:

EMSL Canada Inc.

22 Antares Drive Suite 102 Ottawa, ON K2E 7Z6 Phone/Fax: (343) 882-6076 / (343) 882-6077 http://www.EMSL.com / ottawalab@EMSL.com

EMSL Canada Order 672000635
Customer ID: 55CTCS25B
Customer PO: 0Z2-021101
Project ID: Ottawa DSS

Lab Sample ID:

Lab Sample ID:

672000635-0003

672000635-0004

Attn: Stefan Holik

McIntosh Perry Consulting Engineers Ltd

115 Walgreen Rd RR 3 Carp, ON K0A 1L0 Phone:

(613) 836-2184

Fax:

Collected: 4/ 2/2020 Received: 4/03/2020

Analyzed:

4/13/2020

Proj: University of Ottawa 0Z2-021101 (74 Templeton) (Ottawa DSS)

Test Report: Asbestos Analysis of Bulk Materials for Ontario Regulation 278/05 via EPA600/R-93/116 Method

Client Sample ID: 1.1 Lab Sample ID: 672000635-0001

Sample Description: 74 Templeton/Ceiling texture coat - Room 103

Analyzed Non-Asbestos TEST Date Color **Fibrous** Non-Fibrous Asbestos Comment PLM 4/09/2020 White 100.0% 0.0% None Detected Lab Sample ID: 672000635-0002 Client Sample ID: 1.2

Sample Description: 74 Templeton/Ceiling texture coat - Room 103

Analyzed Non-Asbestos
TEST Date Color Fibrous Non-Fibrous Asbestos Comment

PLM 4/09/2020 White 0.0% 100.0% None Detected

Sample Description: 74 Templeton/Ceiling texture coat - Room 103

1.3

 Analyzed
 Non-Asbestos

 TEST
 Date
 Color
 Fibrous
 Non-Fibrous
 Asbestos
 Comment

 PLM
 4/13/2020
 White
 0.0%
 100.0%
 None Detected

Sample Description: 74 Templeton/VFT - Grey with white markings - Room 103

 Analyzed
 Non-Asbestos

 TEST
 Date
 Color
 Fibrous
 Non-Fibrous
 Asbestos
 Comment

 PLM
 4/09/2020
 Gray
 0.0%
 100.0%
 None Detected

Client Sample ID: 2.1-Mastic Lab Sample ID: 672000635-0004A

Sample Description: 74 Templeton/VFT - Grey with white markings - Room 103

Analyzed Non-Asbestos TEST Date Fibrous Non-Fibrous Comment Color Asbestos PLM 4/09/2020 Yellow 0.0% 100.0% None Detected 2.2-Vinyl Floor Tile Lab Sample ID: 672000635-0005 Client Sample ID:

Sample Description: 74 Templeton/VFT - Grey with white markings - Room 103

Analyzed Non-Asbestos **TEST** Date Color **Fibrous** Non-Fibrous Asbestos Comment PLM 4/09/2020 Gray 0.0% 100.0% None Detected Lab Sample ID: 672000635-0005A 2.2-Mastic Client Sample ID:

Sample Description: 74 Templeton/VFT - Grey with white markings - Room 103

 Analyzed
 Non-Asbestos

 TEST
 Date
 Color
 Fibrous
 Non-Fibrous
 Asbestos
 Comment

 PLM
 4/09/2020
 Yellow
 0.0%
 100.0%
 None Detected



EMSL Canada Inc.

22 Antares Drive Suite 102 Ottawa, ON K2E 7Z6 Phone/Fax: (343) 882-6076 / (343) 882-6077 http://www.EMSL.com / ottawalab@EMSL.com EMSL Canada Order 672000635
Customer ID: 55CTCS25B
Customer PO: 0Z2-021101
Project ID: Ottawa DSS

Test Report: Asbestos Analysis of Bulk Materials for Ontario Regulation 278/05 via EPA600/R-93/116 Method

			EPAGUU/R-	93/116 Wetn	lou		
Client Sample ID:	2.3-Vinyl Floor Tile					Lab Sample ID:	672000635-0006
Sample Description:	74 Templeton/VFT - Grey wit	th white marking	s - Room 103				
	Analyzed		Non-A	Asbestos			
TEST	Date	Color		Non-Fibrous	Asbestos	Comment	
PLM	4/13/2020	Gray	0.0%	100.0%	None Detected		
Client Sample ID:	2.3-Mastic					Lab Sample ID:	672000635-0006A
Sample Description:	74 Templeton/VFT - Grey wit	th white marking	s - Room 103			·	
		_					
	Analyzed			sbestos			
TEST	Date	Color		Non-Fibrous	Asbestos	Comment	
PLM	4/13/2020	Yellow	0.0%	100.0%	None Detected		
Client Sample ID:	3.1-Vinyl Floor Tile					Lab Sample ID:	672000635-0007
Sample Description:	74 Templeton/VFT - White w	ith grey marking	s - Room 103				
	Analyzed		Non-A	Asbestos			
TEST	Date	Color		Non-Fibrous	Asbestos	Comment	
PLM	4/09/2020	Gray	0.0%	100.0%	None Detected		
Client Sample ID:	3.1-Mastic					Lab Sample ID:	672000635-0007A
Sample Description:	74 Templeton/VFT - White w	ith grey marking	s - Room 103			•	
	·	0,					
	Analyzed		Non-A	sbestos			
TEST	Date	Color		Non-Fibrous	Asbestos	Comment	
PLM	4/09/2020	Yellow	0.0%	100.0%	None Detected		
Client Sample ID:	3.2-Vinyl Floor Tile					Lab Sample ID:	672000635-0008
Sample Description:	74 Templeton/VFT - White w	ith grey marking	s - Room 103				
	Analyzed		Non-A	Asbestos			
TEST	Date	Color		Non-Fibrous	Asbestos	Comment	
PLM	4/09/2020	Gray	0.0%	100.0%	None Detected		
Client Sample ID:	3.2-Mastic					Lab Sample ID:	672000635-0008A
Sample Description:	74 Templeton/VFT - White w	ith grev marking	s - Room 103			·	
		3 3 7 3					
	Analyzed		Non-A	sbestos			
TEST	Date	Color		Non-Fibrous	Asbestos	Comment	
PLM	4/09/2020	Yellow	0.0%	100.0%	None Detected		
Client Sample ID:	3.3-Vinyl Floor Tile					Lab Sample ID:	672000635-0009
Sample Description:	74 Templeton/VFT - White w	ith grey marking	s - Room 103				
	Analyzod		Non A	Asbestos			
TEST	Analyzed Date	Color		Non-Fibrous	Asbestos	Comment	
PLM	4/13/2020	Gray	0.0%	100.0%	None Detected		
Client Sample ID:	3.3-Mastic					Lab Sample ID:	672000635-0009A
Sample Description:	74 Templeton/VFT - White w	ith grev marking	s - Room 103			•	
		. g ,					
	Analyzed		Non-A	sbestos			
TEST	Date	Color	Fibrous	Non-Fibrous	Asbestos	Comment	

4/13/2020

Yellow

0.0%

100.0%

None Detected

PLM



22 Antares Drive Suite 102 Ottawa, ON K2E 7Z6 Phone/Fax: (343) 882-6076 / (343) 882-6077 http://www.EMSL.com / ottawalab@EMSL.com EMSL Canada Order 672000635
Customer ID: 55CTCS25B
Customer PO: 0Z2-021101
Project ID: Ottawa DSS

Test Report: Asbestos Analysis of Bulk Materials for Ontario Regulation 278/05 via EPA600/R-93/116 Method

						1 -1 0 1 10	07000005 0040
Client Sample ID: 4.1					Lab Sample ID:	672000635-0010	
Sample Description:	74 Templeton/CT - Pinholes w	vith small fissure	es - Room 02				
	Analyzad		Non	-Asbestos			
TEST	Analyzed Date	Color		Non-Fibrous	Asbestos	Comment	
PLM	4/09/2020	Gray	80.0%		None Detected		
	40					Lab Cample ID:	672000625 0044
Client Sample ID:	4.2					Lab Sample ID:	672000635-0011
Sample Description:	74 Templeton/CT - Pinholes w	ith small fissure	es - Room 02				
	Analyzed		Non	-Asbestos			
TEST	Date	Color		Non-Fibrous	Asbestos	Comment	
PLM	4/09/2020	Gray	80.0%	20.0%	None Detected		
Client Semple ID:	4.3	······································				Lab Sample ID:	672000635-0012
Client Sample ID:		20 10 C	D 00			Lab Sample ID.	072000033-0012
Sample Description:	74 Templeton/CT - Pinholes w	ith small tissure	es - Room 02				
	Analyzed		Non	-Asbestos			
TEST	Date	Color		Non-Fibrous	Asbestos	Comment	
PLM	4/13/2020	Gray	80.0%		None Detected		
Client Semple ID:	5.1	······				Lab Sample ID:	672000635-0013
Client Sample ID: Sample Description:		II. D 04				Lab Sample ID.	07200000-0010
Sample Description.	74 Templeton/Skim coat - Wa	II - Room 01					
	Analyzed		Non-Asbestos				
TEST	Date	Color		Non-Fibrous	Asbestos	Comment	
PLM	4/09/2020				Insufficient Material	Paint only	
Client Sample ID:	5.2	······				Lab Sample ID:	672000635-0014
Sample Description:		II. D 04				Lub Gampie ib.	07200000-0014
Sample Description.	74 Templeton/Skim coat - Wa	II - ROOM 01					
	Analyzed		Non	-Asbestos			
TEST	Date	Color		Non-Fibrous	Asbestos	Comment	
PLM	4/09/2020				Insufficient Material	Paint only	
Client Sample ID:	5.3					Lab Sample ID:	672000635-0015
Sample Description:	74 Templeton/Skim coat - Wa	II - Poom 01				•	
	74 Templeton/okim coat - wa	11 - 1100111 0 1					
	Analyzed		Non	-Asbestos			
TEST	Date	Color	Fibrous	Non-Fibrous	Asbestos	Comment	
PLM	4/13/2020				Insufficient Material	Paint only	
Client Sample ID:	6.1-Vinyl Floor Tile					Lab Sample ID:	672000635-0016
Sample Description:	74 Templeton/VFT - Beige wit	h design - Poor	m 00			•	
	74 Templeton/V1 1 Deige wit	ir design - reon	11 00				
	Analyzed		Non	-Asbestos			
TEST	Date	Color	Fibrous	Non-Fibrous	Asbestos	Comment	
PLM	4/09/2020	Beige	0.0%	98.0%	2% Chrysotile		
Client Sample ID:	6.1-Mastic					Lab Sample ID:	672000635-0016A
Sample Description:					,		
Campio 2000 ipuoli.	7+ Templeton/VFT - beige wit	ii ucsiyii - R001	11 00				
	Analyzed		Non	-Asbestos			
TEST	Date	Color		Non-Fibrous	Asbestos	Comment	
PLM	4/09/2020	Yellow	0.0%		None Detected		
					 		



22 Antares Drive Suite 102 Ottawa, ON K2E 7Z6 Phone/Fax: (343) 882-6076 / (343) 882-6077 http://www.EMSL.com / ottawalab@EMSL.com EMSL Canada Order 672000635 Customer ID: 55CTCS25B Customer PO: 0Z2-021101 Project ID: Ottawa DSS

Test Report: Asbestos Analysis of Bulk Materials for Ontario Regulation 278/05 via EPA600/R-93/116 Method

			EPA600/R-S	93/116 Meth	<u>oa</u>		
Client Sample ID:	6.2-Vinyl Floor Tile			Lab Sample ID:	672000635-0017		
Sample Description:	74 Templeton/VFT - Beige v	vith design - Roo	m 00				
	Analyzed		Non-A	sbestos			
TEST	Date	Color	Fibrous N	lon-Fibrous	Asbestos	Comment	
PLM	4/09/2020			Positive	e Stop (Not Analyzed)		
Client Sample ID:	6.2-Mastic					Lab Sample ID:	672000635-0017A
Sample Description:	74 Templeton/VFT - Beige w	vith design - Roo	m 00				
	Analyzed		Non-A	sbestos			
TEST	Date	Color	Fibrous N	lon-Fibrous	Asbestos	Comment	
PLM	4/13/2020	Yellow	0.0%	100.0%	None Detected		
Client Sample ID:	6.3-Vinyl Floor Tile					Lab Sample ID:	672000635-0018
Sample Description:	74 Templeton/VFT - Beige v	vith design - Roo	m 00				
	· ·	-					
	Analyzed		Non-A	sbestos			
TEST	Date	Color	Fibrous N	lon-Fibrous	Asbestos	Comment	
PLM	4/09/2020			Positive	e Stop (Not Analyzed)		
Client Sample ID:	6.3-Mastic					Lab Sample ID:	672000635-0018A
Sample Description:	74 Templeton/VFT - Beige v	vith design - Roo	m 00				
	Analyzed		Non-A	sbestos			
TEST	Date	Color	Fibrous N	lon-Fibrous	Asbestos	Comment	
PLM	4/13/2020	Yellow	0.0%	100.0%	None Detected		
Client Sample ID:	7.1					Lab Sample ID:	672000635-0019
Sample Description:	74 Templeton/VFT - grey with	th light and dark	spots - Room 101				
	Analyzed		Non-A	sbestos			
TEST	Date	Color		lon-Fibrous	Asbestos	Comment	
PLM	4/09/2020	Gray	15.0%	85.0%	None Detected		
Client Sample ID:	7.2-Vinyl Floor Tile					Lab Sample ID:	672000635-0020
Sample Description:	74 Templeton/VFT - grey with	th light and dark	spots - Room 101				
	Analyzed		Non-A	sbestos			
TEST	Date	Color	Fibrous N	lon-Fibrous	Asbestos	Comment	
PLM	4/09/2020	Gray	15.0%	85.0%	None Detected		
Client Sample ID:	7.2-Mastic					Lab Sample ID:	672000635-0020A
Sample Description:	74 Templeton/VFT - grey with	th light and dark	spots - Room 101				
	- *	•					
	Analyzed		Non-A	sbestos			
TEST	Date	Color	Fibrous N	lon-Fibrous	Asbestos	Comment	
PLM	4/09/2020	Clear	0.0%	100.0%	None Detected		
Client Sample ID:	7.3-Vinyl Floor Tile					Lab Sample ID:	672000635-0021
Sample Description:	74 Templeton/VFT - grey with	th light and dark	spots - Room 101			-	
			.,				
	Analyzed		Non-A	sbestos			
	_ *						

Fibrous Non-Fibrous

85.0%

15.0%

Asbestos

None Detected

Comment

Date

4/13/2020

Color

Gray

TEST

PLM



22 Antares Drive Suite 102 Ottawa, ON K2E 7Z6 Phone/Fax: (343) 882-6076 / (343) 882-6077 http://www.EMSL.com / ottawalab@EMSL.com

EMSL Canada Order 672000635 55CTCS25B Customer ID: 0Z2-021101 Customer PO: Ottawa DSS Project ID:

Test Report: Asbestos Analysis of Bulk Materials for Ontario Regulation 278/05 via EPA600/R-93/116 Method

			.1 7000/11				
Client Sample ID:	7.3-Mastic					Lab Sample ID:	672000635-0021A
Sample Description:	74 Templeton/VFT - grey with	n light and dark sp	oots - Room 1	01			
	Analyzed		Non	-Asbestos			
TEST	Date	Color		Non-Fibrous	Asbestos	Comment	
PLM	4/13/2020				Insufficient Material		
Client Sample ID:	8.1					Lab Sample ID:	672000635-0022
Sample Description:	74 Templeton/CT - Pinholes v	with shallow fissu	res - 74A - Ro	oom 04		•	
	Analyzed		Non	-Asbestos			
TEST	Date	Color		Non-Fibrous	Asbestos	Comment	
PLM	4/09/2020	Brown	98.0%		None Detected		
Client Sample ID:	8.2					Lab Sample ID:	672000635-0023
Sample Description:	74 Templeton/CT - Pinholes v	with shallow fissu	res - 74A - Ro	oom 04		Lab Sample ID.	07200000-0020
TEST	Analyzed	Color		-Asbestos Non-Fibrous	Asbestos	Comment	
PLM	4/09/2020	Brown	98.0%		None Detected	Comment	
		UWII	90.0%	Z.U 70	None Detected		
Client Sample ID:	8.3					Lab Sample ID:	672000635-0024
Sample Description:	74 Templeton/CT - Pinholes v	with shallow fissu	res - 74A - Ro	oom 04			
	Analyzed		Non	-Asbestos			
TEST	Date	Color	Fibrous	Non-Fibrous	Asbestos	Comment	
PLM	4/13/2020	Brown	98.0%	2.0%	None Detected		
Client Sample ID:	9.1-Parque					Lab Sample ID:	672000635-0025
Sample Description:	74 Templeton/Parquet floor -	74A - Room 106					
TEOT	Analyzed		Non	-Asbestos			
TEST	Analyzed Date	Color		-Asbestos Non-Fibrous	Asbestos	Comment	
		Color Brown		Non-Fibrous	Asbestos None Detected	Comment	
PLM	Date 4/12/2020		Fibrous	Non-Fibrous			672000635-0025A
PLM Client Sample ID:	Date 4/12/2020 9.1-Mastic	Brown	Fibrous	Non-Fibrous		Comment Lab Sample ID:	672000635-0025A
PLM Client Sample ID:	Date 4/12/2020	Brown	Fibrous	Non-Fibrous			672000635-0025A
PLM Client Sample ID:	9.1-Mastic 74 Templeton/Parquet floor -	Brown	Fibrous 98.0%	Non-Fibrous			672000635-0025A
PLM Client Sample ID:	Date 4/12/2020 9.1-Mastic	Brown	98.0%	Non-Fibrous 2.0%			672000635-0025A
Client Sample ID: Sample Description: TEST	9.1-Mastic 74 Templeton/Parquet floor - Analyzed	Brown 74A - Room 106	98.0%	Non-Fibrous 2.0% -Asbestos Non-Fibrous	None Detected	Lab Sample ID:	672000635-0025A
Client Sample ID: Sample Description: TEST	9.1-Mastic 74 Templeton/Parquet floor - Analyzed Date 4/12/2020	Brown 74A - Room 106 Color	98.0% Non Fibrous	Non-Fibrous 2.0% -Asbestos Non-Fibrous	None Detected Asbestos	Lab Sample ID:	672000635-0025A 672000635-0026
Client Sample ID: Sample Description: TEST PLM Client Sample ID:	9.1-Mastic 74 Templeton/Parquet floor - Analyzed Date 4/12/2020 9.2-Parque	Brown 74A - Room 106 Color Beige	98.0% Non Fibrous	Non-Fibrous 2.0% -Asbestos Non-Fibrous	None Detected Asbestos	Lab Sample ID: Comment	
Client Sample ID: Sample Description: TEST PLM Client Sample ID:	9.1-Mastic 74 Templeton/Parquet floor - Analyzed Date 4/12/2020 9.2-Parque	Brown 74A - Room 106 Color Beige	98.0% Non Fibrous	Non-Fibrous 2.0% -Asbestos Non-Fibrous	None Detected Asbestos	Lab Sample ID: Comment	
Client Sample ID: Sample Description: TEST PLM Client Sample ID:	9.1-Mastic 74 Templeton/Parquet floor - Analyzed Date 4/12/2020 9.2-Parque	Brown 74A - Room 106 Color Beige	98.0% Non Fibrous 5.0%	Non-Fibrous 2.0% -Asbestos Non-Fibrous	None Detected Asbestos	Lab Sample ID: Comment	
Client Sample ID: Sample Description: TEST PLM Client Sample ID: Sample Description: TEST	Pate 4/12/2020 9.1-Mastic 74 Templeton/Parquet floor - Analyzed Date 4/12/2020 9.2-Parque 74 Templeton/Parquet floor - Analyzed Date	Brown 74A - Room 106 Color Beige	Non Fibrous 5.0% Non Fibrous	-Asbestos Non-Fibrous 95.0% -Asbestos Non-Fibrous	None Detected Asbestos	Lab Sample ID: Comment	
Client Sample ID: Sample Description: TEST PLM Client Sample ID: Sample Description:	Pate 4/12/2020 9.1-Mastic 74 Templeton/Parquet floor - Analyzed Date 4/12/2020 9.2-Parque 74 Templeton/Parquet floor - Analyzed	Brown 74A - Room 106 Color Beige 74A - Room 106	98.0% Non Fibrous 5.0%	-Asbestos Non-Fibrous 95.0% -Asbestos Non-Fibrous	Asbestos None Detected	Lab Sample ID: Comment Lab Sample ID:	
Client Sample ID: Sample Description: TEST PLM Client Sample ID: Sample Description: TEST	Pate 4/12/2020 9.1-Mastic 74 Templeton/Parquet floor - Analyzed Date 4/12/2020 9.2-Parque 74 Templeton/Parquet floor - Analyzed Date	Brown 74A - Room 106 Color Beige 74A - Room 106 Color	Non Fibrous 5.0% Non Fibrous	-Asbestos Non-Fibrous 95.0% -Asbestos Non-Fibrous	Asbestos Asbestos	Lab Sample ID: Comment Lab Sample ID:	
Client Sample ID: Sample Description: TEST PLM Client Sample ID: Sample Description: TEST PLM Client Sample ID: Client Sample ID:	9.1-Mastic 74 Templeton/Parquet floor - Analyzed Date 4/12/2020 9.2-Parque 74 Templeton/Parquet floor - Analyzed Date 4/12/2020	Brown 74A - Room 106 Color Beige 74A - Room 106 Color Brown	Non Fibrous 5.0% Non Fibrous	-Asbestos Non-Fibrous 95.0% -Asbestos Non-Fibrous	Asbestos Asbestos	Lab Sample ID: Comment Lab Sample ID: Comment	672000635-0026
Client Sample ID: Sample Description: TEST PLM Client Sample ID: Sample Description: TEST PLM Client Sample ID: Client Sample ID:	9.1-Mastic 74 Templeton/Parquet floor - Analyzed Date 4/12/2020 9.2-Parque 74 Templeton/Parquet floor - Analyzed Date 4/12/2020 9.2-Mastic 74 Templeton/Parquet floor -	Brown 74A - Room 106 Color Beige 74A - Room 106 Color Brown	Non Fibrous 5.0% Non Fibrous 98.0%	-Asbestos Non-Fibrous 95.0% -Asbestos Non-Fibrous -Asbestos Non-Fibrous 2.0%	Asbestos Asbestos	Lab Sample ID: Comment Lab Sample ID: Comment	672000635-0026
Client Sample ID: Sample Description: TEST PLM Client Sample ID: Sample Description:	Pate 4/12/2020 9.1-Mastic 74 Templeton/Parquet floor - Analyzed Date 4/12/2020 9.2-Parque 74 Templeton/Parquet floor - Analyzed Date 4/12/2020 9.2-Mastic	Brown 74A - Room 106 Color Beige 74A - Room 106 Color Brown	Non Fibrous 98.0% Non Fibrous 98.0% Non Fibrous 98.0%	-Asbestos Non-Fibrous 95.0% -Asbestos Non-Fibrous	Asbestos Asbestos	Lab Sample ID: Comment Lab Sample ID: Comment	672000635-0026



22 Antares Drive Suite 102 Ottawa, ON K2E 7Z6 Phone/Fax: (343) 882-6076 / (343) 882-6077 http://www.EMSL.com / ottawalab@EMSL.com EMSL Canada Order 672000635
Customer ID: 55CTCS25B
Customer PO: 0Z2-021101
Project ID: Ottawa DSS

Test Report: Asbestos Analysis of Bulk Materials for Ontario Regulation 278/05 via EPA600/R-93/116 Method

			2A600/R-93/116 Weth	ou		
Client Sample ID:	9.3-Parque				Lab Sample ID:	672000635-0027
Sample Description:	74 Templeton/Parquet floor -	74A - Room 107				
TEST	Analyzed Date	Color	Non-Asbestos Fibrous Non-Fibrous	Asbestos	Comment	
PLM	4/13/2020	Brown	98.0% 2.0%	None Detected		
Client Sample ID:	9.3-Mastic				Lab Sample ID:	672000635-0027A
Sample Description:	74 Templeton/Parquet floor -	74A Poom 107			Lub Gampie ib.	07200000-0027A
sampre Becompation.	74 Templeton/Farquet 11001 -	74A - 100111 107				
	Analyzed		Non-Asbestos			
TEST	Date	Color	Fibrous Non-Fibrous	Asbestos	Comment	
PLM	4/13/2020	Beige	5.0% 95.0%	None Detected		
Client Sample ID:	10.1				Lab Sample ID:	672000635-0028
Sample Description:	74 Templeton/DJC					
TEOT	Analyzed	Cala	Non-Asbestos	Asharta	Cam	
TEST PLM	4/12/2020	Color White	Fibrous Non-Fibrous 0.0% 100.0%	Asbestos None Detected	Comment	
		vviile	0.0% 100.0%	None Detected		
Client Sample ID:	10.2				Lab Sample ID:	672000635-0029
Sample Description:	74 Templeton/DJC					
	Analyzed		Non-Asbestos			
TEST	Date	Color	Fibrous Non-Fibrous	Asbestos	Comment	
PLM	4/12/2020	White	0.0% 100.0%	None Detected		
Client Sample ID:	10.3				Lab Sample ID:	672000635-0030
Sample Description:	74 Templeton/DJC					
	•					
	Analyzed		Non-Asbestos			
TEST	Date	Color	Fibrous Non-Fibrous	Asbestos	Comment	
PLM	4/12/2020	Tan	0.0% 98.0%	2% Chrysotile		
Client Sample ID:	10.4				Lab Sample ID:	672000635-0031
Sample Description:	74 Templeton/DJC					
	A		No. Asharta			
TEST	Analyzed Date	Color	Non-Asbestos Fibrous Non-Fibrous	Asbestos	Comment	
PLM	4/12/2020			Stop (Not Analyzed)		
Client Sample ID:	10.5				Lab Sample ID:	672000635-0032
Sample Description:	74 Templeton/DJC					
	. I Tomplotoffiboo					
	Analyzed		Non-Asbestos			
TEST	Date	Color	Fibrous Non-Fibrous	Asbestos	Comment	
PLM	4/12/2020		Positive	Stop (Not Analyzed)		
Client Sample ID:	10.6				Lab Sample ID:	672000635-0033
Sample Description:	74 Templeton/DJC					
TEOT	Analyzed	Oct	Non-Asbestos	A-14:	Command	
TEST	Date	Color	Fibrous Non-Fibrous	Asbestos	Comment	

Positive Stop (Not Analyzed)

4/12/2020

PLM



22 Antares Drive Suite 102 Ottawa, ON K2E 7Z6 Phone/Fax: (343) 882-6076 / (343) 882-6077 http://www.EMSL.com / ottawalab@EMSL.com EMSL Canada Order 672000635
Customer ID: 55CTCS25B
Customer PO: 0Z2-021101
Project ID: Ottawa DSS

Test Report: Asbestos Analysis of Bulk Materials for Ontario Regulation 278/05 via FPA600/R-93/116 Method

			EPA600/R-93/11	6 Method		
Client Sample ID:	10.7				Lab Sample ID:	672000635-0034
Sample Description:	74 Templeton/DJC					
	Analyzed		Non-Asbesto	s		
TEST	Date	Color	Fibrous Non-Fib		Comment	
PLM	4/12/2020			Positive Stop (Not Analyzed)		
Client Sample ID:	11.1-Skim Coat				Lab Sample ID:	672000635-0035
Sample Description:	74 Templeton/Plaster					
	Analyzed		Non-Asbesto			
TEST	Date	Color	Fibrous Non-Fib		Comment	
PLM	4/12/2020	White	0.0% 100.	0% None Detected		
Client Sample ID:	11.1-Base Coat				Lab Sample ID:	672000635-0035A
Sample Description:	74 Templeton/Plaster					
	Analyzed		Non-Asbesto		_	
TEST	Date	Color	Fibrous Non-Fib		Comment	
PLM	4/12/2020	Gray	1.0% 99.	0% None Detected		
Client Sample ID:	11.2-Skim Coat				Lab Sample ID:	672000635-0036
Sample Description:	74 Templeton/Plaster					
	Analyzed		Non-Asbesto			
TEST	Date	Color	Fibrous Non-Fib		Comment	
PLM	4/12/2020	White	0.0% 100.	0% None Detected		
Client Sample ID:	11.2-Base Coat				Lab Sample ID:	672000635-0036A
Sample Description:	74 Templeton/Plaster					
	Analyzed		Non-Asbesto			
TEST	Date	Color	Fibrous Non-Fib		Comment	
PLM	4/12/2020	Gray	1.0% 99.	0% None Detected		
Client Sample ID:	11.3-Skim Coat				Lab Sample ID:	672000635-0037
Sample Description:	74 Templeton/Plaster					
	Analyzed		Non-Asbesto	s		
TEST	Date	Color	Fibrous Non-Fib		Comment	
PLM	4/12/2020	White	0.0% 100.	0% None Detected		
Client Sample ID:	11.3-Base Coat				Lab Sample ID:	672000635-0037A
Sample Description:	74 Templeton/Plaster					
	Analyzed		Non-Asbesto			
TEST	Date	Color	Fibrous Non-Fib		Comment	
PLM	4/12/2020	Gray	1.0% 99.	0% None Detected		
Client Sample ID:	11.4-Skim Coat				Lab Sample ID:	672000635-0038
Sample Description:	74 Templeton/Plaster					
	Analyzed		Non-Asbesto	s		
TEST	Date	Color	Fibrous Non-Fib	rous Asbestos	Comment	
PLM	4/12/2020	White	0.0% 100.	0% None Detected		



22 Antares Drive Suite 102 Ottawa, ON K2E 7Z6 Phone/Fax: (343) 882-6076 / (343) 882-6077 http://www.EMSL.com / ottawalab@EMSL.com EMSL Canada Order 672000635 Customer ID: 55CTCS25B Customer PO: 0Z2-021101 Project ID: Ottawa DSS

Test Report: Asbestos Analysis of Bulk Materials for Ontario Regulation 278/05 via EPA600/R-93/116 Method

Client Sample ID:	11.4-Base Coat					Lab Sample ID:	672000635-0038A
Sample Description:	74 Templeton/Plaster						
	Analyzed		Non-	-Asbestos			
TEST	Date	Color	Fibrous	Non-Fibrous	Asbestos	Comment	
PLM	4/12/2020				Insufficient Material		
Client Sample ID:	11.5-Skim Coat					Lab Sample ID:	672000635-0039
Sample Description:	74 Templeton/Plaster						
	Analyzed		Non-	-Asbestos			
TEST	Date	Color	Fibrous	Non-Fibrous	Asbestos	Comment	
PLM	4/12/2020	White	0.0%	97.0%	3% Chrysotile		
Client Sample ID:	11.5-Base Coat					Lab Sample ID:	672000635-0039A
Sample Description:	74 Templeton/Plaster						
	Analyzed		Non-	-Asbestos			
TEST	Date	Color	Fibrous	Non-Fibrous	Asbestos	Comment	
PLM	4/12/2020	Gray	1.0%	99.0%	None Detected		
Client Sample ID:	11.6-Skim Coat					Lab Sample ID:	672000635-0040
Sample Description:	74 Templeton/Plaster						
	Analyzed		Non-	-Asbestos			
TEST	Date	Color	Fibrous	Non-Fibrous	Asbestos	Comment	
PLM	4/12/2020	 		Positi	ve Stop (Not Analyzed)		
Client Sample ID:	11.6-Base Coat					Lab Sample ID:	672000635-0040A
Sample Description:	74 Templeton/Plaster						
	Analyzed		Non-	-Asbestos			
TEST	Date	Color	Fibrous	Non-Fibrous	Asbestos	Comment	
PLM	4/13/2020	Gray	1.0%	99.0%	None Detected		
Client Sample ID:	11.7-Skim Coat					Lab Sample ID:	672000635-0041
Sample Description:	74 Templeton/Plaster						
	Analyzed		Non-	-Asbestos			
TEST	Date	Color	Fibrous	Non-Fibrous	Asbestos	Comment	
PLM	4/12/2020			Positi	ve Stop (Not Analyzed)		
Client Sample ID:	11.7-Base Coat					Lab Sample ID:	672000635-0041A
Sample Description:	74 Templeton/Plaster						
	Analyzed		Non-	-Asbestos			
TEST	Date	Color		Non-Fibrous	Asbestos	Comment	
PLM	4/13/2020	Gray	1.0%	99.0%	None Detected		



22 Antares Drive Suite 102 Ottawa, ON K2E 7Z6 Phone/Fax: (343) 882-6076 / (343) 882-6077 http://www.EMSL.com / ottawalab@EMSL.com EMSL Canada Order 672000635
Customer ID: 55CTCS25B
Customer PO: 0Z2-021101
Project ID: Ottawa DSS

Test Report: Asbestos Analysis of Bulk Materials for Ontario Regulation 278/05 via EPA600/R-93/116 Method

Analyst(s):		
Ewa Krupinska	PLM (35)	
Simon Parent	PLM (14)	
Reviewed and approved by	:	Smithal

Simon Parent, Laboratory Manager or Other Approved Signatory

None Detected = <0.1%. EMSL maintains liability limited to cost of analysis. This report relates only to the samples reported above and may not be reproduced, except in full, without written approval by EMSL. EMSL bears no responsibility for sample collection activities or analytical method limitations. Interpretation and use of test results are the responsibility of the client. Samples received in good condition unless otherwise noted. This report must not be used to claim product endorsement by NVLAP of any agency or the U.S. Government

Samples analyzed by EMSL Canada Inc. Ottawa, ON

Initial report from: 04/13/202015:35:33



2756 Slough Street, Mississauga, ON L4T 1G3

(289) 997-4602 / (289) 997-4607

http://www.EMSL.com torontolab@emsl.com CustomerID: CustomerPO: 552003828 55CTCS25B 0Z2-021101

ProjectID:

EMSL Canada Or

Stefan Holik **McIntosh Perry Consulting Engineers Ltd** 115 Walgreen Rd RR 3 Carp, ON K0A 1L0

Phone: Fax:

(613) 836-2184

04/06/20 10:41 AM

Collected:

Received:

Project: University of Ottawa 0Z2-021101 Ottawa DSS

Test Report: Lead in Paint Chips by Flame AAS (SW 846 3050B/7000B)*

Client SampleDescription	Collected Analyzed	Weight RDL	Lead Concentration
PB1 552003828-0001	4/7/2020 Site: Beige window and wall - Room 202	0.2503 g	80 ppm <80 ppm
PB2 552003828-0002	4/7/2020 Site: Grey floor - Room 01	0.2473 g	81 ppm <81 ppm
PB3 552003828-0003	4/7/2020 Site: White door frame - Room 101	0.1875 g	110 ppm 1400 ppm

Rowena Fanto, Lead Supervisor or other approved signatory

*Analysis following Lead in Paint by EMSL SOP/Determination of Environmental Lead by FLAA. Reporting limit is 0.008 % wt based on the minimum sample weight per our SOP. Unless noted, results in this report are not blank corrected. EMSL maintains liability limited to cost of analysis. Interpretation and use of test results are the responsibility of the client. This report relates only to the samples reported above, and may not be reproduced, except in full, without written approval by EMSL. EMSL bears no responsibility for sample collection activities or analytical method limitations. The report reflects the samples as received. When the information supplied by the customer can affect the validity of the results, it will be noted on the reoprt. "<" (less than) result signifies the analyte was not detected at or above the reporting limit. Measurement of uncertainty is available upon request. The QC data associated with the sample results included in this report meet the recovery and precision requirements unless specifically indicated otherwise. Definitions of modifications are available upon request.

Samples analyzed by EMSL Canada Inc. Mississauga, ON AIHA-LAP, LLC - ELLAP #196142

APPENDIX D

Site Photographs



Photo 1: A view of asbestoscontaining drywall joint compound and plaster was observed within the subject building.



Photo 2: A view of asbestoscontaining drywall joint compound and plaster was observed within the subject building.



Photo 3: A view of asbestoscontaining vinyl floor tiles (Beige with Design) observed in Room 100A.



View of previously identified asbestoscontaining ceiling texture coat observed in Room 103.



Photo 5: View of damaged asbestos-containing drywall joint compound observed in Room 00.



View of damaged low levels of lead white paint observed on the ceiling of Room 101.



Photo 7: View of damaged lead-containing grey paint observed on the exterior front porch.



Photo 8: A typical view of radioactive smoke detector observed throughout the subject building.



View of suspect mould growth observed on asbestos-containing drywall in Room 03.

APPENDIX E

Asbestos-Containing Materials Checklists

Floor/Level	Room	Type of ACM	Description	Asbestos Confirmed/ Suspected	Friable/Non-Friable	Damaged/ Deteriorated	Accessibility	Level of Work Near Material	Approx. Ouantity	Unit	Recommended Action	Estimated Abatement Cost	Comments
1	Throughout Subject Building	Drywall Joint Compound	Wall/Ceiling	Confirmed	-	Good Condition	Easy	Low	Throughout	-	Manage in Place		
1	Room 100A	Texture Coat	Ceiling	Confirmed	Friable	Good Condition	Easy	Low	80	-	Manage in Place		
1	Room 101	Texture Coat	Ceiling	Confirmed	Friable	Good Condition	Easy	Low	120	-	Manage in Place		
1	Room 101A	Texture Coat	Ceiling	Confirmed	Friable	Good Condition	Easy	Low	50	SF	Manage in Place		
1	Room 102	Texture Coat	Ceiling	Confirmed	Friable	Good Condition	Easy	Low	100	-	Manage in Place		
1	Room 103	Texture Coat	Ceiling	Confirmed	Friable	Good Condition	Easy	Low	200	-	Manage in Place		
1	Room 105	Texture Coat	Ceiling	Confirmed	Friable	Good Condition	Easy	Low	180	SF	Manage in Place		
1	Room 106	Texture Coat	Ceiling	Confirmed	Friable	Good Condition	Easy	Low	150	SF	Manage in Place		
1	Room 106A	Texture Coat	Ceiling	Confirmed	Friable	Good Condition	Easy	Low	20	-	Manage in Place		
1	Room 107	Texture Coat	Ceiling	Confirmed	Friable	Good Condition	Easy	Low	150	SF	Manage in Place		
1	Room 107A	Texture Coat	Ceiling	Confirmed	Friable	Good Condition	Easy	Low	20	-	Manage in Place		
1	Throughout Subject Building	Plaster	Wall/Ceiling	Confirmed	Friable	Good Condition	Easy	Low	Throughout	-	Manage in Place		
1	Room 100A	12" x 12" Vinyl Floor Tile	Beige with Design	Confirmed	Non- Friable	Good Condition	Easy	Low	50	SF	Manage in Place		
2	Throughout Subject Building	Drywall Joint Compound	Wall/Ceiling	Confirmed	-	Good Condition	Easy	Low	Throughout	-	Manage in Place		
2	Throughout Subject Building	Plaster	Wall/Ceiling	Confirmed	Friable	Good Condition	Easy	Low	Throughout	-	Manage in Place		
3	Throughout Subject Building	Plaster	Wall/Ceiling	Confirmed	Friable	Good Condition	Easy	Low	Throughout	-	Manage in Place		
All	Exterior	Roofing Materials	-	Suspected	-	Good Condition	Difficult	Low	Throughout	-	Manage in Place		



Floor/Level	Room	Type of ACM	Description	Asbestos Confirmed/ Suspected	Friable/Non-Friable	Damaged/ Deteriorated	Accessibility	Level of Work Near Material	Approx. Quantity	Unit	Recommended Action	Estimated Abatement Cost	Comments
All	Throughout Subject Building	Concrete Block Mortar	-	Suspected	ī	Good Condition	Easy	Low	Throughout	-	Manage in Place		
All	Throughout Subject Building	Ceramic Wall Tile Grout	-	Suspected	i	Good Condition	Easy	Low	Throughout	-	Manage in Place		
All	Throughout Subject Building	Brick Mortar	-	Suspected	ī	Good Condition	Easy	Low	Throughout	-	Manage in Place		
All	Throughout Subject Building	Ceramic Floor Tile Grout	-	Suspected	-	Good Condition	Easy	Low	Throughout	-	Manage in Place		
В	Room 03	Drywall Joint Compound	Wall/Ceiling	Confirmed	-	Poor Condition	Easy	Low	5	SF	Repair or Remove Following Type 1 Abatement Procedures	\$500.00	
В	Throughout Subject Building	Drywall Joint Compound	Wall/Ceiling	Confirmed	-	Good Condition	Easy	Low	Throughout	-	Manage in Place		
В	Throughout Subject Building	Plaster	Wall/Ceiling	Confirmed	Friable	Good Condition	Easy	Low	Throughout	-	Manage in Place		
В	Room 00	12" x 12" Vinyl Floor Tile	Beige with Design	Confirmed	Non- Friable	Good Condition	Easy	Low	50	SF	Manage in Place		
В	Room 00B	12" x 12" Vinyl Floor Tile	Beige with Design	Confirmed	Non- Friable	Good Condition	Easy	Low	75	SF	Manage in Place		
В	Room 00C	12" x 12" Vinyl Floor Tile	Beige with Design	Confirmed	Non- Friable	Good Condition	Easy	Low	65	SF	Manage in Place		
В	Room 06	12" x 12" Vinyl Floor Tile	Beige with Design	Confirmed	Non- Friable	Good Condition	Easy	Low	30	SF	Manage in Place		



APPENDIX F

Hazardous Containing Materials Checklists

Floor/Level	Location	DS Type	Component	Colour	Condition	Manufacturer	Quantity#	Unit	Suspected/ Confirmed	Recommended Action	Estimated Abatement Cost	Comments
1	Room 103	Lead	Door and Frame Paint	White	Good Condition	N/A	Throughout	-	Confirmed	Manage in Place		
1	Room 101	Ozone Depleting Substances (ODS)	Refrigerator	N/A	Good Condition	Inglis	1		Confirmed	Manage in Place		R134a
1	Room 104	Lead	Ceiling Paint	White	Poor Condition	N/A	10	LF	Confirmed	Paint must be removed and/or stabilized following Class 1/2 or Type 1/2 lead Procedures as per MOL and EACC Guidelines.	\$500.00	
1	Room 101	Lead	Ceiling Paint	White	Poor Condition	N/A	1	SF	Confirmed	Paint must be removed and/or stabilized following Class 1/2 or Type 1/2 lead Procedures as per MOL and EACC Guidelines.	\$500.00	
All	Throughout Subject Building	Mercury	Fluorescent Light Tubes	N/A	Good Condition	N/A	Throughout	-	Confirmed	Manage in Place		
All	Throughout Subject Building	Polychlorinated Biphenyls (PCBs)	Ballast	N/A	Good Condition	N/A	Throughout	-	Confirmed	Manage in Place		
All	Throughout Subject Building	Silica	Concrete, Mortar, Etc.	N/A	Good Condition	N/A		-	Confirmed	Manage in Place		
All	Throughout Subject Building	Lead	Wall Paint	White	Good Condition	N/A	Throughout	-	Confirmed	Manage in Place		
All	Throughout Subject Building	Radioactive Materials	Smoke Detectors	N/A	Good Condition	N/A	Throughout	-	Confirmed	Manage in Place		
All	Throughout Subject Building	Lead	Door and Frame Paint	White	Good Condition	N/A	Throughout	-	Confirmed	Manage in Place		
В	Room 05	Ozone Depleting Substances (ODS)	Refrigerator	N/A	Good Condition	Westhouse	1		Confirmed	Manage in Place		Unknown Refrigerant
В	Room 00C	Lead	Door Paint	Brown	Good Condition	N/A	Throughout	-	Confirmed	Manage in Place		
В	Room 04	Water Damage	Ceiling Tiles	N/A	Poor Condition	N/A	1	С	Confirmed	Should be replaced as part of regular maintenance.		
В	Room 01	Water Damage	Ceiling Tiles	N/A	Poor Condition	N/A	1	С	Confirmed	Should be replaced as part of regular maintenance.		
В	Room 03	Mould	Drywall	N/A	Poor Condition	N/A	5	SF	Confirmed	Repair or Remove Following Type 1 Abatement Procedures	\$500.00	
Exterior	-	Lead	Hand railings and foundation	White	Good Condition	N/A	Throughout	-	Confirmed	Manage in Place		

1

Floor/Level	Location	DS Type	Component	Colour	Condition	Manufacturer	Quantity #	Unit	Suspected/Confirmed	Recommended Action	Estimated Abatement Cost	Comments
Exterior	,	Lead	Front Porch	Grey	Poor Condition	N/A	20	SF	Confirmed	Paint must be removed and/or stabilized following Class 1/2 or Type 1/2 lead Procedures as per MOL and EACC Guidelines.	\$500.00	
Exterior	-	Lead	Front Door	Brown	Good Condition	N/A	Throughout	-	Confirmed	Manage in Place		



APPENDIX G

Site Sampling & Location Plans

Tel: 905.856.5200 Fax: 905.695.0221 Toll Free: 1.888.348.8991 www.mcintoshperry.com

THE CONTRACTOR SHALL CHECK AND VERIFY ALL DIMENSIONS, REPORT ALL ERRORS AND OMISSIONS TO THE CONSULTANTS, PRIOR TO PROCEEDING WITH ANY WORKS.

Legend:

▲Asbestos Bulk Sample ☐Lead Paint Sample <LOD

ACM Vinyl floor Tile (VFT) ACM Texture Coat ■Lead Paint Sample >LOD

NOTES: Drywall with ACM Joint Compound and ACM Plaster is present throughout.

UNIVERSITY OF OTTAWA

74 TEMPLETON

DESIGNATED SUBSTANCE SURVEY

PROJECT:

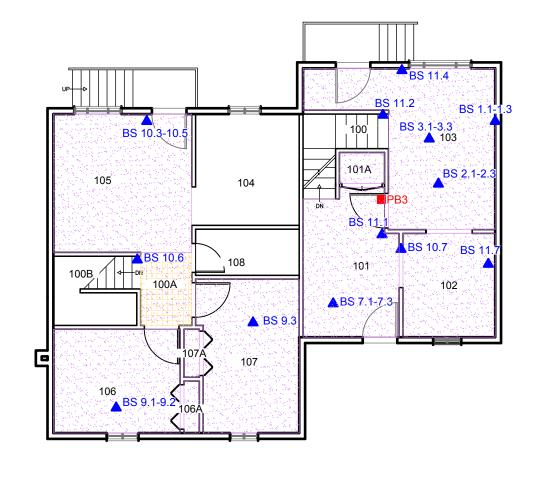
HAZARDOUS MATERIALS SURVEY.

SCALE:

DRAWN:

DATE: 1:100 OCTOBER 13, 2020

DESCRIPTION DRAWING AO J.T. M.M.



6240 HIGHWAY 7 SUITE 200 WOODBRIDGE ON L4H 4G3 Tel: 905.856.5200 Fax: 905.695.0221 Toll Free: 1.888.348.8991 www.mcintoshperry.com

THE CONTRACTOR SHALL CHECK AND VERIFY ALL DIMENSIONS, REPORT ALL ERRORS AND OMISSIONS TO THE CONSULTANTS, PRIOR TO PROCEEDING WITH ANY WORKS.

Legend:

▲Asbestos Bulk Sample ☐Lead Paint Sample <LOD

ACM Vinyl floor Tile (VFT) ACM Texture Coat

■Lead Paint Sample >LOD NOTES: Drywall with ACM Joint Compound and ACM Plaster is present throughout. UNIVERSITY OF OTTAWA

74 TEMPLETON

PROJECT:

HAZARDOUS MATERIALS SURVEY.

DATE:

SCALE: 1:100 OCTOBER 13, 2020 DESCRIPTION DESIGNATED SUBSTANCE SURVEY DRAWN: DRAWING NUMBER: AI J.T. M.M.

Tel: 905.856.5200 Fax: 905.695.0221 Toll Free: 1.888.348.8991 www.mcintoshperry.com

THE CONTRACTOR SHALL CHECK AND VERIFY ALL DIMENSIONS, REPORT ALL ERRORS AND OMISSIONS TO THE CONSULTANTS, PRIOR TO PROCEEDING WITH ANY WORKS.

Legend:

▲Asbestos Bulk Sample

☐Lead Paint Sample <LOD ■Lead Paint Sample >LOD

ACM Vinyl floor Tile (VFT)

ACM Texture Coat

NOTES: Drywall with ACM Joint Compound and ACM Plaster is present throughout.

UNIVERSITY OF OTTAWA

74 TEMPLETON

PROJECT:

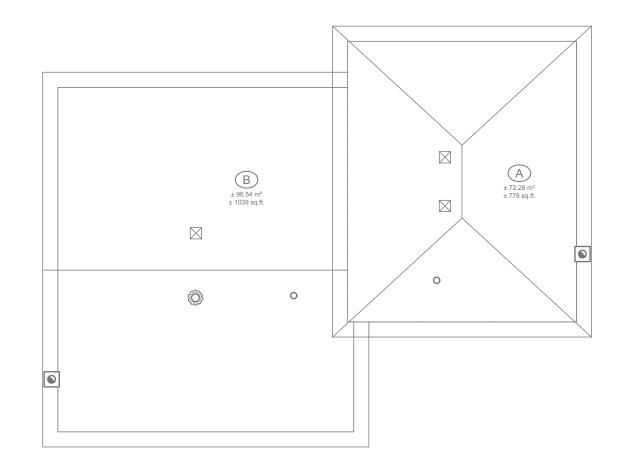
HAZARDOUS MATERIALS SURVEY.

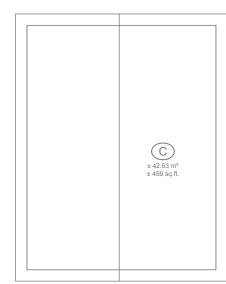
SCALE: DATE: 1:100 OCTOBER 13, 2020 DESIGNATED SUBSTANCE SURVEY DRAWN:

M.M.

J.T.

DESCRIPTION DRAWING A2





6240 HIGHWAY 7 SUITE 200 WOODBRIDGE ON L4H 4G3 Tel: 905.856.5200 Fax: 905.695.0221 Toll Free: 1.888.348.8991 www.mcintoshperry.com

THE CONTRACTOR SHALL CHECK AND VERIFY ALL DIMENSIONS, REPORT ALL ERRORS AND OMISSIONS TO THE CONSULTANTS, PRIOR TO PROCEEDING WITH ANY WORKS.

Legend:

▲Asbestos Bulk Sample

□Lead Paint Sample <LOD ■Lead Paint Sample >LOD

ACM Vinyl floor Tile (VFT)

ACM Texture Coat

NOTES: Drywall with ACM Joint Compound and ACM Plaster is present throughout.

CLIENT:	UNIVERSITY	OF	OTTAWA

HAZARDOUS MATERIALS SURVEY.

PROJECT: SCALE: 74 TEMPLETON DESIGNATED SUBSTANCE SURVEY DRAWN:

DATE: 1:100 OCTOBER 13, 2020 J.T. M.M.

DESCRIPTION DATE BY APPE DRAWING A3